General enquiries on this form should be made to: Defra, Science Directorate, Management Support and Finance Team, Telephone No. 020 7238 1612 E-mail: research.competitions@defra.gsi.gov.uk

# Annual/Interim Project Report for Period Jun-Aug08



### ACCESS TO INFORMATION

SID 4

The information collected on this form will be stored electronically and will be required mainly for research monitoring purposes. However, the contents may be used for the purpose of notifying other bodies or the general public of progress on the project. Defra may also disclose the information to any outside organisation acting as an agent authorised by Defra to process research reports on its behalf.

Defra may be required to release information, including personal data and commercial information, on request under the Environmental Information Regulations or the Freedom of Information Act 2000. However, Defra will not permit any unwarranted breach of confidentiality or act in contravention of its obligations under the Data Protection Act 1998. Defra or its appointed agents may use the name, address or other details on your form to contact you in connection with occasional customer research aimed at improving the processes through which Defra works with its contractors.

• This form is in Word format and boxes may be expanded or reduced, as appropriate.

# Project details

1. Defra Project code

RMP 1906

Sarah Honour

### 2. Project title

UK National Ammonia Monitoring Network

3. Defra Project Manager

4. Name and address of contractor Centre for EEcology & Hydrology (CEH) Edinburgh Research Station Bush Estate Penicuik Midlothian

Postcode EH26 0QB

5. Contractor's Project Manager

6. Project: start date .....

01/05/03

Sim Tang

31/12/08

### **Scientific objectives**

7. Please list the scientific objectives as set out in the contract. If necessary these can be expressed in an abbreviated form. Indicate where amendments have been agreed with the Defra Project Manager, giving the date of amendment.

#### Operate and maintain network of ammonia concentrations across the UK

The network will be continued on a monthly basis, maintaining the liaison with site operators and visiting sites for equipment servicing. The standard QA/QC procedures for the Ammonia Network developed by CEH would be followed. Analysis of air concentrations would be made at each site in a timely fashion to ensure early identification of problems.

#### Analysis of NH<sub>3</sub> and NH<sub>4</sub><sup>+</sup> concentration fields over the UK.

The UK  $NH_3$  and  $NH_4^+$  concentration fields will be analysed at a resolution of 10 km x 10 km, with the data from local and mesoscale variability studies used to assess site representativity and sub-grid variability.

Results will be compared with the FRAME model (link to contract "Modelling the Deposition and Concentration of Long Range Air Pollutants" EPG 1/3/202). Seasonal variability will be examined in relation to the main source sectors in different regions, compensation points and inter-annual variability in relation to weather patterns.

#### Application of the results to provide maps of UK NH<sub>3</sub> concentration and dry deposition.

The interpolated and modelled estimates incorporating measurement calibration will be applied at a 5 km resolution on an annual basis to investigate UK concentrations fields and dry deposition of  $NH_3$ . Analysis of the results will provide recommendations on the suitability of the approaches for different purposes.

In addition to the objectives noted in the tender, the deposition models will be applied to estimate dry deposition of aerosol  $NH_4^+$  in the UK. The analysis will provide an estimation of the effect of new data on total dry deposition budgets and  $NH_3$  and  $NH_4^+$  export from the UK. This will be considered in relation to ongoing work in other contracts ("Acid Deposition Processes" and "Modelling the Deposition and Concentration of Long Range Air Pollutants") on the overall budget of  $NH_3$  for UK.

### Reporting of monitoring results

The results will be reported by a) oral and written reports to the Department, b) oral reporting to site operators at site operators meetings (approximately 35-50 people anticipated to attend each meeting, with their travel and subsistence paid by the contract), c) graphs and tables on the website of the NAMN (<u>www.uk-pollutantdeposition.ceh.ac.uk</u>) and d) publishing of papers in peer review and other international literature.

# Summary of Progress

8. Please summarise, in layperson's terms, scientific progress since the last report/start of the project and how this relates to the objectives. Please provide information on actual results where possible rather than merely a description of activities.

UK National Ammonia Monitoring Network

Contributing Authors: Y.S. Tang, N. van Dijk, I. Simmons, M. Anderson, N. Weir & M.A. Sutton

### **Operation of UK NAMN**

- The UK National Ammonia Monitoring Network (NAMN) continues to operate smoothly through the transition into the new extension to the contract (1<sup>st</sup> May – 31<sup>st</sup> December 2008). The new end date of the NAMN contract of 31<sup>st</sup> December 2008 is now synchronised with the end date for the UK Nitric Acid Monitoring network contract.
- Data from the network are available on the website <u>http://www.uk-pollutantdeposition.ceh.ac.uk/networks</u>
- Current status of NAMN:

Total number of sites in the UK NAMN = 96 Sites operating with DELTA system (active denuder method) = 59 Sites operating with ALPHA samplers (passive method, NH3 only) = 50 Intercomparison sites with both DELTA & ALPHA operated in parallel = 13 (this allows calibration of NH3 measurements by ALPHA against the DELTA reference method) Of the DELTA sites: DELTA sites sampling only NH3 = 13 DELTA sites sampling both NH3 and aerosol NH4+ = 46

DELTA sites sampling both NH3 and aerosof NH4+ = 40 DELTA sites sampling NH3 / NH4+, which also samples gaseous HNO3, SO2, HCI & aerosol NO3-, SO42, Cl-, Na+, Ca2+, Mg2+) as part of the UK Nitric Acid Monitoring Network = 30 (The 30 site UK Nitric Acid Monitoring network is operated as a sub-contract to AEA Technology under the defra-funded UK Acid Deposition Monitoring Network contract).

- S15 Llynclys Common: DELTA sampling (from 1<sup>st</sup> September 1996 to present) and passive sampling (with diffusion tubes from 1<sup>st</sup> November 1996 to 1<sup>st</sup> May 2000, replaced by the high sensitivity ALPHA samplers from 3<sup>rd</sup> May 2000 onwards) are both implemented at this site. Llynclys Common is one of 13 NAMN intercomparison sites used to calibrate ALPHA samplers against the reference DELTA methodology. The monitoring equipment is located in a private garden at Llynclys Common. The owners, Mr David Pedlow and his wife (Mrs Jackie Pedlow) have acted as local site operators for the site since the start of the project. Since Spring of this year, the property has been up for sale, but suitable buyers have not been found, and monitoring work at the site has continued in the meantime. Mr and Mrs Pedlow have promised that they will make every effort to persuade the buyer / new owner to continue with the ammonia monitoring work, and will keep CEH informed.
- A new passive ammonia site was set up at the Llydaw ECN Site, close to the S29Dyffryn Mymbyr and S100 Plas Y Brenin site. Monitoring commenced 5<sup>th</sup> June 2008. Monitoring at this site was viewed as useful for examining local-scale variability in the area, as differences in NH<sub>3</sub> concentrations were observed between the long-established S29 Dyffryn Mymbyr site and the new S100 Plas Y Brenin site (established as part of the new expanded Nitric Acid Monitoring network).
- S38 Sheffield: DELTA system is located inside the walled gardens of Tapton Gardens, University of Sheffield. The site has been sold off by the University to developers and is scheduled for closure by end of December 2008. A new research site has been offered by the University for relocation of equipment. Details of the site have not yet been received, but once information has been obtained, then plans will be made to relocate the DELTA equipment before the end of this year, if possible. Long-term monitoring results at this site are shown in Figure 1.
- S38B Weston Park (Sheffield Museum met. enclosure, sk339873). NH<sub>3</sub> measurements with passive (ALPHA samplers) have been implemented at this site (~0.5 km southeast of Tapton Garden location) since May 2004. The samplers are located within the secure met. enclosure on the grounds of the museum. NH<sub>3</sub> measurements were started at this site to check for variability in NH<sub>3</sub> concentrations, since the Tapton garden site is a sheltered location. Monitoring results at this site since May 2004 are shown in Figure 2. Photo of site (met. enclosure) is shown in Figure 3.

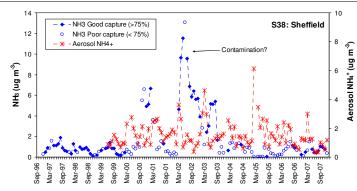


Figure 1. Monitored monthly  $NH_3$  and  $NH_4^+$  concentrations from DELTA measurements at S38 Sheffield (Tapton Gardens, University of Sheffield). Mean  $NH_3 = 1.6 \ \mu g \ NH_3 \ m^{-3}$ . Mean  $NH_4^+ = 1.5 \ \mu g \ NH_4^+ \ m^{-3}$ .

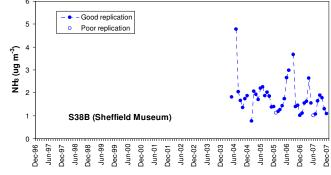


Figure 2. Monitored monthly  $NH_3$  concentrations from ALPHA measurements at S38B Weston Park (Sheffield Museum met. enclosure). Mean  $NH_3 = 1.7 \ \mu g \ NH_3 \ m^{-3}$ .



Figure 3. S38B Weston Park (Sheffield Museum sk339873). ALPHA equipment is located within the secure met. enclosure on the grounds of the Museum.

- There are three remote sites in the UK NAMN where mains electricity is not accessible: S21 Glensaugh (also UK HNO<sub>3</sub> network site), S22 Moorhouse (also UK HNO<sub>3</sub> network site) and S25 Sourhope (monitoring NH<sub>3</sub> and NH<sub>4</sub><sup>+</sup>). At these sites, specially built wind/solar powered DELTA systems were deployed which have been operating for over 10 years, and which are beginning to show signs of wear and tear. At S22 Moorhouse, a broken wind turbine was replaced in August 2008. At S25 Sourhope, faults have developed with the solar panels, wind turbines and batteries. Several visits have been made to the site to service / replace faulty parts over the past 2 years, but the plan in the long-term is to replace the entire system with a new one.
- Recognising the need to replace ageing systems, a new solar / wind solar powered DELTA system has been designed and built at CEH, to ensure smooth operation and continuity of measurements.
- The new wind/solar DELTA system (Figure 4, LHS) is currently being tested in the field at CEH. A new design of the DELTA system / enclosure has also been constructed (Figure 4, RHS) and being tested in the field.
- S25 Sourhope is top priority and it is planned that the first new wind/solar powered system will be installed at Sourhope during November 2008.

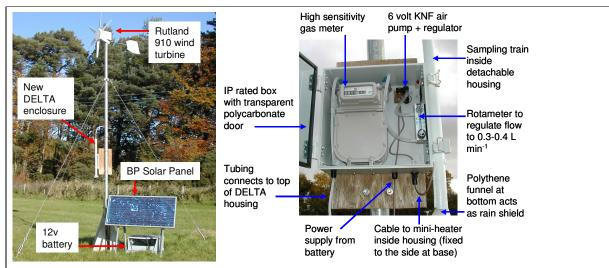


Figure 4. LHS: new wind/solar powered DELTA system. RHS: Front view, with door open, showing detail of components in the new enclosure of the DELTA system.

- The new design DELTA system consists of an IP65 rated enclosure to house the gas meter and a 6 volt KNF air pump (used in conjunction with a rotameter to regulate the air flow between 0.3 0.4 / min<sup>-1</sup>). The enclosure has a transparent UV-resistant polycarbonate door, so that gas meter readings can be taken without the need to open the enclosure. There is a separate housing for the DELTA sampling train, which is attached to the side of the enclosure by means of spring clips. The housing consists of a length of PVC tube (3 cm internal diameter) to house the sampling train in a vertical orientation. This is important to minimise any sedimentation of larger aerosol during sampling. At the base is a mini-heater that is fixed to the inside of the sampling train housing. This serves to maintain temperature within the housing a few degrees above ambient. At the top is a screw cap with a hole drilled in the centre. Gland nut fittings providing a water-tight fit connects LDPE tubing to the air pump in the enclosure. A 90mm LDPE funnel, with the stem trimmed to accommodate the inlet of the sampling train is fitted to the bottom. The funnels act as rain shield for the air sampling. The length of the PVC tube can be varied, giving flexibility to accommodate different configuration of sampling trains.
- Work in the local scale variability study in a Southern Scottish Landscape is progressing well. The first years monitoring results on NH<sub>3</sub> was reported in the 2007 annual NAMN report. Monitoring work is scheduled for completion at the end of December 2008.

### Other activities

- CEH continues to contribute to UNECE and EMEP TFMM working groups (Ulrike Dragosits, Mark Sutton).
- CEH continues to contribute to HSE/CAR/WG5 and CEN TC264 WG11 (Sim Tang). The CEN committee is concerned with ambient air monitoring; TC264 covers ambient, indoor and stack monitoring and WG 11 is specifically interested in diffusive sampling methods (Chairman = Dr T.L Hafkenscheid of RIVM, NL). Four standards have been written and published. These are respectively method performance specifications for diffusive sampling methods, and guidance documents on using diffusive sampling in ambient air and in indoor air.

prEN 13528 (Ambient air quality - Diffusive samplers for the determination of concentration of gases and vapours) parts 1-3.

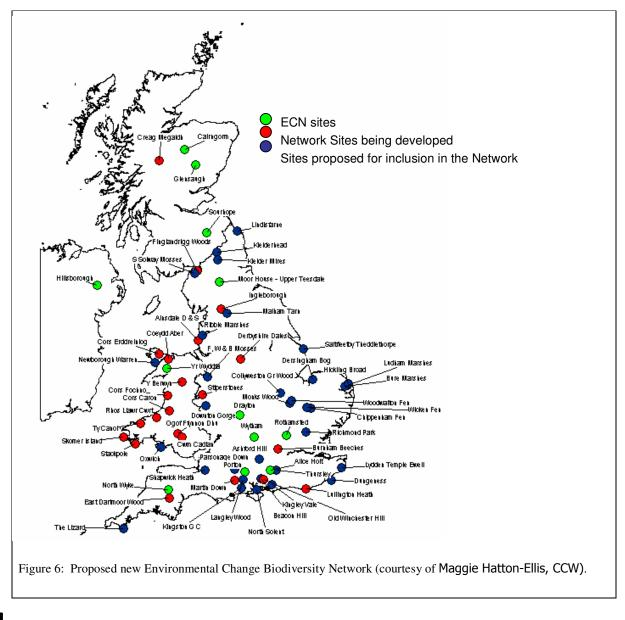
Part 4, prEN 14412 (Indoor air quality – Diffusive samplers for the determination of gases and vapours – Guide to selection use and maintenance) is printed as a CEN document.

- The next CEN TC264 WG11 meeting is scheduled for November 2008, to take place at the Joint Research Centre (JRC) Ispra, Italy.
- JRC has been asked by the Directorate General Environment (DG-ENV) of the European Commission to conduct a pre-normative study to support the development of a CEN standard method for NO<sub>2</sub> monitoring in ambient air using diffusive samplers. At the meeting of the CEN TC 264 WG11, held in Brussels in June 2007, it was decided to include the following diffusive samplers in the pre-normative study: the Radiello sampler, the Ogawa sampler, the Passam sampler and the Palmes tube. Two meetings of experts (to which CEH Sim Tang, was invited) are organised by JRC in order to review and discuss the draft method for monitoring NO<sub>2</sub> that will be prepared by the project coordinator. The first was held on 2-3 October 2008, and the 2<sup>nd</sup> meeting is schedules for 27-28<sup>th</sup> November, taking place after the CEN TC264 WG11 meeting on 26<sup>th</sup> November 2008

- Previous proposals for the standardization of diffusive sampling methods for ammonia put to DG Environment were rejected on the basis that "NH<sub>3</sub> is not regulated". Efforts will continue to be made within the CEN TC264 WG11 to convince European Commission of the need to prepare a similar standard for ammonia.
- NitroEurope IP: NEU Level 1 Inferential N Flux Network (coordinated by Sim Tang, CEH), using the DELTA methodology from the UK ammonia and nitric acid monitoring networks (NEU: <u>www.nitroeurope.eu</u>). Monitoring work is ongoing, and the first years' data is now available.
- A new network, the ECBN Environmental Change Biodiversity Network is currently being set up across the UK (Figure 5). There will be around 50 sites, comprising largely of National Nature Reserves, as well as the 12 existing Environmental Change Network (ECN) terrestrial sites (www.ecn.ac.uk) that form the core of the network. Targeted monitoring of air pollution and climate change are proposed to assess impacts on biodiversity. There are 13 new sites in Wales all based on NNR's: Coedydd Aber, Newborough, Warren, Cors Erddreiniog, Y Berwyn, Cors Fochno, Cors Caron, Rhos Llawr Cwrt, Tycanol, Stackpole, Skomer, Oxwich, Ogof Ffynnon Dhu and Cwm Cadlan. All the Welsh sites are active. Only 15 English sites are in operation plus one Scottish site.
- All the Welsh sites have automatic weather stations and they have staff that will be visiting the site
  once a month. Funding has been awarded for the Welsh sites by CCW until 2011. One of the
  protocols they (CCW) hope to cover is ammonia by passive sampling. CCW has approached CEH to
  ask, either a) if it would be possible to expand the UK NAMN to include new Targeted Monitoring
  Sites, since the existing 12 ECN sites are already part of the network, or b) if there is no scientific
  need / interest to add the new sites to the network, then would it be possible for CCW to contribute to
  the Network to include these sites in the UK NAMN?
- CCW wants to let a contract to get the ammonia monitoring work started soon. GRADKO offers very
  low-cost ammonia measurements with diffusion tubes, which is about a third of the cost of ammonia
  measurements with ALPHA samplers by CEH. However, the higher cost at ALPHA measurements
  reflects the stringent adherence to protocols that include ongoing calibration and validation of the
  ALPHA samplers against the reference DELTA methodology, plus advice on siting, deployment and
  interpretation of data that can be offered by CEH. The ECBN steering committee has apparently
  acknowledged that the diffusion tube is not as good as the ALPHA samplers, but ammonia
  measurements with GRADKO diffusion tube were proposed and accepted nonetheless on the basis of
  cost.
- The following cautions were communicated by CEH to CCW: "The diffusion tubes sample air very slowly, and over the course of a month, collects about 0.15 m3 of air only! Typically, the coated grids (which collects NH<sub>3</sub>) on the diffusion tubes are then extracted into 1.5 ml deionised water. This means that the limit of detection for the diffusion tubes is around 2 ug NH<sub>3</sub> m<sup>-3</sup> for monthly sampling (depending on quality of blanks. If blanks are poor /variable, then the detection limit will be even worse). For the ECBN sites (NNRs), the monthly mean concentrations will probably be less than 2 ug NH<sub>3</sub> m<sup>-3</sup> (especially over the winter months). Which means that CCW will be wasting money (even if gradko is offering very cheap prices) if the monthly  $NH_3$  concentrations are < 2 ug  $NH_3$  m<sup>-3</sup>. If you do go down the gradko route, please make sure that you ask gradko to provide an extra cap to go over the membrane - its a long story, but briefly, gradko supply prepared diffusion tubes to their customers with the membrane uncovered. When the membrane is not covered up, the diffusion tube is already sampling air from the time of preparation, before they even reach their intended sampling location, leading topotential contamination due to storage and transit (which has beendemonstrated, and which is partically important when you're monitoringat low concentration sites). When the membrane is covered up, samplingbegins only when the cap is removed, and sampling stops when themembrane is covered up again. "

References

- Tang Y.S., Cape J.N., Sutton M.A. (2001) Development and types of passive samplers for monitoring atmospheric NO<sub>2</sub> and NH<sub>3</sub> concentrations. In Proceedings of the International Symposium on Passive Sampling of Gaseous Pollutants in Ecological Research. TheScientificWorld, 1, 513-529.
- Tang, Y.S & Sutton M.A. (2003) A new passive sampler for long-term ambient monitoring of atmospheric ammonia. The Diffusive Monitor Newsletter: Dec 2003 issue 14 (<u>http://www.hsl.gov.uk/publications/diffuse-monitor.htm</u>).
- Following the above communications, CCW is presently reconsidering their options for ammonia monitoring. However, they have indicated that they will go ahead with the GRADKO diffusion tubes for an initial trial.



### Amendments to project

# Progress in relation to targets

10. (a) List the agreed milestones for the year/period under report as set out in the contract or any agreed contract variation.

|        | Milestone   |             | Milest  | Milestones met   |  |
|--------|---|-------------|---------|--|--|
| Number | Title   | Target date | In full | On time  |  |
| 1      | Annual report: Analysis of spatial and temporal patterns of NH <sub>3</sub> and NH <sub>4</sub> <sup>+</sup> over the UK, and reporting on other monitoring activities.   | 30/05/2008  | Yes     | No<br>Delivered<br>21/08/08  |  |
| 2      | Quarterly progress report: Continuation<br>of NH <sub>3</sub> and NH <sub>4</sub> <sup>+</sup> monitoring in network<br>between contracts, incorporating any<br>agreed revisions.   | 31/08/2008  | Yes     | No<br>Submitted<br>17/10/08.<br>Resubmitt<br>ed<br>24/10/08<br>on SID4<br>form |  |
| 3      | Quarterly progress report: Monitoring<br>data, contributions to NitroEurope<br>project, UNECE AEG and TFMM, and<br>CEN TC264/WG11 on passive<br>sampling with respect to NH <sub>3</sub> and initial<br>results from local variability study at<br>Auchencorth. | 30/11/2008  |         |  |  |
| 4      | Final report: Analysis of long-term<br>trends in spatial and temporal patterns<br>of $NH_3$ and $NH_4^+$ over the UK,<br>including results from local scale<br>variability study.   | 28/02/2009  |         |  |  |

It is the responsibility of the contractor to **check fully that all milestones have been met** and to provide a detailed explanation when they have not been achieved.

| (b) | Do the remaining milestones look realistic?                     | . YES 🔀 NO 🗌 |
|-----|---|--------------|
|     | If you have answered <b>NO</b> , please provide an explanation. |              |

# Publications and other outputs

11. (a) Please give details of any outputs, e.g. published papers/presentations, meetings attended during this reporting period.

Book chapter. Dragosits U, Dore A.J, Sheppard L.J, Vieno M, Tang Y.S, Theobald M.R. & Sutton M.A (2008) Chapter 11: Sources, Dispersion and Fate of Atmospheric Ammonia in "Nitrogen in the Environment: Sources, Problems, and Management" Second Edition of Nitrogen in the Environment (Elsevier). J.L. Hatfield and R.F. Follett (Eds.) Published 2008.

Jan Willem Erisman, Mark A. Sutton, James Galloway, Zbigniew Klimont and Wilfried Winiwarter (2008) How a century of ammonia synthesis changed the world. Nature Geoscience VOL 1. 636-639.

Hellsten, S., Dragosits, U., Place, C.J., Vieno, M., Dore, A.J., Misselbrook, T.H. Tang, Y.S. and Sutton, M.A. (2008): Modelling the spatial distribution of ammonia emissions in the UK, Environmental Pollution 154, 370-379.

| (b) | Have opportunities for exploiting Intellectual     |         |  |
|-----|--|---------|--|
|     | Property arising out of this work been identified? | YES 🔄 I |  |
|     | If <b>YES</b> , please give details.               |         |  |

Dissemination of DELTA and ALPHA sampling methodologies to improve Europe-wide monitoring of  $NH_3$  and  $NH_4^+$ ,  $HNO_3$  and related species.

- Implementation of the DELTA system in a European Level 1 Inferential Flux Network (56 sites) under the NitroEurope IP project, Monitoring work commenced in January 2006, to provide monthly speciated measurements of atmospheric NH3, HNO3, SO2, HCI and gaseous NH4+, NO3-, SO42-, CI-, plus Na+, Ca2+ and Mg2+ (same as UK Nitric acid monitoring network)
- 2) Implementation of the CEH ALPHA samplers in NitroEurope Landscape studies in France, Poland, Denmark, as well as at the Scottish Southern Landscape study site.

Supply of CEH ALPHA samplers as implemented in the UK NAMN to USA (EPA, University of Illinois), Canada (Environment Canada) and Denmark (National Environmental Research Institute) for ammonia monitoring work.

### Future work

12. Please comment briefly on any new scientific opportunities which may arise from the project.

### Estimate contribution of NH4<sup>+</sup>, NO3<sup>-</sup> and SO4<sup>2-</sup> to PM

The DELTA methodology provides accurate measurements of trace gas and aerosols (under both the UK NAMN and the integrated UK Nitric acid monitoring network), but does not provide information on aerosol mass concentrations (i.e. PM). A proposal was made under the Defra-funded "NH<sub>4</sub><sup>+</sup> in Agriculture" project to modify / improve the DELTA methodology to provide additional information on PM concentrations and thereby estimate the contribution of NH<sub>4</sub><sup>+</sup>, NO<sub>3</sub><sup>-</sup> and SO<sub>4</sub><sup>2-</sup> to PM.

Under the proposal, the existing DELTA technology will be modified to provide a measure of total aerosol mass, in addition to the speciated gas and aerosol concentrations. This involves the addition of a third (Teflon) filter, which will be weighed before and after exposure under controlled conditions. The modified sampling trains are currently being validated against the existing DELTA methodology at three sites of the UK Ammonia / Nitric Acid Monitoring Network, in environments of contrasting aerosol loading (large, medium, low). The sites are S36 London Cromwell Rd, S98 Harwell and S18 Auchencorth Moss, respectively.

Work started in June 2008, and will continue for six 1-month sampling periods. Based on the results, further modifications may need to be implemented that allow PM concentrations to be established without compromising the chemical data.

Once a validated measurement technology has been established, a local transect will be established across an agricultural area with considerable HNO<sub>3</sub> background concentration for a test period.

### Declaration

13. I declare that the information I have given is correct to the best of my knowledge and belief.

Name

Sim Tang

Date

24/10/08

Position held

Higher Scientific Officer