RESEARCH



Songbird nests on the ground as islands of diversity of ptyctimous mites (Acari: Oribatida) in the primeval Białowieża Forest (Poland)

Wojciech Niedbała¹ · Marta Maziarz² · Grzegorz Hebda³ · Tomasz Rutkowski¹ · Agnieszka Napierała⁴ · Przemysław Kurek⁵ · Michał Zacharyasiewicz⁴ · Richard K. Broughton⁶ · Jerzy Błoszyk^{1,4}

Received: 5 January 2023 / Accepted: 8 May 2023 / Published online: 13 July 2023 © The Author(s) 2023

Abstract

Due to specific microclimatic conditions and accumulation of organic matter, bird nests are microhabitats that are often inhabited by various invertebrates, including mites (Acari). We tested whether nests of the ground-nesting passerine *Phylloscopus sibilatrix* (Bechstein) (Passeriformes: Phylloscopidae) [wood warbler] were associated with an increased local diversity of ptyctimous mites (Acari: Oribatida) on the forest floor in the Białowieża National Park, East Poland. In 2019–2020, we analysed 150 warbler nests shortly after they had been vacated by the birds, and additionally we sampled mites in leaf litter at 1 and 6 m distances from 21 of the collected nests. We found on average more mite species in nests sampled in 2020 than in nests sampled in 2019. Although the species composition largely overlapped between bird nests and the litter, bird nests contained a greater average number of mite species than litter samples, including species found only – *Microtritia minima* (Berlese) and *Phthiracarus crenophilus* Willmann – or mostly – *Euphthiracarus cribrarius* (Berlese) and *Phthiracarus globosus* (C.L. Koch) – in bird nests. The results suggest that the presence of bird nests may increase the local diversity of the invertebrate species assemblage.

Keywords Biodiversity · Assemblage structure · Nest of birds · Ptyctimous mites · Unstable microhabitats

Introduction

Birds build their nests mainly to reproduce, but the nests can become microhabitats for other groups of animals, including a large diversity of invertebrates. Due to the diverse locations of bird nests (e.g., in tree tops, tree hollows, on the ground, or on the water), their varying structure (open, domed or enclosed) and their variable composition (Hansell and Overhill 2000; Deeming and Reynolds 2015), nests offer diverse microhabitats that provide a wide

Extended author information available on the last page of the article

spectrum of conditions for their inhabitants (Woodroffe 1953; Klekowski and Opaliński 1986; Napierała et al. 2021). Bird nests can act as islands of distinctive microclimate with a specific temperature and humidity (Webb et al. 1998; Sinclair and Chown 2006; Dawson et al. 2011; Maziarz et al. 2020), accumulated organic matter, and potential food resources, such as dead plant matter, bird remains, feathers, faeces and detritus (Krištofik et al. 1993; Tryjanowski et al. 2001; Pilskog et al. 2014). As such, bird nests can attract specialist invertebrate species that may colonize such places, and consequently promote a high local diversity of the bird-nest associated fauna.

The invertebrate fauna inhabiting bird nests is represented by numerous taxonomic groups, which coexist with the host birds or use nests after they had been abandoned by the hosts. The most common invertebrate groups include spiders (Svatoň 1985; Heneberg 2018; Machač 2021), ants (Haemig 2001; Maziarz et al. 2018, 2021), beetles (Norman 1906; Watt 1980; Cosandey et al. 2021; Pushkin et al. 2021), moths (Nasu et al. 2012; Boyes 2018; Boyes and Lewis 2019), flies (Gold and Dahlsten 1983; Sabrosky et al. 1989; Hori et al. 1990; Eeva et al. 2015) and fleas (Harper et al. 1992; Heeb et al. 1996; Kędra et al. 1996). Mites (Acari) are also commonly recorded in bird nests, represented by many orders and families that occur in large numbers. However, due to their microscopic size and difficulty of species identification the community of mite species inhabiting bird nests still remains poorly understood.

Mite assemblages in bird nests comprise different ecological groups, including obligatory bird parasites (Philips 2000; Błoszyk et al. 2016), obligatory nidicoles that are not parasites (Chmielewski 1982; Fain et al. 1990, 1993; Solarz et al. 1998, 1999, 2004; Ardeshir 2010) and nidicoles, which are only indirectly associated with the host (Fend'a and Pinowski 1997; Krumpál et al. 1997; Fend'a et al. 1998; Gwiazdowicz 2003; Fend'a and Schniererová 2004; Błoszyk et al. 2005, 2006; Napierała et al. 2020). Mite assemblages that have been extensively examined in bird nests include Mesostigmata, e.g., Uropodina (Acari: Parasitiformes), which can be regarded as facultative nidicoles inhabiting bird nests (Krištofik et al. 2001, 2005, 2007; Mašán 2001; Gwiazdowicz and Mizera 2002; Fend'a and Schniererová 2004; Gwiazdowicz et al. 2005, 2006; Błoszyk et al. 2005, 2006, 2009; Bajerlein et al. 2006; Napierała et al. 2021). Other groups of mites which were found in bird nests are Oribatida (Błoszyk and Olszanowski 1985; Fain et al. 1993; Tryjanowski et al. 2001; Ardeshir 2010; Ermilov 2013; Lebedeva and Poltavskaya 2013; Meleschuk and Skilsky 2017; Melekhina et al. 2019; Napierała et al. 2021; Liu et al. 2022; Mangová et al. 2022, Laska et al. 2023) and Prostigmata (Kaźmierski 1996; Bochkov 2004; Bochkov and OConnor 2010; Skoracki et al. 2012; Kaźmierski et al. 2018; Laska et al. 2023). However, most of the publications on Oribatida in bird nests focus on faunistic studies, without any analysis of the examined communities (Błoszyk and Olszanowski 1985; Fain et al. 1993; Tryjanowski et al. 2001; Lebedeva and Poltavskaya 2013; Meleschuk and Skilsky 2017; Melekhina et al. 2019; Liu et al. 2022). As such, it remains unclear whether the assemblage of mites inhabiting bird nests differ from the surrounding habitat, and whether some species occur in bird nests more often than elsewhere.

Ptyctimous mites (Acari: Oribatida) are one of the best studied groups of free-living mites (Niedbała and Liu 2023), but information on their biology and the habitat preferences of individual species is fragmentary. Ptyctimous mites are macrophytophages at all life stages and feed on plant debris. They play an important role in the processes of mechanical fragmentation and chemical modification of the organic debris in which they live (Niedbała

2008). The research conducted so far has focused mainly on taxonomic issues and the zoogeography of this group of mites described in monographs (Niedbała 2000, 2001, 2002, 2004, 2006, 2011) and the recently published world catalogue of these mites (Niedbała and Liu 2023). The exceptions are two studies describing assemblages of ptyctimous mites in Australia (Niedbała and Szywilewska-Szczykutowicz 2017; Niedbała et al. 2021), and one work focusing on the communities of ptyctimous mites inhabiting soil and dead wood in the Białowieża Forest (Niedbała et al. 2020). There are also two studies concerning mite assemblages in bird nests that include ptyctimous mites (Mangová et al. 2022; Laska et al. 2023), including one outlining the assemblages of oribatid mites in bird's nests in an urban environment, and another describing mite assemblages (including representatives of Mesostigmata, Trombidiformes and Sarcoptiformes) inhabiting nests of wood warblers (*Phylloscopus sibilatrix*) collected in the Wielkopolska National Park (W Poland). However, information on the assemblage of ptyctimous mites within bird nests situated on the

Our study is one of the first to document the ptyctimous mite assemblage from bird nests situated on the forest floor in pristine habitat, specifically the nests of wood warblers (see also Laska et al. 2023), collected from the best-preserved, old-growth stands of the Białowieża Forest. The wood warbler is an insectivorous songbird (body weight ca. 10 g) that winters in equatorial Africa and breeds in temperate European forests (Cramp 1992). The breeding numbers of wood warblers have declined across Europe, but the species remains of least concern (Maag et al. 2022; BirdLife International 2023). The breeding season of wood warblers begins in late April and ends in July-August when nestlings from replacement clutches (after initial loss) or second broods leave the nest. The typical clutch size in Białowieża National Park is 5–7 eggs, and the nestling stage lasts 12–13 days (Cramp 1992; Wesołowski and Maziarz 2009).

forest floor is still rare, and it remains unclear whether bird nests might represent islands of

increased diversity of the mite assemblage in forest ecosystems.

The nests of wood warblers are dome-shaped and always situated directly on the ground, usually nearby a tussock of vegetation or fallen dead wood (Wesołowski 1985; Cramp 1992; Maziarz et al. 2021) (Fig. 1). The nests are composed mainly of grass blades and tree leaves with an admixture of mosses (Napierała et al. 2021). Wood warblers build new nests at each breeding attempt, so these are specific yet ephemeral microhabitats on the forest floor, used for a short period of time.



Fig. 1 Nests of wood warblers, *Phylloscopus sibilatrix*, on the forest floor, with (A) eggs and (B) nestlings in the Białowieża Forest, Poland (photos by G. Hebda and M. Maziarz)

The aims of this study were to test whether: (1) ptyctimous mite assemblages within bird nests differ inter-annually, taking into account inter-breeding spatial changes of the nest location, and (2) accumulated plant material on the ground in the form of a songbird nest is a focal point for ptyctimous mite diversity. As bird nests can attract some species, like obligatory bird parasites and nidicoles (see above), we hypothesized that the presence of bird nests might increase the local diversity of ptyctimous mites in comparison to the surrounding soil and leaf litter in the forest ecosystem.

Materials and methods

Study area

The research study was conducted in 2019–2020, mainly within the study plots (46–200 ha each), which were distributed across the best-preserved part of the Białowieża Forest (eastern Poland), strictly protected within the Białowieża National Park (BNP; coordinates of Białowieża village: 52°42′N, 23°52′E). However, a few observations were conducted outside of the study plots and in managed deciduous stands, adjacent to the BNP. The observations were performed in accordance with the relevant guidelines and regulations of the BNP, and were permitted by the Ministry of the Environment in Poland (DOP-WPN.286.11.2018. MD).

The Białowieża Forest is an exemplar forest of the temperate climate zone in lowland Europe (Tomiałojć 1984; Faliński 1986; Jaroszewicz 2019). The strictly protected stands are a relic of the mixed-coniferous and deciduous primeval forests that once covered European lowlands before deforestation and transformation by humans. The pristine features of the old-growth stands in BNP include a multi-species and multi-storey structure consisting of trees of different ages (up to a few hundred years old), and many standing and fallen dead trees, as well as a high overall species diversity (Tomiałojć 1984; Tomiałojć and Wesołowski 2004).

The deciduous stands (*Tilio-Carpinetum*), which dominate in BNP, are mainly formed by hornbeams (*Carpinus betulus* L.), limes (*Tilia cordata* Miller), and oaks (*Quercus robur* L.), with an admixture of other tree species, including maples (*Acer platanoides* L.) and spruces (*Picea abies* (L.) H. Karst.) (Faliński 1986). The most dominant tree species in the mixed-coniferous (*Pino-Quercetum*) stands are spruces, pines (*Pinus sylvestris* L.) and oaks, with less abundant birches (*Betula* spp.), but there is also an increasing number of hornbeams and limes in recent decades (Wesołowski et al. 2015). The adjacent tree stands of the commercial forests have a more uniform structure than those in BNP, with fewer tree species of a younger age, and also less dead wood. The most common tree species are hornbeams and oaks, with less frequent birches, aspens (*Populus tremula* L.), and spruce trees. For further description of the study areas see Broughton et al. (2020) and Napierała et al. (2021).

Data collection

In 2019–2020, we analysed 150 wood warbler nests (69 nests in 2019 and 81 nests in 2020), which were collected between May and June within a few days of the nestlings leaving

the nest (fledged), or the breeding attempts having failed naturally but the nest structure remained intact. Overall, 87% of nests in both years were distributed at least 50 m apart (the range of nearest-neighbor distances was 6-899 m in either year), mostly within the study plots in BNP (115 of 150 nests). The study plots were surveyed intensively to locate all wood warbler nests from 2018 (Broughton et al. 2020). The nests were built by birds in different locations within the plots every year, and each nest was examined once, representing an independent sample.

We also tested whether the assemblage structure of ptyctimous mites was more diverse in the wood warbler nests compared to the surrounding habitat on the forest floor. Therefore, in 2020, we also collected samples of leaf litter and small woody debris covering the soil on the forest floor (hereafter 'litter'). The litter was collected from an area corresponding to the average size of a wood warbler nest (i.e., within a circe of ca. 15 cm diameter) and of a volume aproximate to bird nests. The litter was sampled on the same transect line with a random direction, at distances of 1 m (hereafter: Ref 1) and 6 m (hereafter: Ref 6) from each of the 21 wood warbler nests (n=63 samples in total, including bird nests). The 21 nests were randomly chosen out of the 150 nests analyzed (see above). The collected nests and the litter samples were placed into separate sealed and labelled plastic bags.

All samples were transported from the forest and then stored in a fridge (ca. 1–5 °C) for up to 6 days before the invertebrate extraction. Mite specimens were extracted with Tullgren funnels for 2–3 days, which was enough time to dry out the light and loose material of leaf litter and bird nests and extract the specimens from them. The extracted specimens were then preserved in 70–80% ethanol. The mite specimens were sorted out from the samples and then identified with an Olympus BX51 stereoscopic microscope, after they had been cleared in 80% lactic acid. Species identification was carried out by the first author (Wojciech Niedbała), and the material has been deposited in the Natural History Collections at the Faculty of Biology of the Adam Mickiewicz University in Poznań (https://amunatcoll. pl/).

Data analysis

As the ptyctimous mite assemblages within nests of the wood warblers might vary from year to year, the inter-annual differences in the species richness were tested with a one-way ANOVA. We treated the nests as independent samples, as they were presumably built by different females (considering the low return rate of wood warblers of 5% in Białowieża Forest; Wesołowski et al. 2009), and used by breeding birds only once. To compare the ptyc-timous mite assemblage between the nests and the corresponding litter samples, a one-way repeated-measures ANOVA was used. As we do not have complete data from litter from the first year of the research, both analyses were conducted separately, using R v.3.4.3 (R Core Team 2021). Where necessary, and prior to analyses, skewed data were transformed with logarithmic or exponential functions to obtain a normal or at least symmetrical distribution. Post-hoc analysis was done by a Tukey test using the 'glht' function with the 'multcomp' package (Hothorn et al. 2008). Very high skewness of zero-inflated data, and their high inter-annual variability, meant that the raw data of abundance were used only in ordination analyzes.

The occurrence of some ptyctimous mite species may be limited to some preferred habitat types, and occur only or mostly within them. Therefore, the presence of those species would indicate the specificity of a given microhabitat against the background of the environment. To check which ptyctimous mite species from the analyzed assemblages were a good indicator for the sample type (nest or reference samples), an indicator species analysis was performed (Dufrêne and Legendre 1997). According to this method, for each species the indicator value was calculated as the product of the relative frequency (the proportion of sites of type j with species i) and relative average abundance in clusters (the proportion of the number of individuals of species i that are in a j type of site) multiplied by 100. The calculations were done with R v.3.4.3 using the 'indval' function in the 'labdsv' package (Roberts 2012).

Depending on the defined environmental conditions, mites may form variably dispersed and overlapping clusters of species or samples. Our samples were divided into two datasets depending on year (inter-annual variation) or location, i.e., from a nest or a reference sample of litter (reflecting spatial variation with nests as potential biodiversity hot-spots). To assess correlations between assemblages/clusters presented as different datasets in time and on the spatial gradient, a canonical correspondence analysis (CCA) was performed with CANOCO v.5 software (Šmilauer and Lepš 2014). The aim of the ordination analysis is to arrange the samples in such a way that those with a similar species composition are located close to each other on the axes, and different samples are distant from each other.

Results

Assemblages of ptyctimous mites in wood warbler nests

Wood warbler nests contained from 1 to 10 species of ptyctimous mites, and in most cases (66%) it was 4–7 species per nest. The mean (±SD) number of species from nests differed between years with 4.4±2.1 species recorded in 2019 (a total 17 species of 2,464 specimens; n=69 nests) and 6.7±1.8 in 2020 (a total 20 species of 4,642 specimens; n=81 nests; one-way ANOVA: $F_{1,148} = 52.3$, P < 0.001). All species recorded in 2019–2020 in the wood warbler nests (n=150) are listed in Table S1. Moreover, CCA analysis confirmed interannual differences in the ptyctimous mite assemblages (Fig. 2). The qualitative differences in inter-annual assemblages of ptyctimous mites were visible by well separated assemblage samples for each year (Fig. 2B).

Ptyctimous mite assemblages in wood warbler nests compared to adjacent soil and litter

In 2020, a total of 20 species of ptyctimous mites (1,448 specimens) were recorded in 21 warbler nests, including *Phthiracarus crenophilus* Willmann, a new species for the Białowieża Forest (Table 1). Meanwhile, the Ref 1 and Ref 6 litter samples that were collected at a respective 1 and 6 m from the nests contained 18 ptyctimous mite species in total (1,533 specimens) (Table 1). According to the indicator species analysis, *Euphthiracarus*

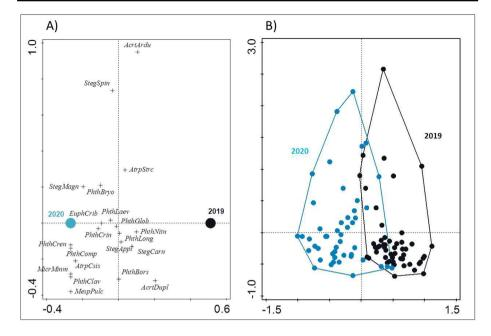


Fig. 2 Canonical correspondence analysis (CCA) scatterplot comparing the assemblages of ptyctimous mites recorded in wood warbler nests collected in 2019 (n=69) and 2020 (n=81) in Białowieża Forest, showing ordination of (A) species based on the nests they were found in, and (B) nests based on their species composition. First and second axes explained 16.71% of variation in ptyctimous mite assemblages. On the left panel, the dots marked 2019 and 2020 are centroids

cribrarius (Berlese) and *Phthiracarus globosus* (C.L. Koch) were much more likely to be associated with warbler nests than with nearby litter (Table 1). In contrast, none of the mite species were significantly associated only with the litter samples.

The mean (\pm SD) number of species was significantly higher in wood warbler nests (6.8 \pm 1.7) than in the litter samples at distance of 1 m (Ref 1: 4.7 \pm 1.7; t = -3.98, *P*=0.0006) and 6 m (Ref 6: 4.7 \pm 1.6; t = -4.07, *P*=0.0004) from the nest. There was no significant difference in the number of species between litter samples Ref 1 and Ref 6 (t = -0.09, *P*>0.05; Fig. 3).

In contrast to the indicator analysis in Table 1, the CCA analysis showed broader qualitative differences between warbler nests and litter samples of Ref 1 and Ref 6 (Fig. 4). The communities of ptyctimous mites in warbler nests were characterized by two species – *Microtritia minima* (Berlese) and *P. crenophilus*, which occurred only in the nests, and a further few species that occurred more often in the nests than in the litter, such as *E. cribrarius*, *P. globosus* and *Phthiracarus laevigatus* (C.L. Koch) (Fig. 4A). Other species, which are scattered in the middle of the axes in Fig. 4A, formed the core of the mite assemblage and were common both in the nests and litter samples. Nevertheless, species composition appeared to be more consistent within the bird nests than in the litter samples, as ptyctimous mites formed a more consolidated group in nests, but were more widely scattered in litter samples (Fig. 4B).

Species	Freq	Indicator values	S		Ρ
		$\frac{\text{Nest}}{(n=21)}$	Ref 1 (n=21)	Ref 6 (n=21)	
Euphthiracarus cribrarius (Berlese)	32	64.7	3.7	3.5	0.001
Phthiracarus globosus (C.L. Koch)**	22	37.9	1.6	6.4	0.00
Steganacarus (T.) carinatus (C.L. Koch)	44	37.1	18.5	13.1	n.s.
Phthiracarus nitens (Nicolet)	28	30.2	18.5	2.2	n.s.
Phthiracarus longulus (C.L. Koch)	41	25.5	24.6	15.7	n.s.
Phthiracarus crinitus (C.L. Koch)**	17	23.8	7.7	1.5	n.s.
Phthiracarus bryobius Jacot**	13	22.1	7.5	0.1	n.s.
Steganacarus (S.) applicatus (Sellnick)	43	19.2	28.6	20.1	n.s.
Phthiracarus laevigatus (C.L. Koch)*, **	10	18.4	0.2	3.5	n.s.
Phthiracarus compressus Jacot**	16	16.5	6.1	4.4	n.s.
Microtritia minima (Berlese)*	2	9.5	0.0	0.0	n.s.
Phthiracarus boresetosus Jacot**	6	8.6	2.4	4.3	n.s.
Atropacarus (A.) striculus (C.L. Koch)	17	8.1	3.0	17.1	n.s.
Steganacarus (S.) magnus (Nicolet)*,**	11	5.4	4.4	7.0	n.s.
Phthiracarus crenophilus Willmann*, ***	1	4.8	0.0	0.0	n.s.
Acrotritia duplicata (Grandjean)	L	4.5	7.1	0.9	n.s.
Atropacarus (A.) csiszarae (Balogh et Mahunka)**	11	2.4	8.1	5.3	n.s.
Acrotritia ardua (C.L. Koch)**	3	2.3	1.7	0.8	n.s.
Steganacarus (S.) spinosus (Sellnick)*,**	4	1.5	0.8	3.2	n.s.
Phthiracarus clavatus Parry**	~	0.3	7.0	8.3	n.s.

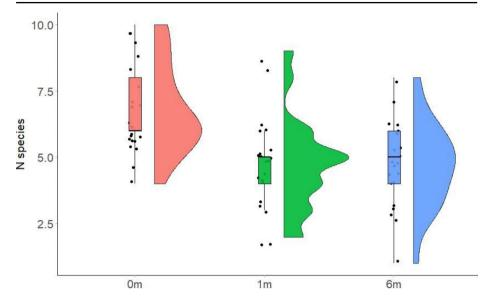


Fig. 3 Plots showing that wood warbler nests (n=21) have a higher number of ptyctimous mite species than litter at distances of 1 m (Ref 1, n=21) and 6 m (Ref 6, n=21) from nests. Plots show the individual observations (points), the lower and upper limits of boxplots that correspond to the first and third quartiles, and their probability distribution

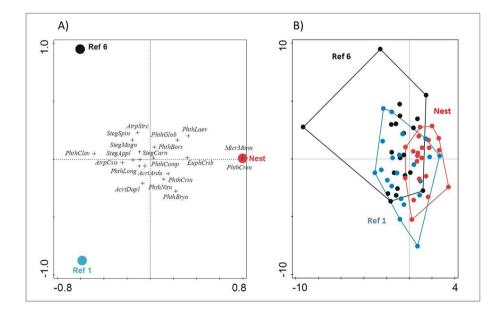


Fig. 4 Canonical correspondence analysis (CCA) scatterplot showing the relationships between the assemblage of ptyctimous mites found in 21 nests of the wood warbler (Nest) and respective litter samples collected at 1 m (Ref 1) and 6 m (Ref 6) distances from nests (n=21 each) in Białowieża Forest. Ordination of (**A**) species based on the samples they were found in, and (**B**) samples based on their species composition. First and second axes explained 3.62% of the variation in ptyctimous mite communities. On the left panel the dots are centroids

Discussion

We found that the species diversity of ptyctimous mites was higher in wood warbler nests on the forest floor than in reference samples of leaf litter at different distances from the nests. These results support the hypothesis that the presence of bird nests is associated with an increased local diversity of ptyctimous mites. The statistical difference between mite assemblages in bird nests and in litter was due to a few species found only (*M. minima* and *P. crenophilus*) or mostly (*E. cribrarius* and *P. globosus*) in the warbler nests, as all of the other species recorded in litter also occurred within bird nests (Table 1). However, there were no significant differences in species composition between litter samples collected at 1 and 6 m distances from the nests (Fig. 4B), indicating that the effect of nests on the ptyctimous mite assemblage was very limited in spatial scale, to <1 m.

The large overlap in the composition of ptyctimous mite species between wood warbler nests and litter is likely related to the nest location on the ground, which would promote nest colonisation by eurytopic soil mites, including ptyctimous mites. Soil saprophagous mites could also be transported on the nest material by the birds, such as when collecting moss, grass blades or tree leaves collected from the forest floor when building their nests. Thus, the accumulation of organic matter in the form of wood warbler nests might promote higher biodiversity of ptyctimous mites than in leaf litter nearby. Yet, because little is known about the habitat preferences of ptyctimous mites, distinguishing the typical specialised nidicoles among the species recorded in wood warbler nests is currently challenging. However, the fact that some species (*M. minima*, *P. crenophilus*, *E. cribrarius*, *P. globosus*) were largely or wholly restricted to nests, rather than the surrounding leaf litter, may indicate some degree of specialisation to nest habitats.

Bird nests have been shown to provide nest-dwelling invertebrates of various taxa with a food source, such as for mites which feed on keratin from bird skin or feathers (Chmielewski 1982; Fain et al. 1990; Solarz et al. 1998, 1999, 2004), or a suitable microclimate (Krištofik et al. 1993; Tryjanowski et al. 2001; Pilskog et al. 2014). The active nests of wood warblers, warmed by the owners' body heat, provides an advantageous microclimate for the development of *Myrmica* and *Lasius* ant larvae or pupae, attracting ants to relocate their offspring into bird nests (Maziarz et al. 2020, 2021). However, due to limited knowledge of the biology of ptyctimous mites, it is not clear what specific conditions typical of bird nests could contribute to increasing the local diversity of mite species, as previously highlighted for other invertebrates (Watt 1980; Svatoň 1985; Haemig 2001; Maziarz et al. 2018, 2021; Boyes and Lewis 2019; Cosandey et al. 2021).

The species richness of ptyctimous mites differed between years, being generally higher in 2020 than in 2019, including four species undetected in the latter. A similar situation of annual variation has been observed in Uropodina mite assemblages in the Białowieża Forest (J. Błoszyk, in prep.). The reasons for the inter-annual differences may be due to varying locations of wood warbler nests between years. The recording of new species in a subsequent year could suggest that the list of ptyctimous mite species is incomplete. Alternatively, the analysed nest and litter material did not contain any mite species that were previously found in dead wood in other areas of the Białowieża Forest e.g., *Protoribotria oligotricha* (Märkel) and *Phthiracarus opacus* (Niedbała) (Niedbała et al. 2020). Thus, long-term research that considers various micro-environments, including bird nests, would be valuable in revealing a more comprehensive picture of the species diversity for the region, particularly for the well-preserved, near-primeval stands of the Białowieża Forest.

The generally high species diversity of mite assemblages observed in the nests of wood warblers, and also in the nearby litter, could be related to the high degree of naturalness of the strictly protected forest in the BNP, where the research was mainly conducted (Jaroszewicz et al. 2019). The presence of a variety of microhabitats and large amounts of dead wood, which is rare in heavily managed woods (Bobiec 2002), could enable many species from different taxonomic groups to find suitable habitats in a small area, resulting in a high local (alpha) diversity (Gwiazdowicz 1998, 1999; Gwiazdowicz et al. 2020; Niedbała et al. 2020). However, the geographical location of the Białowieża Forest could also facilitate a higher regional (gamma) diversity of animal communities, including mites (Błoszyk et al. 2003; Tomiałojć and Wesołowski 2004; Błoszyk and Napierała 2021).

In conclusion, our study assesses the ptyctimous mite assemblage inhabiting bird nests in an undisturbed forest ecosystem. It is one of the first studies documenting the assemblage of ptyctimous mites in bird nests that are situated on the forest floor, following the work by Napierała et al. (2021) and Laska et al. (2023), and the first one that includes comparison with litter in vicinity of the nests. In total, the 20 species of ptyctimous mites in wood warbler nests constituted ca. 50% of all of the ptyctimous mite fauna occurring in Poland (Niedbała 2008). Notably, almost three-quarters of the ptyctimous mite species found in warbler nests were relatively rare species in Poland (Table 1) and one (*P. crenophilus*) was a new species for the Białowieża Forest (compare with Niedbała et al. 2020).

In the examined nests we found a higher number of species of ptyctimous mites, which suggests an important role of bird nests for increasing local diversity of ptyctimous mites. Our research broadens the knowledge of the role of ground-nesting birds and their nests in forest ecosystems as hotspots of local biodiversity, which may have wider relevance for the presence of bird nests in other forests and habitats. In this context, the Białowieża Forest is a key point of reference for subsequent studies in Europe, especially in the light of threats to this ecosystem and the rapidly progressing and widespread changes in natural environments.

Supplementary Information The online version contains supplementary material available at https://doi.org/10.1007/s10493-023-00800-8.

Acknowledgements We are very grateful to the administration of the Białowieża National Park for access to the forest.

Author contributions WN: conceptualization, formal analysis, investigation, writing—original draft MM: conceptualization, funding acquisition, investigation, methodology, project administration, supervision, writing—original draft GH: conceptualization, investigation, methodology, writing—original draft TR: investigation, writing—original draft AN: project administration, resources, supervision, validation, writing—original draft AN: conceptualization, formal analysis, methodology, writing—original draft MZ: data curation, resources, writing—review and editing PK: conceptualization, funding acquisition, writing—original draft JB: conceptualization, data curation, formal analysis, investigation, methodology, resources, validation, writing—original draft JB: conceptualization, data curation, formal analysis, investigation, methodology, resources, validation, writing—original draft. All authors reviewed the manuscript.

Funding The study was funded by the National Science Centre, Poland (grant of Marta Maziarz, 2017/26/D/ NZ8/01063).

Data availability The data presented in this study stored in a computer database called AMUNATCOLL and openly available at: https://amunatcoll.pl/.

Declarations

Competing interests The authors declare no competing interests.

Open Access This article is licensed under a Creative Commons Attribution 4.0 International License, which permits use, sharing, adaptation, distribution and reproduction in any medium or format, as long as you give appropriate credit to the original author(s) and the source, provide a link to the Creative Commons licence, and indicate if changes were made. The images or other third party material in this article are included in the article's Creative Commons licence, unless indicated otherwise in a credit line to the material. If material is not included in the article's Creative Commons licence and your intended use is not permitted by statutory regulation or exceeds the permitted use, you will need to obtain permission directly from the copyright holder. To view a copy of this licence, visit http://creativecommons.org/licenses/by/4.0/.

References

Ardeshir F (2010) A preliminary study on mite fauna of bird nests in Iran. Podoces 5:112-115

- Bajerlein D, Błoszyk J, Gwiazdowicz DJ, Ptaszyk J, Halliday B (2006) Community structure and dispersal of mites (Acari, Mesostigmata) in nests of the white stork (*Ciconia ciconia*). Biologia 61:525–530. https:// doi.org/10.2478/s11756-006-0086-9
- BirdLife International (2023) Species factsheet: Phylloscopus sibilatrix. Downloaded from http://www.birdlife.orgon15/04/2023
- Błoszyk J, Napierała A (2021) Zróżnicowane granice zasięgów roztoczy z podrzędu Uropodina (Acari: Mesostigmata) w Polsce. Ogólnopolska Konferencja Zoologiczna "Zoologia dziś: trendy, wyzwania, kierunki na przyszłość". Rzeszów, 7–8 IX 2021 r. Abstracts, p. 38
- Błoszyk J, Olszanowski Z (1985) Materials to the knowledge of the mites of bird nests I. Uropodina and Nothroidea (Acari: Mesotigmata and Oribatida). Przegl Zool 24(1):69–74
- Błoszyk J, Olszanowski Z (1999) Materiały do znajomości akarofauny Puszczy Białowieskiej. II. Uropodina (Acari: Mesostigmata). Parki Nar Rez Przyr 181(Suppl):41–52
- Błoszyk J, Bajaczyk R, Markowicz M, Gulvik M (2003) Geographical and ecological variability of mites of the suborder Uropodina (Acari: Mesostigmata) in Europe. Biol Lett 40:15–35
- Błoszyk J, Gwiazdowicz DJ, Bajerlein D, Halliday B (2005) Nests of the white stork Ciconia ciconia (L.) as a habitat for mesostigmatic mites (Acari, Mesostigmata). Acta Parasitol 50(2):171–175
- Błoszyk J, Bajerlein D, Gwiazdowicz DJ, Halliday RB, Dylewska M (2006) Uropodine mite communities (Acari: Mesostigmata) in birds' nests in Poland. Belg J Zool 136(2):145–153
- Błoszyk J, Gwiazdowicz DJ, Halliday RB, Dolata PT, Gołdyn B (2009) Nest of the black stork Ciconia nigra as a habitat for mesostigmatid mites (Acari: Mesostigmata). Biologia 64(5):962–968. https://doi. org/10.2478/s11756-009-0146-z
- Błoszyk J, Gwiazdowicz DJ, Kupczyk M, Książkiewicz-Parulska Z (2016) Parasitic mesostigmatid mites (Acari)—common inhabitants of the nest boxes of starlings (*Sturnus vulgaris*) in a polish urban habitat. Biologia 71:1034–1037
- Bobiec A (2002) Living stands and dead wood in the Białowieża forest: suggestions for restoration management. For Ecol Manag 165:125–140
- Bochkov AV (2004) Mites of the family Cheyletidae (Acari: Prostigmata): phylogeny, distribution, evolution and analysis of host-parasite relationships. Parazitologiya 38:122–138 (in Russian with English summary)
- Bochkov AV, OConnor BM (2010) Nidocheyletus kennedyae n. gen, n. sp. (Prostigmata: Cheyletidae) from nests of passerine birds in Michigan, USA. Int J Acarol 36(1):59–71. https://doi. org/10.1080/01647950903512815
- Boyes DH (2018) Natural history of Lepidoptera associated with bird nests in mid-Wales. Entomol Rec J Var 130(5):249–259
- Boyes DH, Lewis OT (2019) Ecology of Lepidoptera associated with bird nests in mid-Wales. UK Ecol Entomol 44:1–10. https://doi.org/10.1111/een.12669
- Broughton RK, Bubnicki JW, Maziarz M (2020) Multi-scale settlement patterns of a migratory songbird in a european primaeval forest. Behav Ecol Sociobiol 74:128. https://doi.org/10.1007/s00265-020-02906-0
- Chmielewski W (1982) Mites (Acarina) inhabiting sparrow (*Passer domesticus* L.) nests. Wiad Parazytol 28:105–107 (In Polish)

- Cosandey V, Séchaud R, Béziers P, Chittaro Y, Sanchez A, Roulin A (2021) Nidicolous beetle species richness is driven by Barn Owl's nests occupancy and landscape structure. J Ornithol 162:857–864. https:// doi.org/10.1007/s10336-021-01875-z
- Cramp S (1992) In: Brooks D (ed) Handbook of the birds of Europe, the Middle East and North Africa. The birds of the western Palearctic, vol. VI. Warblers, vol Vol 906. Oxford University Press, Oxford
- Dawson RD, O'Brien EL, Mlynowski TJ (2011) The price of insulation: costs and benefits of feather delivery to nests for male tree swallows *Tachycineta bicolor*. J Avian Biol 42:93–102
- Deeming DC, Reynolds SJ (2015) Nests, eggs, and incubation. New ideas about avian reproduction. Oxford University Press, Oxford
- Dufrêne M, Legendre P (1997) Species assemblages and indicator species: the need for a flexible asymmetrical approach. Ecol Monogr 67:345–366. https://doi.org/10.1890/0012-9615(1997)067[0345:SAA IST]2.0.CO;2
- Eeva T, Andersson T, Berglund AMM, Brommer JE, Hyvönen R, Klemola T, Laaksonen T, Loukola O, Morosinotto C, Rainio K, Sirkiä PM, Vesterinen EJ (2015) Species and abundance of ectoparasitic flies (Diptera) in pied flycatcher nests in Fennoscandia. Parasit Vectors 8:648. https://doi.org/10.1186/ s13071-015-1267-6
- Ermilov SG, Anichkin AE, Pal'ko IV (2013) Oribatid Mites (Acari) from nests of some birds in South Vietnam. Entomol Rev 93:799–804. https://doi.org/10.1134/S0013873813060122
- Fain A, Guerin B, Hart BJ (1990) Mites and allergic disease. Allerbio, Varennes en Argonne
- Fain A, Vangeluwe D, Defreef M, Wauthy G (1993) Observations on mites inhabiting nests of Bubo bubo (L.) (Strigiformes, Strigidae) in Belgium. Belg J Zool 123(1):3–26
- Faliński JB (1986) Vegetation dynamics in temperate forests (ecological studies in Białowieża Forest). W. Junk Publishers, Dordrecht
- Fend'a P, Pinowski J (1997) The mites (Acarina: Mesostigmata) in the nests of sparrows (Passer domesticus and Passer montanus) in suburban villages of Warsaw (Poland). Int Stud Sparrows 24:37–47
- Fend'a P, Schniererová E (2004) Mites (Acarina: Mesostigmata) in the nests of Acrocephalus spp. and inneighbouring reeds. Biologia 59(Suppl 15):41–47
- Fend'a P, Krumpál M, Cyprich D (1998) The soil fauna in the birds' nests in Slovakia. In: Pižl V, Tajovský K (eds) Soil zoological problems in Central Europe. Institute of Soil Biology Academy of Sciences of the Czech Republic, České Budějovice 23–30
- Gold CS, Dahlsten DL (1983) Effects of parasitic flies (Protocalliphora spp.) on nestling mountain and chestnut-backed chickadees. Wilson Bull 95:560–572
- Gwiazdowicz DJ (1998) Roztocze (Acari, Gamasida) Białowieskiego Parku Narodowego. Dissertation, Akademia Rolnicza, Poznań
- Gwiazdowicz DJ (1999) Badania i stan poznania roztoczy z podrzędu Uropodina (Acari: Gamasida) Puszczy Białowieskiej. Parki Nar Rez Przyr 18:37–41
- Gwiazdowicz DJ (2003) Mites (Acari: Mesostigmata) occurring in the nests of birds of prey (Falconiformes) and owls (Strigiformes). Acarina – Russ J Acarol 11(2):235–239
- Gwiazdowicz DJ, Mizera M (2002) Preliminary research on mites (Acari, Gamasida) occurring in the pellets of birds of prey and owls. Scientific Papers of Agricultural University of Poznań, Animal Science 4:117–125
- Gwiazdowicz DJ, Madej G, Błaszak C (1999) Stan poznania roztoczy (Acari: Gamasida) Puszczy Białowieskiej. Parki Nar Rez Przyr 18(1):53–60
- Gwiazdowicz DJ, Błoszyk J, Mizera T, Tryjanowski P (2005) Mesostigmatic mites (Acari: Mesostigmata) in white-tailed sea eagle nests (*Haliaeetus albicilla*). J Raptor Res 39(1):60–65
- Gwiazdowicz DJ, Błoszyk J, Bajerlein D, Halliday RB, Mizera T (2006) Mites (Acari: Mesostigmata) inhabiting nests of the while-tailed sea eagle *Haliaeetus albicilla* (L.) in Poland. Entomol Fenn 8:366–372
- Haemig PD (2001) Symbiotic nesting of birds with formidable animals: a review with applications to biodiversity conservation. Biodivers Conserv 10:527–540
- Hansell M, Overhill R (2000) Bird Nests and Construction Behaviour. Cambridge University Press, Cambridge. https://doi.org/10.1017/CBO9781139106788
- Harper GH, Marchant A, Boddington DG (1992) The ecology of the hen flea Ceratophyllus gallinae and the moorhen flea Dasypsyllus gallinulae in nestboxes. J Anim Ecol 61:317–327
- Heeb P, Werner I, Richner H, Kölliker M (1996) Horizontal transmission and reproductive rates of hen fleas in great tit nests. J Anim Ecol 65:474–484
- Heneberg P, Řezáč M, Nováková M (2018) Spider assemblages in bird burrows. Biologia 73:267–272. https://doi.org/10.2478/s11756-018-0036-3
- Hori K, Iwasa M, Ogawa R (1990) Biology of two species of the *Protocalliphora* (Diptera: Calliphoridae) in Tokachi, Hokkaido, Japan: feeding behaviour of larvae, larval and pupal durations, voltinism and host specificity. Appl Entomol Zool 25:475–482

- Hothorn T, Bretz F, Westfall P (2008) Simultaneous inference in general parametric models. Biom J 50(3):346–363. https://doi.org/10.1002/bimj.200810425
- Jaroszewicz B, Cholewińska O, Gutowski JM, Samojlik T, Zimny M, Latałowa M (2019) Białowieża Forest—A Relic of the high naturalness of european forests. Forests 10(10):849. https://doi.org/10.3390/ f10100849
- Kaźmierski A (1996) A revision of the subfamilies Pretydeinae and Tydeinae (Acari: Actinedida: Tydeidae). Part III. Seven new genera and some new species of the Tydeinae, with a generic key. Mitt Hamb Zool Mus Inst 93:199–227
- Kaźmierski A, Marciniak M, Sikora B (2018) Tydeinae mites (Acariformes: Prostigmata: Tydeidae) from bird nests with description of three new species. Syst Appl Acarology 23(5):803–823. https://doi. org/10.11158/saa.23.5.3
- Kędra AH, Kruszewicz AG, Mazgajski TD, Modlińska E (1996) The effect of the presence of fleas in nestboxes on fledglings of pied flycatchers and great tits. Acta Parasitol 41:211–213
- Klekowski RZ, Opaliński KW (1986) Matter and energy flow in Spitsbergen ornithogenic tundra. Polar Res 4(2):187–197. https://doi.org/10.3402/polar.v4i2.6931
- Krištofík J, Mašán P, Šustek Z, Gajdoš P (1993) Arthropods in the nests of penduline tit (*Remiz pendulinus*). Biologia 48:493–505
- Krištofík J, Mašán P, Šustek Z (2001) Mites (Acari), beetles (Coleoptera) and fleas (Siphonaptera) in the nests of great reed warbler (*Acrocephalus arundinaceus*) and reed warbler (*A. scirpaceus*). Biologia 56:525–536
- Krištofík J, Mašán P, Šustek Z (2005) Arthropods in the nests of marsh warblers (Acrocephalus palustris). Biologia 60:171–177
- Krištofík J, Mašán P, Šustek Z (2007) Arthropods (Pseudoscorpionidea, Acarina, Coleoptera, Siphonaptera) in nests of the bearded tit (*Panurus biarmicus*). Biologia 62:749–755. https://doi.org/10.2478/ s11756-007-0142-0
- Krumpál M, Cyprich D, Fenďa P (1997) Prebežny prehl'fad fauny roztocov (Acarina) a blch (Sipho-naptera) hniezd nektorych druhov vtakov (Aves) a cicavcov (mammalia) v Malej Fatre. Proc. 'Vys-kum a ochrana Krivanskej Fatry'. Sprava narodnych parkov Slovenskej republiky 52–61
- Laska A, Puchalska E, Mikołajczyk M, Gwiazdowicz DJ, Kaźmierski A, Niedbała W, Błoszyk J, Olszanowski Z, Szymkowiak J, Hałas N, Kuczyński L, Skoracka A (2023) Mites inhabiting nests of Wood Warbler, *Phylloscopus sibilatrix* (Aves: Passeriformes), in the Wielkopolska National Park in western Poland. Exp Appl Acarol. https://doi.org/10.1007/s10493-023-00792-5
- Lebedeva NV, Poltavskaya MP (2013) Oribatid mites (Acari, Oribatida) of plain area of the southern european Russia. Zootaxa 3709:101–133. https://doi.org/10.11646/zootaxa.3709.2.1
- Liu D, Zhang S, Zou Y, Zou Z (2022) First investigation on oribatid fauna (Acari, Oribatida) of bird nests in China, with description of a new species of the genus *Plonaphacarus* (Steganacaridae). Syst Appl Acarology 27(9):1723–1733. https://doi.org/10.11158/saa.27.9.3
- Maag N, Burgess MD, Maziarz M, Lüpold S, Mallord JW, Broughton RK, Cristinacce A, Arlettaz R, Carlotti S, Castello J, Davis T, Gerber M, Grendelmeier A, Orsman CJ, Riess M, Stelbrink P, Wesołowski T, Züst Z, Pasinelli G (2022) Reproductive success of the Wood Warbler *Phylloscopus sibilatrix* varies across Europe. J Avian Biol 2022:e03033 https://doi.org/10.1111/jav.03033
- Machač O, Tuf IH (2021) Ornithologists' help to spiders: factors influencing spiders overwintering in bird nesting boxes. Insects 12(5):465. https://doi.org/10.3390/insects12050465
- Mangová B, Semelbauer M, Didyk YM, Lučeničová T, Országhová Z (2022) Oribatid communities (Acari: Oribatida) associated with bird's nests - microhabitats in urban environment. Pol J Entomol 91(2):68– 83. https://doi.org/10.5604/01.3001.0015.8946
- Mašán P (2001) Mites of the cohort Uropodina (Acarina, Mesostigmata) in Slovakia. Annot Zool Bot 223:1–320
- Maziarz M, Broughton RK, Hebda G, Wesołowski T (2018) Occupation of wood warbler *Phyllosco-pus sibilatrix* nests by *Myrmica* and *Lasius* ants. Insectes Soc 65:351–355. https://doi.org/10.1007/ s00040-018-0613-z
- Maziarz M, Broughton RK, Casacci LP, Dubiec A, Maák I, Witek M (2020) Thermal ecosystem engineering by songbirds promotes a symbiotic relationship with ants. Sci Rep 10:20330. https://doi.org/10.1038/ s41598-020-77360-z
- Maziarz M, Broughton RK, Casacci LP, Hebda G, Maák I, Trigos-Peral G, Witek M (2021) Interspecific attraction between ground-nesting songbirds and ants: the role of nest-site selection. Front Zool 18:43. https://doi.org/10.1186/s12983-021-00429-6
- Melekhina EN, Matyukhin AV, Glazov PM (2019) Oribatid mites in nests of the Lapland bunting (*Calcarius lapponicus*) on the arctic island of Vaygach (with analysis of the island's fauna). Proc Kar Sci C RAS 8:108–122

- Meleschuk LI, Skilsky IV (2017) Oribatid mites (Oribatida) as component of dendrophil bird nest coenoses of the Carpathian region of Ukraine. Regional aspects of floristic and faunistic research. Proceedings of the fourth international scientific and practical conference. 268–271 [in Ukrainian]
- Napierała A, Konwerski S, Gutowski JM, Błoszyk J (2020) Species diversity of Uropodina communities (Acari: Parasitiformes) in soil and selected microhabitats in the Białowieża Primeval Forest. In: Błoszyk J, Napierała A (eds) Mites (Acari) of the Białowieża Primeval Forest. Kontekst, Poznań, pp 11–60
- Napierała A, Maziarz M, Hebda G, Broughton RK, Rutkowski T, Zacharyasiewicz M, Błoszyk J (2021) Lack of specialist nidicoles as a characteristic of mite assemblages inhabiting nests of the ground-nesting wood warbler, *Phylloscopus sibilatrix* (Aves: Passeriformes). Exp Appl Acarol 84:149–170. https://doi. org/10.1007/s10493-021-00620-8
- Nasu Y, Murahama S, Matsumuro H, Ueda K, Hirowatari T, Yoshiyasu Y (2012) Relationships between nestdwelling Lepidoptera and their owl hosts. Ornithological Sci 11:77–85
- Niedbała W (2000) The ptyctimous mites fauna of the oriental and australian regions and their centres of origin (Acari: Oribatida). Genus supplement 10:1–489
- Niedbała W (2001) Study on the diversity of ptyctimous mites (Acari: Oribatida) and quest of centers of origin: the fauna of the ethiopian regions. Monogr Up Silesian Museum 3:1–245
- Niedbała W (2002) Ptyctimous mites (Acari, Oribatida) of the Nearctic Region. Monogr Up Silesian Museum 4:1–261
- Niedbała W (2004) Ptyctimous mites (Acari, Oribatida) of the Neotropical Region. Ann Zool 54:1-288
- Niedbała W (2006) Ptyctimous mites (Acari: Oribatida) of South Africa. Ann Zool suppl 5:1-97
- Niedbała W (2008) Ptyctimous mites (Acari, Oribatida) of Poland. Fauna Poloniae, vol 3. Natura optima dux Foundation, Warszawa
- Niedbała W (2011) Ptyctimous mites (Acari: Oribatida) of the Palearctic Region, systematic part. Fauna Mundi 4:1–472
- Niedbała W, Liu D (2023) Systematic, synonymic and biogeographical list of ptyctimous mites (Acari, Oribatida) in the world (1799–2022). Zootaxa 5265(1):001–442
- Niedbała W, Szywilewska-Szczykutowicz A (2017) Ptyctimous mites (Acari, Oribatida) of Victoria (Australia). Zootaxa 4344(1):047–085
- Niedbała W, Błoszyk J, Gutowski JM, Konwerski S, Napierała A (2020) A characteristic of communities of ptyctimous mites (Acari: Acariformes: Oribatida) in the Białowieża Primeval Forest, Central Europe. In: Błoszyk J, Napierała A (eds) Mites (Acari) of the Białowieża Primeval Forest. Kontekst, Poznań, pp 61–87
- Niedbała W, Napierała A, Konwerski S, Zacharyasiewicz M, Błoszyk J (2021) Ptyctimous mites (Acari: Acariformes: Oribatida) as zooindicators of changes in Dorrigo National Park in Australia (North Coast Bioregion). Syst Appl Acarology 26(11):2177–2189
- Norman J (1906) Coleoptera from old birds nests. Entomol mon mag 17:39-76
- Philips JR (2000) A review and checklist of the parasitic mites (Acarina) of the Falconiformes and Strigiformes. J Raptor Res 34:210–231
- Pilskog HE, Solhøy T, Gwiazdowicz DJ, Grytnes J-A, Coulson SJ (2014) Invertebrate communities inhabiting nests of migrating passerine, wild fowl and sea birds breeding in the high Arctic, Svalbard. Polar Biol 37:981–998. https://doi.org/10.1007/s00300-014-1495-9
- Pushkin SV, Tsymbal BM, Galyna F, Tetiana F (2021) Coleoptera fauna beetles of nest birds of the Northern Caucasus. Entomol Appl Sci Lett 8(1):45–51. https://doi.org/10.51847/kaC38FBR8Z
- R Core Team (2021) R: A language and environment for statistical computing. R Foundation for Statistical Computing, Vienna, Austria. URL https://www.R-project.org/
- Roberts DW (2012) Package "labdsv": ordination and multivariate analysis for ecology. R package version 1.5–0. http://ecology.msu.montana.edu/labdsv/R
- Sabrosky CW, Bennett GF, Whitworth TL (1989) Bird blow flies (*Protocalliphora*). North America (Diptera: Calliphoridae), with notes on the palearctic species. Smithsonian Institution Press, Washington, DC
- Sinclair BJ, Chown SL (2006) Caterpillars benefit from thermal ecosystem engineering by wandering albatrosses on sub-antarctic Marion Island. Biol Lett 2:51–54
- Skoracki M, Zabludovskaya SA, Bochkov AV (2012) A review of Prostigmata (Acariformes: Trombidiformes) permanently associated with birds. Acarina 20:67–107
- Śmilauer P, Lepš J (2014) Multivariate analysis of Ecological Data using CANOCO 5, 2nd edn. Cambridge University Press, Cambridge. https://doi.org/10.1017/CBO9781139627061
- Solarz K, Szilman P, Szilman E (1998) Allergenic acarofauna from nests of selected species of synan-thropic birds in Poland. Bull Scandinavian Soc Parasitol 8:81–82
- Solarz K, Szilman P, Szilman E (1999) Allergenic mites associated with bird nests in Poland (Astigmata: Pyroglyphidae, Acaridae, Glycyphagidae). In: Bruin J, van der Geest LPS, Sabelis MW (eds) Ecology and Evolution of the Acari. Springer, Dordrecht, pp 651–656

- Solarz K, Szilman P, Szilman E, Krzak M, Jagla A (2004) Some allergenic species of astigmatid mite (Acari, Acaridida) from different synanthropic environments in southern Poland. Acta Zool Cracov 47(3-4):125-145
- Svatoň J (1985) Pavúky (Araneida) v hniezdach belorítky obyčajnej (*Delichon urbica* [L.]) na západnom Slovensku. Zborník Slovenského Národného Múzea /. Prírodné vedy 31:189–192
- Tomiałojć L, Wesołowski T (2004) Diversity of the Białowieża Forest avifauna in space and time. J Ornithol 145:81–92
- Tomiałojć L, Wesołowski T, Walankiewicz W (1984) Breeding bird community of a primaeval temperate forest (Białowieża National Park, Poland). Acta Ornithologica 20:241–310
- Tryjanowski P, Baraniak E, Bajaczyk R, Gwiazdowicz DJ, Konwerski S, Olszanowski Z, Szymkowiak P (2001) Arthropods in nests of the red-backed shrike (*Lanius collurio*) in Poland. Belg J Zool 131:69–74
- Watt JC (1980) Zeonidicola (Coleoptera: Cavognathidae) beetles inhabiting birds' nests. J Royal Soc New Z 10(4):331–339. https://doi.org/10.1080/03036758.1980.10419454
- Webb N, Coulson S, Hodkinson I, Block W, Bale J, Strathdee A (1998) The effects of experimental temperature elevation on populations of cryptostigmatic mites in high Arctic soils. Pedobiologia 42:298–308
- Wesołowski T (1985) The breeding ecology of the Wood Warbler *Phylloscopus sibilatrix* in primaeval forest. Ornis Scand 16:49–60
- Wesołowski T, Maziarz M (2009) Changes in breeding phenology and performance of Wood Warblers *Phylloscopus sibilatrix* in a primeval forest: a thirty-year perspective. Acta Ornithol 44(1):69–80. https://doi.org/10.3161/000164509x464902
- Wesołowski T, Czeszczewik D, Hebda G, Maziarz M, Mitrus C, Rowiński P (2015) 40 years of breeding bird community dynamics in a primeval temperate forest (Białowieża National Park, Poland). Acta Ornithol 50(1):95–120. https://doi.org/10.3161/00016454AO2015.50.1.010
- Woodroffe G (1953) An ecological study of the insects and mites in the nests of certain birds in Britain. Bull Entomol Res 44(4):739–772. https://doi.org/10.1017/S0007485300024706

Publisher's Note Springer Nature remains neutral with regard to jurisdictional claims in published maps and institutional affiliations.

Springer Nature or its licensor (e.g. a society or other partner) holds exclusive rights to this article under a publishing agreement with the author(s) or other rightsholder(s); author self-archiving of the accepted manuscript version of this article is solely governed by the terms of such publishing agreement and applicable law.

Authors and Affiliations

Wojciech Niedbała¹ • Marta Maziarz² • Grzegorz Hebda³ • Tomasz Rutkowski¹ • Agnieszka Napierała⁴ • Przemysław Kurek⁵ • Michał Zacharyasiewicz⁴ • Richard K. Broughton⁶ • Jerzy Błoszyk^{1,4}

Agnieszka Napierała agan@amu.edu.pl

- ¹ Natural History Collections, Faculty of Biology, Adam Mickiewicz University, University Poznańskiego 6, Poznań 61-614, Poland
- ² Museum and Institute of Zoology, Polish Academy of Sciences, Wilcza 64, Warsaw 00-679, Poland
- ³ Institute of Biology, University of Opole, Oleska 22, Opole 45-040, Poland
- ⁴ Department of General Zoology, Faculty of Biology, Adam Mickiewicz University, Universytetu Poznańskiego 6, Poznań 61-614, Poland
- ⁵ Department of Plant Ecology and Protection of Environment, Faculty of Biology Adam, Mickiewicz University, Universityetu Poznańskiego 6, Poznań 61-614, Poland
- ⁶ UK Centre for Ecology & Hydrology, Maclean Building, Benson Lane, Crowmarsh Gifford, Wallingford OX10 8BB, UK