

Article (refereed) - postprint

Dithmer, Line; Nielsen, Ulla Gro; Lurling, Miquel; Spears, Bryan M.; Yasseri, Said; Lundberg, Daniel; Moore, Alanna; Jensen, Nicholai D.; Reitzel, Kasper. 2016. **Responses in sediment phosphorus and lanthanum concentrations and composition across 10 lakes following applications of lanthanum modified bentonite.**

© 2016 Elsevier Ltd.

This manuscript version is made available under the CC-BY-NC-ND 4.0 license <http://creativecommons.org/licenses/by-nc-nd/4.0/>



This version available <http://nora.nerc.ac.uk/516403/>

NERC has developed NORA to enable users to access research outputs wholly or partially funded by NERC. Copyright and other rights for material on this site are retained by the rights owners. Users should read the terms and conditions of use of this material at <http://nora.nerc.ac.uk/policies.html#access>

NOTICE: this is the author's version of a work that was accepted for publication in *Water Research*. Changes resulting from the publishing process, such as peer review, editing, corrections, structural formatting, and other quality control mechanisms may not be reflected in this document. Changes may have been made to this work since it was submitted for publication. A definitive version was subsequently published in *Water Research* (2016), 97, 101-110. [10.1016/j.watres.2016.02.011](https://doi.org/10.1016/j.watres.2016.02.011)

www.elsevier.com/

Contact CEH NORA team at
noraceh@ceh.ac.uk

Responses in sediment phosphorus and lanthanum concentrations and composition across 10 lakes following applications of lanthanum modified bentonite

Line Dithmer^{1,2}, Ulla Gro Nielsen¹, Miquel Lüring³, Bryan M. Spears⁴, Said Yasseri⁵, Daniel Lundberg⁶, Alanna Moore⁴, Nicholai D. Jensen¹ & Kasper Reitzel^{2*}

¹Department of Physics, Chemistry and Pharmacy, University of Southern Denmark, Campusvej 55, 5230 Odense M

²Department of Biology, University of Southern Denmark, Campusvej 55, 5230 Odense M

³Aquatic Ecology & Water Quality Management Group, Department of Environmental Sciences, Wageningen University, P.O. Box 47, 6700 AA Wageningen, The Netherlands

⁴Centre for Ecology & Hydrology, Penicuik, Midlothian, Scotland EH26 0QB, UK

⁵Institut Dr. Nowak, Mayenbrook 1, D-28870 Ottersberg, Germany

⁶Department of Chemistry and Biotechnology, Swedish University of Agricultural Sciences, P.O. Box 7015, SE-750 07 Uppsala, Sweden

*Corresponding author: reitzel@biology.sdu.dk

Abstract

A combined field and laboratory scale study of 10 European lakes treated between 2006-2013 with a lanthanum (La) modified bentonite (LMB) to control sediment phosphorus (P) release was conducted. The study followed the responses in sediment characteristics including La and P fractions and binding forms, P adsorption capacity of discrete sediment layers, and pore water P concentrations. Lanthanum phosphate mineral phases were confirmed by solid state ³¹P MAS NMR and L_{III} EXAFS spectroscopy. Rhabdophane (LaPO₄ · nH₂O) was the major phase although indications of monazite (LaPO₄) formation were also reported, in the earliest treated lake. Molar ratios between La and P in the sediments were generally above 1, demonstrating excess La relative to P. Lanthanum was vertically mixed in the sediment down to a depth of 10 cm for eight of the ten lakes, and recovery of La in excess of 100% of the theoretical aerial load indicated translocation of

the LMB towards the deepest areas of the lakes. Lanthanum was generally recovered from bed sediment samples following sequential chemical extraction from the HCl fraction. Soluble reactive P (SRP) release experiments on intact sediment cores indicated conditions of P retention (with the exception of two lakes) by sediments, indicating effective control of sediment P release, i.e. between two and nine years after treatment.

1 Introduction

Eutrophication of freshwaters is a global problem caused mainly by elevated phosphorus (P) concentrations in the sediment due to P emissions from agriculture and sewage. Control and regulation of these emissions have improved significantly in recent years, in order to fulfil legislation on water quality, such as the European Water Framework Directive (European Union 2000). However, the release of legacy stores of P in lake bed sediments can confound catchment management by maintaining elevated water column TP concentrations for decades and may also need to be controlled. Chemical lake restoration, also referred to as geo-engineering, has been demonstrated as a measure for controlling sediment P release resulting in rapid chemical recovery following catchment management (Mackay et al., 2014; Spears et al., 2014). To date, chemicals including iron (Fe) and aluminium (Al) in the form of oxides and hydroxides have been widely used for P control in lakes (Boers et al., 1992; Cooke et al., 1993; Welch and Schriever, 1994; Welch and Cooke, 1999; Lewandowski et al., 2003; Reitzel et al. 2005a) but engineered materials like the lanthanum-modified bentonite Phoslock® (LMB) (Douglas et al. 1999, 2002; Copetti et al., this issue) have received increasing attention in recent years. Most published literature on LMB has focused on laboratory or mesocosm studies (Egemose et al., 2010; Reitzel et al., 2012; Reitzel et al., 2013; Bishop et al., 2014; Lüring et al., 2014), with assessment of chemical and ecological responses of LMB treated lakes being relatively rare (van Oosterhout and Lüring, 2011; Meis et al., 2012; Crosa et al., 2013; Spears et al., this issue). Spears et al. (2013a and this issue) demonstrated

the importance of considering field scale responses following applications across multiple treated lakes, providing evidence to support laboratory based trials.

In general, laboratory studies on LMB have included studies concerning either toxicity or P binding efficiency of LMB (Copetti et al., this issue). Toxicity studies have shown that La accumulates in organisms (e.g. crayfish) but without noticeable side-effects (van Oosterhout et al., 2014), and does not appear to limit the growth of aquatic macrophytes in the field (Gunn et al., 2014; Spears et al., this issue; Copetti et al., this issue). Studies on the efficiency of LMB performed under different environmental conditions have shown that at pH above 8.5 interference with the binding of soluble reactive phosphorus (SRP) to LMB can occur (Ross et al., 2008; Vopel et al., 2008; Egemose et al., 2010; Gibbs et al., 2011; Reitzel et al., 2013). Moreover, under low alkalinity conditions dispersion of the clay matrix can result in higher concentrations of La in the lake water (Spears et al., 2013a), but also an improved SRP binding capacity (Reitzel et al., 2013). Elevated concentrations of dissolved organic carbon (DOC) in the water column appear to reduce the SRP binding performance of LMB over short time scales by reducing the formation of the La phosphate, as demonstrated by Lüring et al. (2014) and Dithmer et al (this issue). However, a negative impact of DOC on binding performance appears to be overcome with time (Dithmer et al., this issue). In general, these observations suggest lower than expected P control by LMB in full scale treatments, when compared to theoretical binding capacity used to estimate product dose (i.e. 1 tonne LMB to control 11 kg P).

Knowledge on the performance of LMB in bed sediments under natural conditions is limited (Meis et al., 2012, 2013). We address this knowledge gap by examining the behaviour of LMB and its interactions with phosphate and other substances present in the bed sediments across 10 treated lakes (Table 1). Specific La phosphate mineral formation is assessed (using extended x-ray absorption fine spectroscopy (L_{III} EXAFS) and solid state ³¹P MAS NMR) within bed sediments of

treated lakes to determine that La and P had precipitated as Rhabdophane ($\text{LaPO}_4 \cdot n\text{H}_2\text{O}$). Sediment profiles of both La and P were constructed to determine vertical sediment mixing of La following LMB applications, to test the hypothesis that LMB will be vertically and horizontally mobile in bed sediments following application. Finally, to determine the operational performance of the LMB treatments, we quantified SRP efflux from intact sediment cores, the P binding capacity of bed sediments, and La and P composition across operationally defined sediment P pools using a standard sequential chemical extraction procedure. The implications of these results for the wider application of LMB are discussed.

2 Methods and materials

2.1 Study sites and sample collection

Ten lakes; United Kingdom (UK) (2), Germany (DE) (5), and the Netherlands (NL) (3)), treated between November 2006 and March 2013 with LMB, were sampled in June 2014. The treatments were performed with LMB applied as slurry from a boat or barge to all lakes; however small variations in the treatment procedures including the use of low doses of flocculants were conducted in some cases (Table 1).

Sediment cores were collected from a boat at the deepest part of each lake (12 cores for each UK lake and 11 cores for each of the Dutch and German lakes) with a Kajak gravity corer ($\text{Ø} = 5.2 \text{ cm}$), with the exception of Lake Blankensee, where the sampling was conducted at a fixed sampling spot with a depth of 1.5 m. Epilimnetic lake waters were sampled, and following filtration (cellulose acetate membrane filter $0.45 \mu\text{m}$), alkalinity (Gran Plot titration), dissolved organic carbon (DOC; infrared spectrophotometric analysis using a Shimadzu TOC 5000 Total organic carbon analyser) and SRP concentrations (spectrophotometric analysis; Koroleff 1983) were determined. In Figure 1, the various analyses performed on the sediment are shown.

On collection, three sediment cores were sectioned for sequential P and La extraction. The upper 10 cm of the sediment cores were sliced in one cm intervals and identical sediment depth layers from each of the three cores were pooled into one composite sample. An exception was made for Lake Otterstedter See and Lake Blankensee, where the upper 6 cm and 3 cm were pooled, respectively, and the following 10 cm were sliced in 1 cm thicknesses, upon request from the lake managers. Four additional cores were sectioned as above and samples were pooled in zipper storage bags for SRP sorption experiments, pore water analysis of DOC and ^{31}P MAS NMR and La L_{III} EXAFS spectroscopy. Furthermore, four (NL, DE) or five (UK) intact sediment cores were brought back to the lab and used for the SRP flux experiment (section 2.2.2.).

From the pooled sediment samples, approximately 5 g sub-samples were removed, dried at ambient temperature and used for the determination of total La (TLa) and total P (TP) concentrations using Inductively Coupled Plasma Optical Emission Spectroscopy (ICP-OES), Optima 2100 DV, Perkin Elmer (standard deviation on replicate samples of less than 2 %). Following this analysis, the sediment depth sample with the highest TLa concentration was used for ^{31}P MAS NMR and L_{III} EXAFS analyses. Dry weight (DW) was determined by drying sediment at 105°C for 24 hours and loss on ignition (LOI) by combusting subsamples of the dried sediment for 5h at 520°C.

2.2 Sediment analysis

2.2.1 Vertical distribution of La and P pools in the sediment

Fresh sediment (1.0 g) from each pooled sediment sample was sacrificed for the determination of operationally defined sediment P pools using a modified chemical extraction procedure (Reitzel, 2005b). The TLa and TP concentrations recovered following sequential extractions in water (H_2O), bicarbonate dithionite ($\text{HCO}_3^-/\text{S}_2\text{O}_4^{2-}$; BD), sodium hydroxide (NaOH), hydrochloric acid (HCl) and residual (Res) were determined using ICP-OES. Total La and TP analyses were performed on subsamples of the pooled sediment following addition of concentrated nitric acid (HNO_3) and

124 combustion in a microwave oven for 15 minutes prior to analysis by ICP-OES. Sediment densities
 125 in the respective layers were calculated and used to express the amount of La and P per unit surface
 126 area of sediment (expressed as mmol m^{-2}).

127 Generally, the HCl treatment is known to extract calcium phosphates from sediments (e.g. Reitzel
 128 2005b). In addition, previous studies have shown that most of the La bound P is recovered in the
 129 HCl extract (Meis et al., 2011; Reitzel et al., 2013a). Hence, the La:P binding ratio in the HCl
 130 extracts can be used to evaluate whether all the La sites of the LMB are binding P. Given the lack of
 131 pre-application data available from the studied lakes on sediment P properties it was assumed that
 132 the HCl-P concentrations in the LMB treated sediment at depths where the HCl-La concentration
 133 approached zero represented background HCl-P conditions, further assuming a uniform background
 134 concentration of HCl-P throughout the sediment profile, as seen in e.g. Jensen & Thamdrup 1993
 135 and Reitzel et al. 2005a. The total amount of La phosphate as a result of the LMB treatment was
 136 estimated by subtracting the background HCl-P amounts from the amount of HCl-P in the sediment
 137 layers containing La. This procedure was used for Lake Rauwbraken, Lake Blankensee, Lake Het
 138 Groene Eiland, Lake Behlendorfer See, Lake Eichbaumsee and Hatchmere. For the remaining lakes
 139 the HCl fraction of all layers contained La. Consequently, it was assumed that all the HCl-P solely
 140 reflected La phosphate, which most likely overestimates the La phosphate content in sediment
 141 layers of these lakes.

142 **2.2.2 SRP flux experiments on intact sediment cores**

143 The SRP flux across the sediment-water interface was measured at room temperature (20 °C) in
 144 either four (NL, DE) or five (UK) replicate intact sediment cores incubated for 22-30 hours under
 145 oxic conditions (i.e. no lid on the cores), corresponding to the natural conditions in the lake, at the
 146 time of sampling. Samples for SRP concentrations were collected from the water overlying the
 147 sediment in each core at the beginning and at the end of the incubation periods. The SRP

148 concentrations were related to water volume and surface area in the sediment cores to express SRP
 149 flux per unit area per day ($\text{mmol m}^{-2} \text{d}^{-1}$).

150 **2.2.3 SRP adsorption experiments**

151 The SRP binding capacity of each sediment layer was determined by suspending 1 g fresh sediment
 152 ($n=3$) from each layer of the pooled sediment (from four cores, see section 2.1) in 40 mL purified
 153 water containing 1.98 mg L^{-1} SRP added as K_2HPO_4 , with pH adjusted to 6.5 using NaOH. Soluble
 154 reactive P concentrations were measured before and after incubation for approx. 24 h on a shaking
 155 table, followed by separation of sediment and solution by centrifugation (10 min, $\text{RCF}=1200$),
 156 filtration of the supernatant (cellulose acetate membrane filter $0.45 \mu\text{m}$) and acidification of the
 157 filtrate (2 M sulphuric acid).

158 **2.2.4 Pore water analysis**

159 Pore water DOC concentrations were determined following collection of 4 mL of pore water from
 160 each of the composite sediment samples after centrifugation (10 min, $\text{RCF } 1200$) and filtration
 161 (cellulose acetate membrane filter $0.45 \mu\text{m}$).

162 **2.2.5 Solid state ^{31}P MAS NMR**

163 Solid state ^{31}P MAS NMR spectra were obtained for the sediment layer containing the highest La
 164 concentrations from each lake. The measurements were conducted on a Varian INOVA 500 MHz
 165 instrument with a spinning speed of 10 kHz, 8 s relaxation time and 5000 or 10000 scans depending
 166 on the TP concentration. The ^{31}P MAS NMR spectra were deconvoluted using SpinWorks 3.1.8.1
 167 (Marat, 2011).

168 **2.2.6 L_{III} -EXAFS**

169 To study La phases in the sediment EXAFS measurements were performed at beamline I811,
 170 MAX-lab, Lund University, Sweden, which operated at 1.5 GeV and a current of 250 mA. The X-

ray beam was detuned to minimize higher-order harmonics, and data were obtained in fluorescence mode with a PIPS detector. Five consecutive scans of 180 s were measured at the La L_{III}-edge (5483eV) of finely ground sediment samples from the layer containing the highest La concentration from each lake.

In all spectra, double electron excitations were observed, an anomalous feature common in EXAFS for lanthanides (Solera et al. 1995, Ohta et al. 2008). This was removed with built-in functions in EXAFSPAK (George, 2000). In addition, the Barium (Ba) L_{II}-edge (at 5624 eV) was observed. This interference is caused by the Ba content in the LMB (620 $\mu\text{g Ba g}^{-1}$ DW (Spears et al., 2013b)), naturally occurring Ba in the bed sediments (e.g. 5-600 $\mu\text{g Ba g}^{-1}$ DW in Clatto Reservoir, UK (Meis et al., 2012)) or both. A pre-treatment sediment sample from Loch Flemington, UK, was used as reference to counteract for this interference, by performing a baseline subtraction of a linearly scaled background measurement with a strong Ba L_{II} peak, effectively removing the interfering Ba peak without affecting the rest of the data set. Data treatment was performed in EXAFSPAK and afterwards fitted with scattering paths obtained with FEFF 7.02 (Zabinsky et al., 1995). The data were analyzed using refinement of single-scattering La-O distances, and the distances for pure synthesized rhabdophane ($\text{LaPO}_4 \cdot \text{H}_2\text{O}$) is 2.47(1) Å and for monazite (LaPO_4) 2.52(1) Å (Dithmer et al., 2015) were used as initial distances. Additional scattering pathways (La--P, La-O-P, La--C, La-O-C) were included with fixed average distances determined from ICDD and FEFF-calculations, and not refined due to the complexity of the EXAFS data.

2.3 Statistical analyses

Pearson's correlations were performed to allow examination of responses and potential drivers operating across the studied lakes. Only relevant significant ($p < 0.05$) correlations are reported. The statistical analysis was performed using SigmaPlot 12, Systat Software Inc.

3 Results

3.1 Vertical distribution of La and P in the sediment

In general, the HCl extract contained the largest fraction of La, whereas the distribution of P across operational fractions was more diverse (Figure 2). HCl extractable La and HCl extractable P were generally mixed across the upper 10 cm of the sediment (and for some lakes even below this depth) except for Lake Rauwbraken, Lake Eichbaumsee and to a lesser extent, Hatchmere, where distinct La and P profiles were observed to increase towards the surface (Figure 3). Between 60 % and 98 % of TLa was recovered following sequential extraction, and there was a significant ($p < 0.05$) positive correlation between unrecovered La and unrecovered P (Pearson's $r = 0.61$, $R^2 = 0.38$), indicating a general loss of material during the extraction procedure.

Total La (mmol m^{-2}) calculated from the sliced sediment cores (see 2.2.1) was determined as well as an estimate of the theoretical mass of La applied per m^2 (4.5w/w % La in the LMB) (Table 2). The applied La dose varied between 71-228 mmol La m^{-2} and the overall recovery of La at the deepest site was 87 % for Lake Otterstedter See, 95 % for Lake Blankensee, and 60% for Lake Behlendorfer See, whereas the recovery in the remaining seven lakes was between 146 - 296 %. The estimated HCl extractable La:P ratio (section 2.2.1) varied between 0.4 in Lake Silbersee to 4.5 in Lake Het Groene Eiland (Table 2). For some lakes positive significant ($p < 0.05$) correlations were reported between the accumulated concentrations of HCl-La and HCl-P, HCl-La and Res-La, HCl-La to TLa (Table 3).

3.2 Depth dependent sediment adsorption capacity

The SRP adsorption capacity of the sediments ($\mu\text{g SRP g DW}^{-1}\text{d}^{-1}$) generally decreased with increasing depth in all lakes (Figure 4) and there were no significant positive correlations between

the SRP adsorption capacities and TLa, with the exception of Lake Otterstedter See (Pearson's $r = 0.67$, $R^2 = 0.44$) and Hatchmere (Pearson's $r = 0.66$, $R^2 = 0.43$).

3.3 SRP flux experiments on intact sediment cores

The sediment SRP efflux was close to zero for eight of the lakes (Hatchmere, Mere Mere, Lake Rauwbraken, Lake Kuil, Lake Silbersee, Lake Behlendorfer See, Lake Otterstedter See, and Lake Eichbaumsee; range of -1.6 ± 6.0 to 0.3 ± 5.1 mg SRP $m^{-2}d^{-1}$) (Table 4). Lake Het Groene Eiland (10.8 ± 11.5 mg SRP $m^{-2}d^{-1}$) and Lake Blankensee (9.2 ± 4.6 mg SRP $m^{-2}d^{-1}$) had an efflux of SRP from the sediments to the water column.

3.4 Pore water analysis

Pore water DOC concentrations in Lake Het Groene Eiland were below 6 mg DOC L^{-1} for all sediment layers, whereas concentrations in Lake Otterstedter See, Hatchmere, and Lake Rauwbraken were all above 15 mg L^{-1} , with the remaining six lakes ranging between 5-15 mg L^{-1} (Figure 4).

3.5 La and P binding forms identified by ^{31}P MAS NMR and EXAFS

3.5.1 ^{31}P MAS NMR spectroscopy

The sediment depth layer with the highest La concentration from each lake was analysed by ^{31}P NMR to determine the P forms in the treated sediment. Rhabdophane ($LaPO_4 \cdot n H_2O$) was identified in all samples and characterized by an isotropic chemical shift, δ_{iso} , of $-3.1(1)$ to $-3.9(5)$ ppm, with the exception of Lake Otterstedter See ($\delta_{iso} = -4.5(1)$ ppm) which was assigned to monazite ($LaPO_4$; Table 5; Figure SI-1). The chemical shifts assigned to rhabdophane varied slightly compared to rhabdophane in pure LMB samples (Dithmer et al., 2015), which is explained by interference from external factors such as e.g. Fe in the sediment causing a small downfield shift.

The second relevant P-species identified was assigned to hydroxyapatite ($\text{Ca}_{10}(\text{PO}_4)_3(\text{OH})$), with a chemical shift at 1.5(5)-2.5(3) ppm (Shand et al. 1999, Cade-Menun 2005, Dougherty et al. 2005) and constituted 20-60% of the total intensity (Table 5). Phosphate species adsorbed to the surface of rhabdophane were expected (Dithmer et al, 2015), but the position of this resonance ($\delta_{\text{iso}} = -0.48$ ppm, Dithmer et al. 2015) is between that of hydroxyapatite and bulk rhabdophane. Thus, it is masked by the broadness of the spectra.

3.5.2 La L_{III} -EXAFS

The sediment samples from the ^{31}P NMR study were also analysed by EXAFS (Table 5). The bond-distances, $d_{\text{La-O}}$, were determined from extracted k^3 -weighted $X(k)$ functions and the corresponding Fourier Transforms (Figure SI-2). The distances were assigned to be representative for rhabdophane, except in Lake Behlendorfer See (2.51(1) Å) and Lake Blankensee 2.56(1) Å), which were assigned to either monazite or a mixture of rhabdophane, monazite and unreacted La in the clay matrix, as previously observed by Dithmer et al. (2015). The La concentrations in sediment samples from Lakes Silbersee and Het Groene Eiland were too low for a reliable analysis of the EXAFS data.

4 Discussion

This study demonstrated that LMB treatment of the ten lakes resulted in the sequestration of P in the form of rhabdophane. In addition, LMB was generally mixed vertically in the sediments at the deepest area of the lakes, which may have resulted in reduced P removal efficiency at the sediment water interface at the whole lake scale, depending on the depth of the sediment layer that interacts with the water body. However, at the sampling stations, the lakes generally had a low SRP sediment efflux at the time of sampling indicating that LMB, or other P binding properties of the bed sediments, controlled the release of P across the sediment-water interface. The La:P ratios in the

sediments were generally above 1, which indicates that not all La had reacted with P yet. However, these La containing layers did not display any increased SRP binding capacity. These two observations indicate there is no unreacted La available for additional sequestration of P.

4.1 Speciation of La and P in the sediment

The sequential La and P extractions showed that the majority of TLa and TP were recovered following HCl extraction, in agreement with earlier findings by Meis et al. (2011) and Reitzel et al. (2013), and in agreement with the fact that HCl is generally known to dissolve mineral phases. This is further supported by the ^{31}P NMR EXAFS results which demonstrated that the main La phosphate formed was rhabdophane. The only exception was Lake Otterstedter See where 45 % of the La was recovered following NaOH extraction and 39 % of the La was recovered following HCl fraction. This may be due to complexation of La and organic matter extracted by the NaOH solution (e.g. Reitzel et al., 2005).

Residual-La constituted up to 60 % of the HCl-La fraction in a Danish eutrophic lake sediment manipulated under laboratory-controlled conditions (Reitzel et al. 2012). However, a significant positive correlation was observed between the HCl-La and Res-La concentrations. A possible explanation for this is that the HCl extraction does not extract all La in the samples during the extraction time used (1 hour followed by a 5 min extraction). Hence, the second extraction time may be too short to extract all La. Alternatively, carbonates present in the clay matrix may lower the extraction efficiency of the HCl solution. This agrees well with the observation that the highest Res-La content was observed for the three lakes with highest alkalinity (Lake Het Groene Eiland, Lake Kuil and Lake Eichbaumsee).

282 4.2 Vertical distribution of La in the sediment

283 The vertical distribution of La was generally uniform for the sediment depths sampled across the
 284 lakes, indicating a rapid translocation from surface sediments to deeper sediment layers. This is in
 285 agreement with Meis et al. (2012, 2013), and Reitzel et al. (2012). However, the depths of
 286 distribution reported in this study were more than double that reported by Reitzel et al. (2012). For
 287 eight lakes, vertical mixing of LMB is probably the result of bioturbation by animals such as
 288 chironomids (as shown by Reitzel et al. 2012), sediment mixing behavior of bottom feeding fish
 289 such as bream (Breukelaar et al., 1994) or wind driven sediment resuspension (Egemose et al.,
 290 2010). These factors seem to play a minor role in Lake Rauwbraken and Lake Eichbaumsee, where
 291 distinct La and P profiles were observed. We did not observe any correlation between time since
 292 application of LMB and vertical mixing of the sediment, probably because the sediment mixing is
 293 an ongoing process that will quickly redistribute the sediment. Neither did we observe a trend
 294 between the degree of mixing and effectiveness of LMB treatment evaluated by either sediment
 295 SRP efflux or post treatment TP concentrations in the water.

296 The recovery of TLa from the sediment was in excess of 100 % of the theoretical product dose for
 297 seven of the ten lakes. Sediment focusing of LMB towards the deepest areas of the lakes could be
 298 responsible for this phenomenon (Hilton et al., 1985) where shallow water sediments are
 299 continually disturbed and transported to deeper water sediment zones. This accumulation of La at
 300 the deepest sites could also explain the generally low SRP release observed from the sites in this
 301 experiment, and might not give a reliable picture of the sediment P release at the whole lake scale.
 302 This observation may also be explained by variation in the product application procedures. For
 303 example, the application of LMB to Lake Kuil and Lake Behlendorfer See were purposefully
 304 uneven, the majority being applied at the deepest part of the lakes. However, the combination of
 305 vertical and horizontal translocation processes may reduce the efficiency of the LMB applications

to control sediment P release at the whole lake scale, as has previously been shown for aluminum treated sediments (Lewandowski et al., 2003).

4.3 Molar La:P ratio in the sediment

The expected molar ratio of La to P in the formed La-O-P minerals is 1:1 as a lanthanum phosphate is formed, as is the case with both rhabdophane and monazite. A ratio above 1 indicates that not all La is bound to P implying either an excess P binding capacity or that the excess La present cannot bind to P. A ratio below 1 indicates that, either 1) La binds more than one phosphate ion, 2) that the P in the HCl extract (assumed to be La phosphate) is P not associated with La, or 3) that not all reactive La was extracted during the HCl extraction. The La:P ratios in six lakes exceeded this theoretical ratio after corrections for the pre-treatment background-P, (see section 2.2.1), and uncertainties associated with the measurements indicate that an additional three lakes could have ratios above one as well. However, no evidence for excess P binding capacity was observed, which indicates that the excess La in the sediment is unable to bind P.

A high DOC concentration has been reported to retard LMB P-binding processes (Lürling and Faassen, 2012; Reitzel et al., 2013; Lürling et al., 2014; Dithmer et al. this issue), and DOC concentrations in the pore waters of five of the six lakes with HCl extractable La:P > 1 (Lake Otterstedter See, Lake Rauwbraken, Lake Behlendorfer See, Hatchmere, and Lake Blankensee) were high in relation to the above studies (10 mg L^{-1} , threshold value according to Lürling et al., 2014). Further evidence of the complication of La and DOC lies within the slightly longer La-O bond distances in the 'high DOC' lakes (Lake Rauwbraken, Lake Blankensee, Lake Behlendorfer See, and Hatchmere) compared with 'low DOC lakes', which indicates association of La with DOC within the clay (Dithmer et al., 2015). The apparent role of DOC in confounding LMB performance in the sediments is also in agreement with the results from 16 Danish lakes, where the SRP binding capacity in the lake water was found to be negatively correlated with DOC in a seven day

laboratory experiment (Dithmer et al. (this issue)), and it was found that high alkalinity may counteract the negative influence of high DOC on adsorption capacity. This could explain the high La:P ratio and low SRP adsorption capacities discussed above for Lake Otterstedter See, and to some extent for Lake Rauwbraken, which had high concentrations of pore water DOC and low surface water alkalinity. In the current study, the SRP adsorption capacity was evaluated by 24 h incubations, and the immobilization of SRP within LMB may take longer than this experimental period. Dithmer et al. (this issue) demonstrated that the apparent reduction of LMB P binding capacity in the presence of DOC can be overcome by simply increasing the incubation time; i.e. the P binding capacity is not necessarily lower, but, instead, the rate of uptake is slower.

4.4 Evidence of SRP release from the sediment

SRP sediment efflux was low for all lakes with the exception of Lake Het Groene Eiland and Lake Blankensee. The relatively high SRP efflux in Lake Het Groene Eiland was reflected by a high SRP concentration in the water column, and supported the findings by Lürding and van Oosterhout (2013), who found that the restoration activities in Lake Het Groene Eiland did not result in the expected decrease in water column SRP shortly after treatment, possibly due to persistent external P loading, or an insufficient dose of LMB.

4.5 La and P binding forms identified by ^{31}P MAS NMR and La-EXAFS

Rhabdophane ($\text{LaPO}_4 \cdot n \text{H}_2\text{O}$) is a stable mineral, but can eventually condense thermodynamically into the even more stable monazite (LaPO_4) (Dithmer et al. this issue). Rhabdophane was identified as the main La phosphate mineral in nine of the ten lakes. In Lake Otterstedter See, the dominant La phosphate mineral identified by ^{31}P NMR was monazite. This finding is in agreement with Dithmer et al. (this issue) who demonstrated that aging of rhabdophane can lead to the formation of monazite. Lake Otterstedter See was the lake first treated (2006) of our ten lakes which may explain

this result. Lake Silbersee was treated at the same time, but has had multiple LMB treatments subsequently, which might have influenced the ^{31}P NMR analysis as well as the EXAFS analysis, so a mixture of “older” and “newer” La phosphate minerals is apparent in the sediments of this lake. Given this explanation, one would expect a gradient of mineral formation with sediment depth. The EXAFS showed more variation in the molecular structure of the observed La phosphate mineral than did the ^{31}P NMR analysis, with the bond-distance varying from 2.41(1) Å (Mere Mere) to 2.56 (1) Å (Lake Blankensee). The longer bond distances are most likely reflecting a mixture of rhabdophane and unreacted La in the clay matrix.

4.6 Perspective

In many lakes, legacy P is the main threat to the lake water quality. However, it is important to stress that society needs to limit the external P loads entering our waterways before in lake measures are initiated. When this is done, the worldwide requirement for improved lake water quality calls for efficient methods and technologies for SRP removal. Several products already exist, and basic knowledge obtained from laboratory experiments can be very informative for initial dose calculations and for evaluating potential interfering substances. However, the knowledge on lake restoration products under *in situ* conditions is generally limited. The current study shows that the operational performance of LMB *in situ* is significantly different from laboratory conditions. Therefore, studies evaluating full scale effects of lake restoration products are very important for verifying/rejecting laboratory hypothesis to support wider operational considerations of lake managers. The multi lake analyses in this study has demonstrated the importance of considering the operational performance of LMB immobilizing SRP in lake bed sediments, which could aid lake managers in choosing appropriate measures to counteract lake-bed P release and to manage

eutrophication across experimental scales, from laboratory controlled microcosms, to whole lake trials, and finally to multi lake analyses.

5 Conclusions

1. La was distributed across the upper 10 cm of bed sediments in most of the ten LMB-treated lakes. The majority of La was recovered in the HCl-fraction following sequential chemical extraction procedures, and rhabdophane was identified as the dominant La phosphate mineral by solid state ^{31}P NMR and EXAFS spectroscopy.
2. Excess La not bound to P in the sediment was not able to bind excess SRP during a 24 hour incubation experiment, indicating that not all of the La in the LMB can bind SRP or that interactions with DOC or other chemical constituents of the receiving water acted to retard the operational performance of the material.
3. Following intact sediment core incubations, sediment SRP release was low or indicative of sediment SRP uptake, in all sampled lakes except Lake HG Eiland and Lake Blankensee where significant release was reported at the time of sampling.

Acknowledgments

The authors gratefully appreciate financial support from the Villum Kann Rasmussen Centre of Excellence: Centre for Lake Restoration (CLEAR) (LD, KR) and from the “Villum Young Investigator Programme” (LD, UGN). We thank lab technicians Rikke O. Holm and Carina K. Lohmann, University of Southern Denmark, for valuable help during field trips and laboratory work.

We thank the Loch Flemington Catchment Management Group, Scottish Natural Heritage, the Scottish Environment Protection Agency, Natural England and the Environment Agency for support

401 of the sampling efforts in the UK. We are grateful for the co-operation of the Cheshire Wildlife
402 Trust and The Mere Golf Resort and Spa in granting permission for this study to be conducted on
403 their lakes. We thank the owners of Lake Het Groene Eiland and Lake Rauwbraken for granting us
404 access to the sites and cordially thank Frank van Oosterhout for his help during sampling in The
405 Netherlands.

406 We are grateful to the Environmental Agencies of Hamburg, Schleswig-Holstein and the water
407 authorities of City of Stuhr and Landkreis Verden for their support of this study in Germany.

408 Parts of the research were carried out at beamline I811, MAX-lab Synchrotron Radiation Source,
409 Lund University, Sweden. Funding for allocation of beam time was kindly provided by the Swedish
410 Research Council and Knut och Alice Wallenbergs Stiftelse.

411

412

References

- Bishop, W., McNabb, T., Cormican, I., Willis, B. and Hyde, S. (2014) Operational Evaluation of Phoslock Phosphorus Locking Technology in Laguna Niguel Lake, California. *Water, Air, & Soil Pollution* 225(7), 1-11.
- Boers, P., Van der Does, J., Quaak, M., Van der Vlugt, J. and Walker, P. (1992) Fixation of phosphorus in lake sediments using iron(III)chloride: experiences, expectations. *Hydrobiologia* 233(1-3), 211-212.
- Breukelaar, A. W., Lammens, E. H. R. R., Breteler, J. G. P. K. and Tatrai, I., (1994) Effects of benthivorous bream (*Abramis brama*) and carp (*Cyprinus carpio*) on sediment resuspension and concentrations of nutrients and chlorophyll-*a*. *Freshwater Biology* 32(1), 113-121.
- Cade-Menun, B.J. (2005) Characterizing phosphorus in environmental and agricultural samples by ^{31}P nuclear magnetic resonance spectroscopy. *Talanta* 66(2), 359-371.
- Cooke, G.D., Welch, E., Martin, A., Fulmer, D., Hyde, J. and Schriever, G. (1993) Effectiveness of Al, Ca, and Fe salts for control of internal phosphorus loading in shallow and deep lakes. *Hydrobiologia* 253(1-3), 323-335.
- Crosa, G., Yasseri, S., Nowak, K.E., Canziani, A., Roella, V. and Zaccara, S. (2013) Recovery of Lake Varese: reducing trophic status through internal P load capping. *Fundamental and Applied Limnology* 183(1), 49-61.

435

436 Dithmer, L., Lipton, A.S., Reitzel, K., Warner, T.E., Lundberg, D. and Nielsen, U.G. (2015)

437 Characterization of phosphate sequestration by a lanthanum modified bentonite clay: A solid-state

438 NMR, EXAFS and PXRD study. *Environmental Science & Technology* 49, 4559-4566.

439

440 Dougherty, W.J., Smernik, R.J. and Chittleborough, D.J. (2005) Application of Spin Counting to

441 the Solid-State ^{31}P NMR Analysis of Pasture Soils with Varying Phosphorus Content. *Soil Science*

442 *Society of America Journal* 69, 2058-2070.

443

444 Douglas, G., Adeney, J. and Robb, M. (1999) A novel technique for reducing bioavailable

445 phosphorus in water and sediments, pp. 517-523.

446

447 Douglas, G.B. (2002) Remediation material and remediation process for sediment. US Patent

448 6350383.

449

450 Egemose, S., Reitzel, K., Andersen, F.O. and Flindt, M.R. (2010) Chemical Lake Restoration

451 Products: Sediment Stability and Phosphorus Dynamics. *Environmental Science & Technology*

452 44(3), 985-991.

453

454 European Union (2000) Directive 2000/60/EC of the European Parliament and of the Council

455 Establishing a Framework for the Community Action in the Field of Water Policy. European Com-

456 mission, off. J. Eur. Commun. L327 (2000) 1.

457

458

- George, G.N.P., I. J. (2000) EXAFSPAK - A suite of computer programs for analysis of X-ray absorption spectra. Stanford Synchrotron Radiation Laboratory, Stanford, California, USA.
- Gibbs, M., Hickey, C. and Özkundakci, D. (2011) Sustainability assessment and comparison of efficacy of four P-inactivation agents for managing internal phosphorus loads in lakes: sediment incubations. *Hydrobiologia* 658(1), 253-275.
- Gunn, I.D.M., Meis, S., Maberly, S.C. and Spears, B.M. (2014) Assessing the responses of aquatic macrophytes to the application of a lanthanum modified bentonite clay, at Loch Flemington, Scotland, UK. *Hydrobiologia* 737(1), 309-320.
- Hilton, J. (1985) A conceptual framework for predicting the occurrence of sediment focussing and sediment redistribution in small lakes. *Limnology and Oceanography* 30, 1131-1143.
- Koroleff, F. (1983) Methods of seawater analysis. K. Grasshoff, M.E., K. Kremling (ed), pp. 125-139, Verlag Chemie, Weinheim, Germany.
- Jensen, H. S. and B. Thamdrup (1993). "Iron-Bound Phosphorus in Marine-Sediments as Measured by Bicarbonate-Dithionite Extraction." *Hydrobiologia* 253(1-3): 47-59.
- Lewandowski, J., Schauser, I. and Hupfer, M. (2003) Long term effects of phosphorus precipitations with alum in hypereutrophic Lake Süsser See (Germany). *Water Research* 37(13), 3194-3204.

483

484 Lüring, M. and Faassen, E.J. (2012) Controlling toxic cyanobacteria: Effects of dredging and
485 phosphorus-binding clay on cyanobacteria and microcystins. *Water Research* 46(5), 1447-1459.

486 Lüring, M. and van Oosterhout, F. (2013) Case study on the efficacy of a lanthanum-enriched clay
487 (Phoslock®) in controlling eutrophication in Lake Het Groene Eiland (The Netherlands).
488 *Hydrobiologia* 710, 253-263.

489

490 Lüring, M. and van Oosterhout, F. (2013) Controlling eutrophication by combined bloom
491 precipitation and sediment phosphorus inactivation. *Water Research* 47(17), 6527-6537.

492

493 Lüring, M., Waajen, G. and van Oosterhout, F. (2014) Humic substances interfere with phosphate
494 removal by lanthanum modified clay in controlling eutrophication. *Water Research* 54, 78-88.

495

496 Mackay, E.B., Maberly, S.C., Pan, G., Reitzel, K., Bruere, A., Corker, N., Douglas, G., Egemose,
497 S., Hamilton, D., Hatton-Ellis, T., Huser, B., Li, W., Meis, S., Moss, B., Lüring, M., Phillips, G.,
498 Yasserli, S. and Spears, B.M. (2014) Geoengineering in lakes: welcome attraction or fatal
499 distraction? *Inland Waters* 4(4), 349-356.

500

501 Marat, K. (2011) SpinWorks 3.1.8, University of Manitoba.

502

503 Meis, S., Spears, B.M., Maberly, S.C., O'Malley, M.B. and Perkins, R.G. (2011) Sediment
504 amendment with Phoslock® in Clatto Reservoir (Dundee, UK): Investigating changes in sediment
505 elemental composition and phosphorus fractionation. *Journal of Environmental Management* 93(1),

506 185-193.

507

508 Meis, S., Spears, B.M., Maberly, S.C., O'Malley, M.B. and Perkins, R.G. (2013) Assessing the
509 mode of action of Phoslock® in the control of phosphorus release from the bed sediments in a
510 shallow lake (Loch Flemington, UK). *Water Research* 47(13), 4460-4473.

511

512 Ohta, A., Kagi, H., Tsuno, H., Nomura, M. and Kawabe, I. (2008) Influence of multi-electron
513 excitation on EXAFS spectroscopy of trivalent rare-earth ions and elucidation of change in
514 hydration number through the series. *American Mineralogist* 93(8-9), 1384-1392.

515

516 Reitzel, K., Hansen, J., Andersen, F.Ø., Hansen, K.S. and Jensen, H.S. (2005a) Lake Restoration by
517 Dosing Aluminum Relative to Mobile Phosphorus in the Sediment. *Environmental Science &*
518 *Technology* 39(11), 4134-4140.

519

520 Reitzel, K. (2005b) Separation of aluminum bound phosphate from iron bound phosphate in
521 freshwater sediments by a sequential extraction procedure, Backhuys Publishers, Leiden.

522

523 Reitzel, K., Lotter, S., Dubke, M., Egemose, S., Jensen, H.S. and Andersen, F.Ø. (2012) Effects of
524 Phoslock® treatment and chironomids on the exchange of nutrients between sediment and water.
525 *Hydrobiologia* 703(1), 189-202.

526

527 Reitzel, K., Andersen, F.Ø., Egemose, S. and Jensen, H.S. (2013) Phosphate adsorption by
528 lanthanum modified bentonite clay in fresh and brackish water. *Water Research* 47(8), 2787-2796.

- 529 Ross, G., Haghseresht, F. and Cloete, T.E. (2008) The effect of pH and anoxia on the performance
530 of Phoslock®, a phosphorus binding clay. *Harmful Algae* 7(4), 545-550.
- 531 Shand, C.A., Cheshire, M.V., Bedrock, C.N., Chapman, P.J., Fraser, A.R. and Chudek, J.A. (1999)
532 Solid-phase ^{31}P NMR spectra of peat and mineral soils, humic acids and soil solution components:
533 influence of iron and manganese. *Plant and Soil* 214(1-2), 153-163.
- 534
- 535 Solera, J.A., García, J. and Proietti, M.G. (1995) Multielectron excitations at the *L*-edges in rare-
536 earth ionic aqueous solutions. *Physical Review B* 51(5), 2678-2686.
- 537
- 538
- 539 Spears, B.M., Lürding, M., Yasseri, S., Castro-Castellon, A.T., Gibbs, M., Meis, S., McDonald, C.,
540 McIntosh, J., Sleep, D. and van Oosterhout, F. (2013a) Lake responses following lanthanum-
541 modified bentonite clay (Phoslock®) application: An analysis of water column lanthanum data from
542 16 case study lakes. *Water Research* 47(15), 5930-5942.
- 543
- 544 Spears, B.M., Meis, S., Anderson, A. and Kellou, M. (2013b) Comparison of phosphorus (P)
545 removal properties of materials proposed for the control of sediment P release in UK lakes. *Science*
546 *of the Total Environment* 442, 103-110.
- 547
- 548 Spears, B.M., Maberly, S.C., Pan, G., Mackay, E., Bruere, A., Corker, N., Douglas, G., Egemose,
549 S., Hamilton, D., Hatton-Ellis, T., Huser, B., Li, W., Meis, S., Moss, B., Lürding, M., Phillips, G.,
550 Yasseri, S. and Reitzel, K. (2014) Geo-Engineering in Lakes: A Crisis of Confidence?
551 *Environmental Science & Technology* 48(17), 9977-9979.

- 552 van Oosterhout, F., Goitom, E., Roessink, I. and Lüring, M. (2014) Lanthanum from a Modified
553 Clay Used in Eutrophication Control Is Bioavailable to the Marbled Crayfish (*Procambarus fallax*
554 *f.virginalis*). Plos One 9(7), e102410.
- 555
- 556 van Oosterhout, F. and Lüring, M. (2011) Effects of the novel 'Flock & Lock' lake restoration
557 technique on Daphnia in Lake Rauwbraken (The Netherlands). Journal of Plankton Research 33(2),
558 255-263.
- 559
- 560 Vopel, K., Gibbs, M., Hickey, C.W. and Quinn, J. (2008) Modification of sediment–water solute
561 exchange by sediment-capping materials: effects on O₂ and pH. Marine and Freshwater Research
562 59(12), 1101-1110.
- 563
- 564 Welch, E. and Schriever, G. (1994) Alum treatment effectiveness and longevity in shallow lakes.
565 Hydrobiologia 275-276(1), 423-431.
- 566
- 567 Welch, E.B. and Cooke, G.D. (1999) Effectiveness and longevity of phosphorus inactivation with
568 alum. Lake and Reservoir Management 15(1), 5-27.
- 569
- 570 Zabinsky, S., Rehr, J., Ankudinov, A., Albers, R. and Eller, M. (1995) Multiple-scattering
571 calculations of x-ray-absorption spectra. Physical Review B 52(4), 2995-3009.
- 572
- 573

Figure 1. Overview of the analysis performed on the sediment cores from the ten lakes.

Figure 2: The distribution (%) of TLa and TP in the various accumulated (upper 10 cm) fractions from a sequential extraction: H₂O-, BD-, NaOH-, HCl-, residual and the un-recovered fractions.

Figure 3: The HCl-extractable content of La (white) and P (black) in the sediment profile of the ten LMB treated lakes.

Figure 4: Total La content and pore water DOC concentration (upper axis) and adsorption capacity (lower axis) in the sediment profile for ten lakes. Note different scales on the lower x-axis (adsorption capacity).

Table 1: General data for the LMB treated lakes in Germany (DE), United Kingdom (UK) and the Netherlands (NL). Additional treatment beyond a single LMB addition is noted together with alkalinity (mmol L^{-1}), DOC (mg L^{-1}), summer average TP ($\mu\text{g L}^{-1}$, (std)), and Chl. A. ($\mu\text{g L}^{-1}$, (std)) measured in the epilimnion. The dose of LMB to each lake is shown in Table 3.

Lake	Place	Date	Additional Treatments	Area (ha)	Depth mean (m)	Alk (mmol L^{-1})	DOC (mg L^{-1})	TP _{pre} ($\mu\text{g L}^{-1}$)	TP _{post} ($\mu\text{g L}^{-1}$)	Chl. A _{pre} ($\mu\text{g L}^{-1}$)	Chl. A _{post} ($\mu\text{g L}^{-1}$)
Otterstedter See	DE	nov-06	Hypolimnetic withdrawal ^a	4.5	5.0	0.8	9.6	59 ¹	35(2) ¹¹	n/a	n/a
Silbersee ^b	DE	nov-06	Hypolimnetic withdrawal ^a	7.0	5.0	1.6	4.3	150 ²	158(4) ¹¹	n/a	n/a
Rauwbraken	NL	mar-08	Flocculent (PAC) ^{c, e}	2.6	8.8	0.4	4.7	133(143) ³	15 (13) ¹²	28 (85) ³	4 (6) ¹²
H. G. Eiland ^b	NL	apr-08		5.0	2.5	2.0	2.8	32 (26) ⁴	29 (26) ¹³	n/a	n/a
Kuil	NL	apr-09	Flocculent (FeCl_3) [*]	6.7	4.0	2.8	9.2	72 (126) ⁵	12 (6) ¹⁴	22 (28) ⁵	5 (3) ¹⁴
Blankensee	DE	dec-09		22.5	1.6	0.8	8.6	10 ⁶	n/a	38 ⁶	n/a
Behlendorfer See	DE	dec-09	None [*]	64.0	6.2	1.6	9.3	110 ⁷	n/a	26 ⁷	n/a
Eichbaumsee ^b	DE	nov-10	Flocculent (PAC) ^e	23.2	6.5	2.5	5.9	358 ⁸	91 ¹⁵	32 ⁸	28 ¹⁸
Mere Mere	UK	mar-13		15.8	2.8	1.3	14.4	77 ¹⁶	75 ¹⁷	16 ¹⁶	13 ¹⁷
Hatchmere	UK	mar-13		4.7	1.4	2.0	16.7	83 ¹⁶	73 ¹⁷	18 ¹⁶	32 ¹⁷

^aNowak (2006), ^bNowak (2008), ^cLüring and van Oosterhout (2013), ^dLüring and van Oosterhout (2012), ^ePAC (polyaluminumchloride), ^fSpears et al. (2013a) * Uneven distribution of LMB, all (Lake Behlendorfer) or majority (Lake Kuil) applied directly at deepest spot. ^aHypolimnetic withdrawal for four months in summer 2005 ⁺Hypolimnetic withdrawal for seven month in summer seasons between 2003 and 2005. In total 18 kg P was removed, ^bReplicate additions. ¹2005-2006, ²2006, ³2006-2007, ⁴2008-2010 (untreated lake area), ⁵2000-2008, ⁶2009, ⁷2008, ⁸2004-2010, ¹¹SRP measured at the time of our sampling campaign, ¹²2008-2014, ¹³2008-2010 (treated lake area), ¹⁴2009-2014, ¹⁵2011, ¹⁶mean of 12 months before application, ¹⁷mean of 12 months following application.

Table 2: The molar ratio in the HCl-fraction calculated from the accumulated concentrations (mmol m^{-2}) from a sequential extraction. The applied amount of La is calculated based on the dose of LMB and the lake area and the percentages recovery of TLa. Standard deviations are shown in brackets.

Lake	HCl La:P	La applied mmol m^{-2}	TLa Recovery %
Otterstedter	1.8(0)	79	87(1)
Silbersee	0.4(0)	99	146(1)
Rauwbraken	1.4(2)	228	195(2)
H. G. Eiland	4.5(1)	71	266(4)
Kuil	0.7(4)	201	142(8)
Blankensee	1.2(0)	95	95(1)
Behlendorfer	1.1(0)	186	60(2)
Eichbaumsee	0.9(2)	207	174(4)
Mere Mere	1.0(2)	164	296(2)
Hatchmere	1.6(2)	174	278(6)

Table 3. Pearson's correlation matrix. Number in brackets denotes the correlation value ($p < 0.05$).

	Res-La	T La	HCl-P
HCl-La	Otterstedter(0.84)		Silbersee (0.79)
	Silbersee (0.96)		Rauwbraken (0.99)
	Rauwbraken (0.99)		HG Eiland (0.85)
	HG Eiland (0.93)	Rauwbraken (1.0)	Kuil (0.99)
	Kuil (0.97)	Kuil (0.65)	Blankensee (0.97)
	Behlendorfer (0.76)	Blankensee (0.81)	Eichbaum (0.99)
	Eichbaum (0.93)	Behlendorfer (0.95)	Mere (0.99)
	Mere (0.89)	Eichbaum (0.96)	Hatchmere (0.87)
	Hatchmere (0.98)	Hatchmere (0.96)	

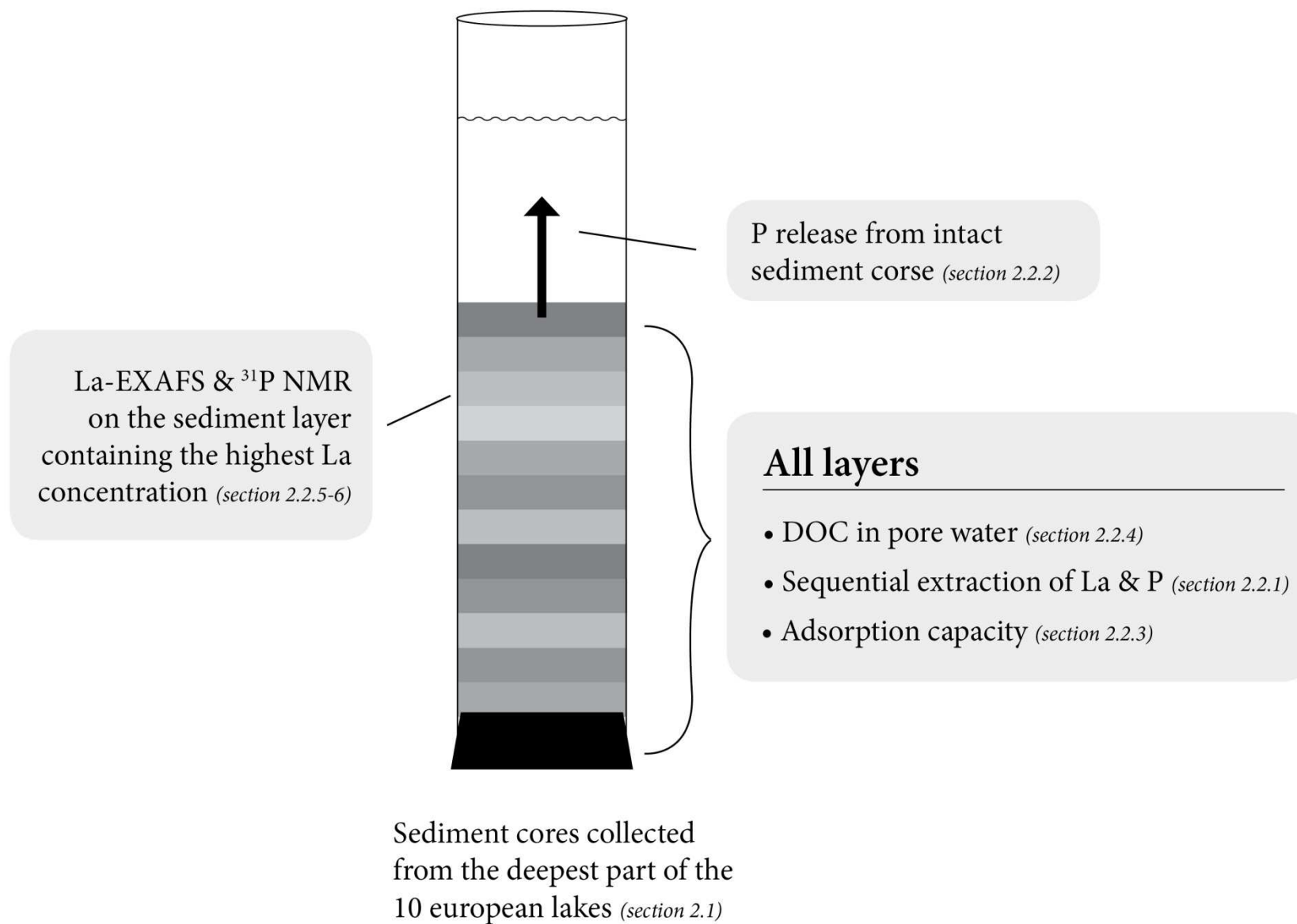
Table 4: SRP release and standard deviations from intact sediment cores collected in the ten LMB treated lakes

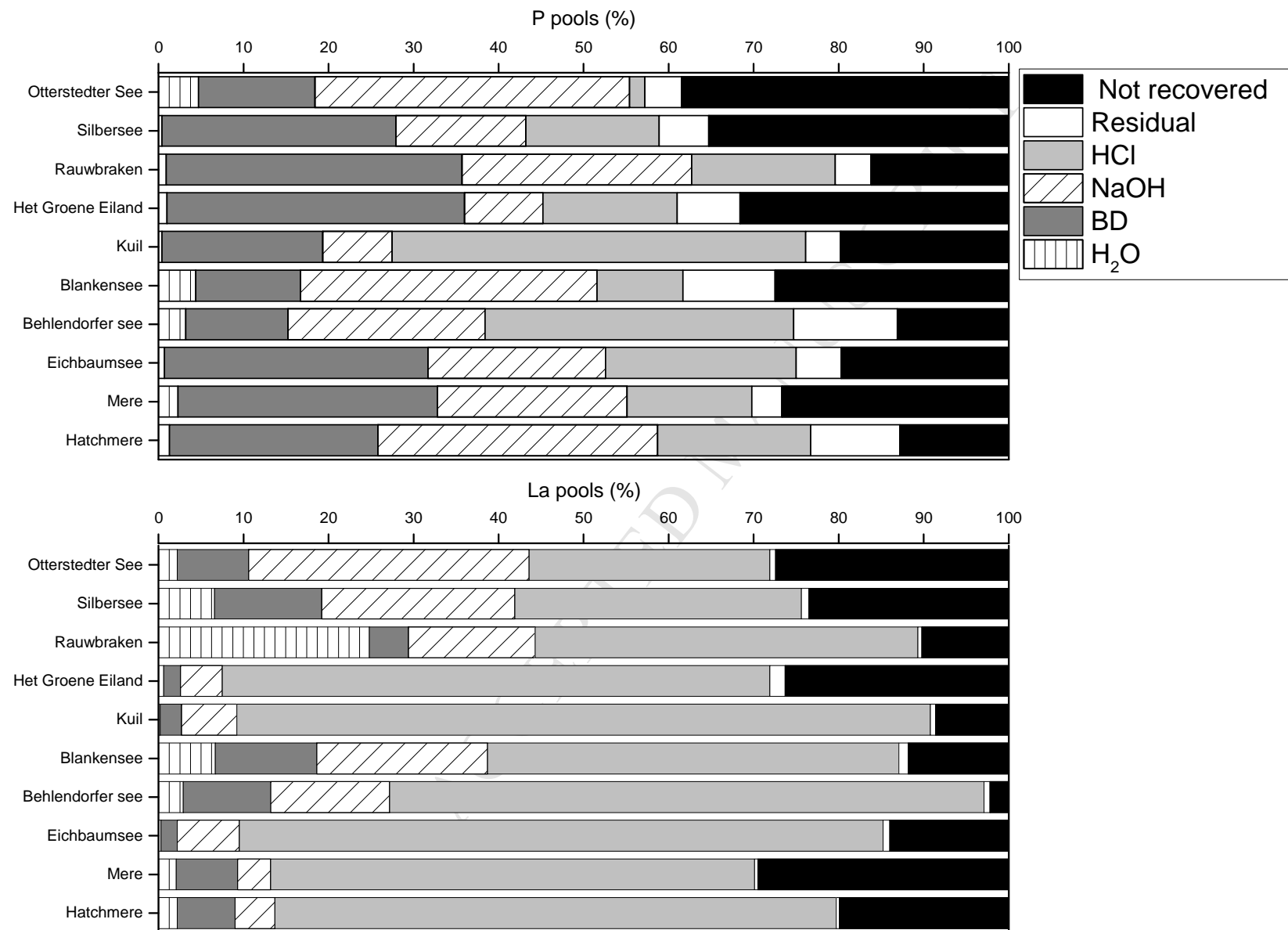
Lake	SRP Release (mg P·m ⁻² ·d ⁻¹)
Otterstedter	0.2 ± 4.1
Silbersee	0.1 ± 2.8
Rauwbraken	-0.7 ± 4.7
H. G. Eiland	10.8 ± 11.5
Kuil	0.3 ± 5.1
Blankensee	9.2 ± 4.6
Behlendorfer	1.1 ± 13.8
Eichbaumsee	-1.6 ± 6.0
Mere Mere	0.0 ± 1.4
Hatchmere	-0.2 ± 0.4

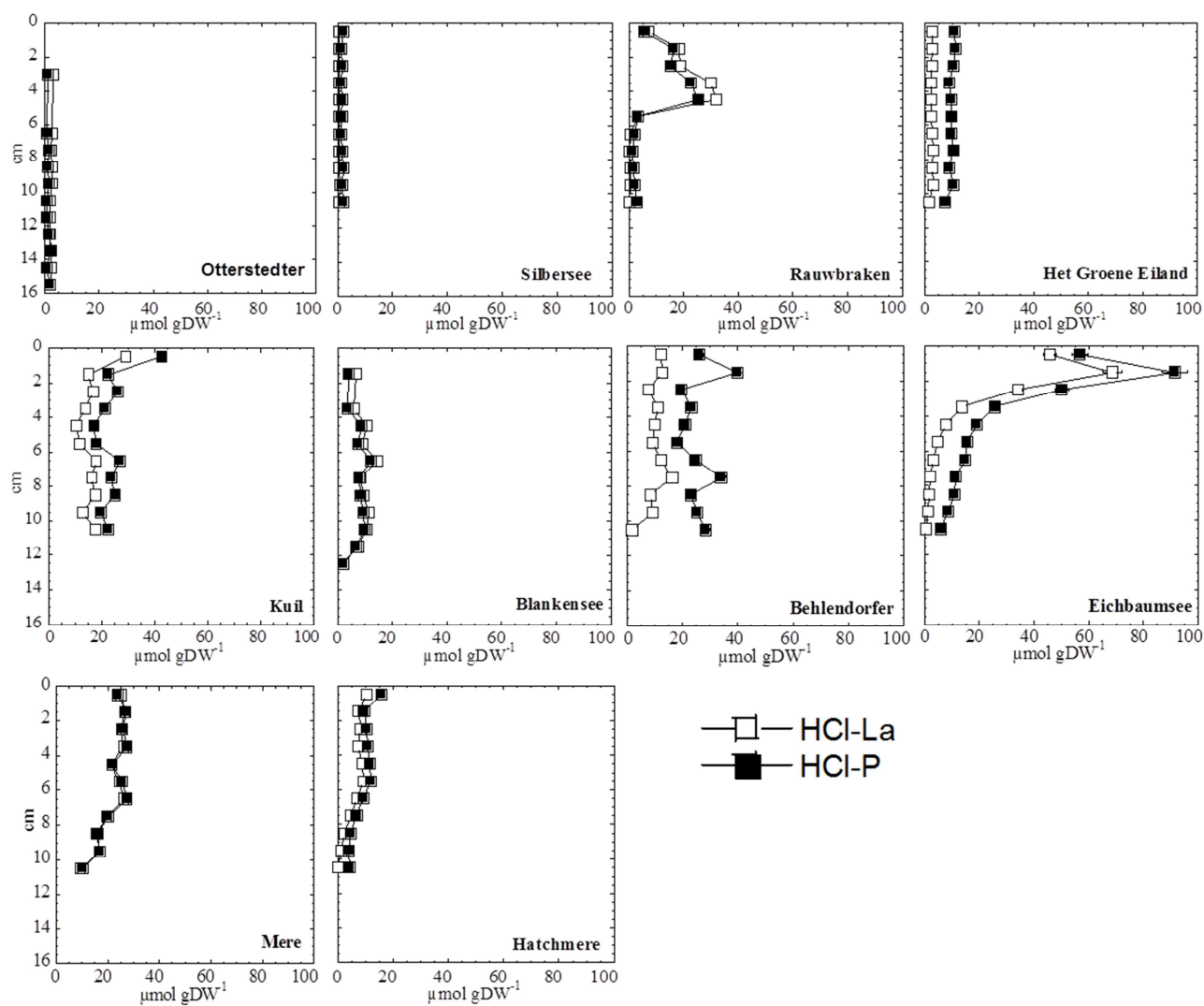
Table 5: The results from the ^{31}P NMR and EXAFS analyses. Standard deviations shown in brackets.

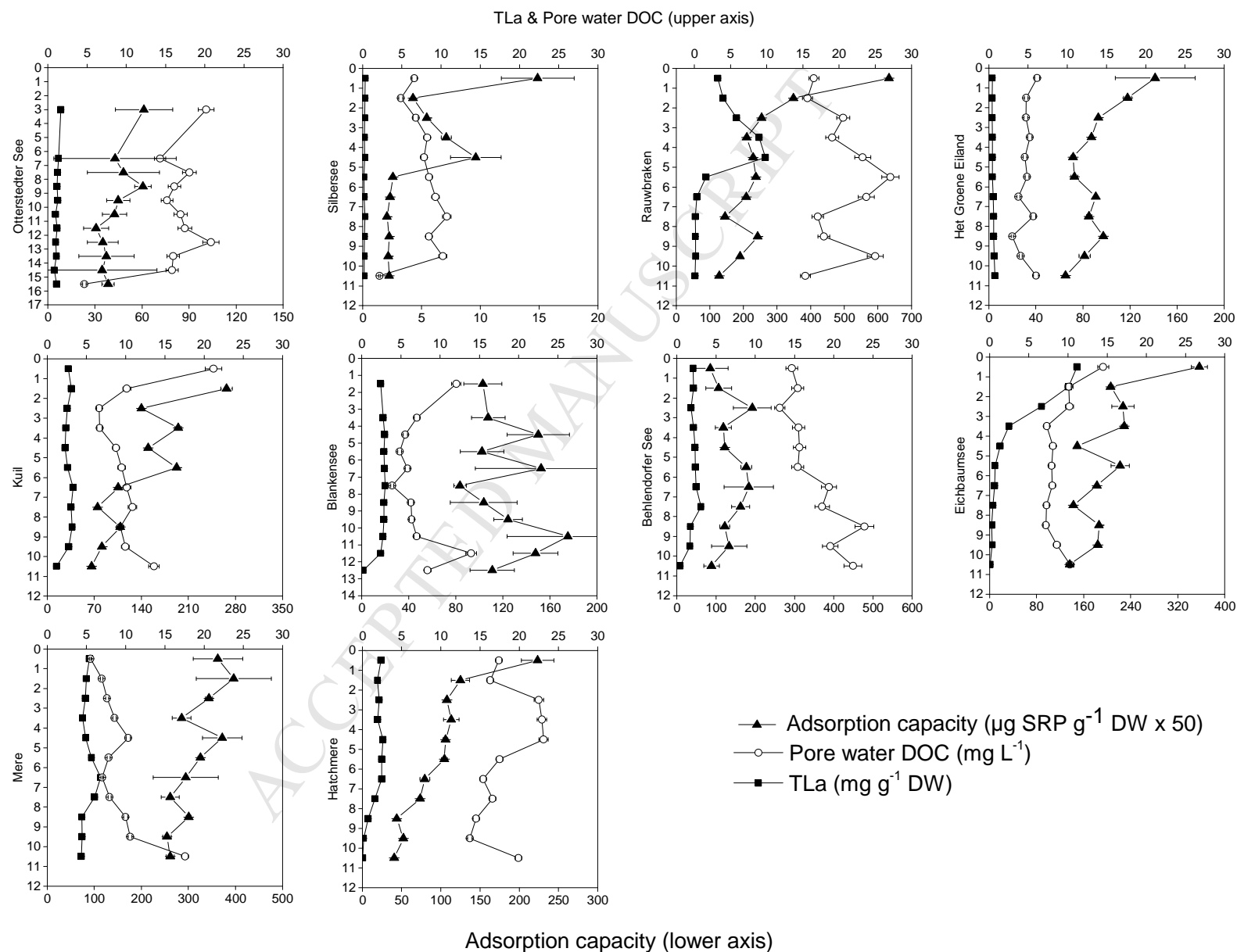
Lake	^{31}P NMR				EXAFS
	δ_{iso} (ppm) ^a	I (%) ^a	δ_{iso} (ppm) ^b	I (%) ^b	$d_{\text{La-O}}$ (Å)
Otterstedter See	-4.5(1)	62(2)	-11.5(4)	38(2) ^c	2.44(1)
Silbersee	-3.1(1)	56(4)	2.6(3)	44(4)	<i>n.d.</i>
De Rauwbraken 4-5	-3.4(2)	82(2)	2.0(9)	18(2)	2.49(1)
Het Groene Eiland	-3.9(5)	38(1)	1.9(2)	62(7)	<i>n.d.</i>
De Kuil	-3.5(3)	54(1)	2.0(4)	46(1)	2.47(1)
Blankensee	-3.5(1)	76(7)	2.1(2)	24(7)	2.56(1)
Behlendorfer See	-3.7(3)	52(8)	1.6(5)	48(7)	2.51(1)
Eichbaumsee	-3.2(1)	74(5)	2.4(1)	26(5)	2.48(1)
Mere	-3.4(1)	63(3)	1.9(1)	37(3)	2.41(1)
Hatchmere	-3.3 (1)	70(0)	2.5(1)	30(1)	2.46(1)

^a Chemical shifts assigned to PO_4^{3-} sequestered in Phoslock®.^b Chemical shifts assigned to hydroxyapatite in the sediment.^c Chemical shifts assigned to aluminium phosphates.









Highlights

- Soluble reactive P (SRP) was sequestered as rhabdophane in ten lanthanum modified bentonite (LMB) treated European lakes.
- SRP efflux from sediment in sediment cores was suppressed in 8 out of ten lakes at time of sampling.
- LMB was focused to the deepest areas of the lakes, and mixed more than ten cm into the sediment.
- Not all added La was involved in SRP binding.
- Confounding factors such as DOC could be responsible for the lower than expected La phosphate formation.