

Article (refereed) - postprint

Kipling, Richard P.; Bannink, André; Bellocchi, Gianni; Dalgaard, Tommy; Fox, Naomi J.; Hutchings, Nicholas J.; Kjeldsen, Chris; Lacetera, Nicola; Sinabell, Franz; Topp, Cairistiona F.E.; van Oijen, Marcel; Virkajärvi, Perttu; Scollan, Nigel D. 2016. **Modeling European ruminant production systems: facing the challenges of climate change.**

© 2016 Elsevier Ltd.

This manuscript version is made available under the CC-BY-NC-ND 4.0 license <http://creativecommons.org/licenses/by-nc-nd/4.0/>



This version available <http://nora.nerc.ac.uk/513709/>

NERC has developed NORA to enable users to access research outputs wholly or partially funded by NERC. Copyright and other rights for material on this site are retained by the rights owners. Users should read the terms and conditions of use of this material at <http://nora.nerc.ac.uk/policies.html#access>

NOTICE: this is the author's version of a work that was accepted for publication in *Agricultural Systems*. Changes resulting from the publishing process, such as peer review, editing, corrections, structural formatting, and other quality control mechanisms may not be reflected in this document. Changes may have been made to this work since it was submitted for publication. A definitive version was subsequently published in *Agricultural Systems* (2016), 147. 24-37. [10.1016/j.agry.2016.05.007](https://doi.org/10.1016/j.agry.2016.05.007)

www.elsevier.com/

Contact CEH NORA team at
noraceh@ceh.ac.uk

Modeling European ruminant production systems: facing the challenges of climate change

Authors: Kipling, Richard P.^{a*}, Bannink, André^b, , Bellocchi, Gianni^c, Dalgaard, Tommy^d, Fox, Naomi J.^e, Hutchings, Nicholas J^d, Kjeldsen, Chris^d, Lacetera, Nicola^f, Sinabell, Franz^g, Topp, Cairistiona F.E.^e, van Oijen, Marcel^h, Virkajärvi, Perttuⁱ and Scollan, Nigel D.^a

^aIBERS, Aberystwyth University, 1st Floor, Stapledon Building, Plas Gogerddan, Aberystwyth, Ceredigion, UK, SY23 3EE. Email: rpk@aber.ac.uk; ngs@aber.ac.uk

^bWageningen UR Livestock Research, P.O. Box 338, 6700 AH Wageningen, The Netherlands. Email: andre.bannink@wur.nl

^cUREP, INRA, 63000 Clermont-Ferrand, France. Email: gianni.bellocchi@clermont.inra.fr

^dDepartment of Agroecology, Aarhus University, Blichers Allé 20, P.O. Box 50. DK-8830 Tjele, Denmark. Email: nick.hutchings@agro.au.dk; tommy.dalgaard@agro.au.dk; chris.kjeldsen@agro.au.dk

^eSRUC, West Mains Road, Edinburgh, UK, EH9 3JG. Email: Naomi.Fox@sruc.ac.uk; Kairsty.Topp@sruc.ac.uk

^fDepartment of Agriculture and Forestry Science, University of Tuscia, Via San Camillo de Lellis, 01100 Viterbo, Italy. Email: nicgio@unitus.it

^gAustrian Institute of Economic Research (WIFO) Arsenal – Objekt 20, 1030 Vienna, Austria. Email: franz.sinabell@wifo.ac.at

^hCEH-Edinburgh, Bush Estate, Penicuik EH26 0QB, United Kingdom. Email: mvano@ceh.ac.uk

ⁱVihreä Teknologia, Luonnonvarakeskus (Luke), Halolantie 31 A, 71750 Maaninka, Finland. Email: perttu.virkajarvi@luke.fi

* corresponding author

25

26 **Abstract**

27 Ruminant production systems are important producers of food, support rural communities and
28 culture, and help to maintain a range of ecosystem services including the sequestering of carbon in
29 grassland soils. However, these systems also contribute significantly to climate change through
30 greenhouse gas (GHG) emissions, while intensification of production has driven biodiversity and
31 nutrient loss, and soil degradation. Modeling can offer insights into the complexity underlying the
32 relationships between climate change, management and policy choices, food production, and the
33 maintenance of ecosystem services. This paper 1) provides an overview of how ruminant systems
34 modeling supports the efforts of stakeholders and policymakers to predict, mitigate and adapt to
35 climate change and 2) provides ideas for enhancing modeling to fulfil this role. Many grassland
36 models can predict plant growth, yield and GHG emissions from mono-specific swards, but
37 modeling multi-species swards, grassland quality and the impact of management changes requires
38 further development. Current livestock models provide a good basis for predicting animal
39 production; linking these with models of animal health and disease is a priority. Farm-scale
40 modeling provides tools for policymakers to predict the emissions of GHG and other pollutants
41 from livestock farms, and to support the management decisions of farmers from environmental and
42 economic standpoints. Other models focus on how policy and associated management changes
43 affect a range of economic and environmental variables at regional, national and European scales.
44 Models at larger scales generally utilise more empirical approaches than those applied at animal,
45 field and farm-scales and include assumptions which may not be valid under climate change
46 conditions. It is therefore important to continue to develop more realistic representations of
47 processes in regional and global models, using the understanding gained from finer-scale modeling.
48 An iterative process of model development, in which lessons learnt from mechanistic models are

49 applied to develop ‘smart’ empirical modeling, may overcome the trade-off between complexity
50 and usability. Developing the modeling capacity to tackle the complex challenges related to climate
51 change, is reliant on closer links between modelers and experimental researchers, and also requires
52 knowledge-sharing and increasing technical compatibility across modeling disciplines. Stakeholder
53 engagement throughout the process of model development and application is vital for the creation
54 of relevant models, and important in reducing problems related to the interpretation of modeling
55 outcomes. Enabling modeling to meet the demands of policymakers and other stakeholders under
56 climate change will require collaboration within adequately-resourced, long-term inter-disciplinary
57 research networks.

58

59 **Keywords**

60 Food security, livestock systems, modeling, pastoral systems, policy support, ruminants

61

62 **1. Introduction**

63 The world’s livestock production systems are facing unprecedented challenges – the need to reduce
64 greenhouse gas (GHG) emissions, currently estimated to represent 15% of global anthropogenic
65 emissions (Ripple et al., 2014), to adapt to global climatic and socio-economic changes (Soussana,
66 2014; Thornton, 2010), to provide ecosystem services, and to meet the expected rapid increase in
67 demand for meat and dairy products resulting from changes in human diets in the developing world
68 (Tilman and Clark, 2014). In order to avoid significant environmental costs, these goals must be
69 reached through increased production efficiency to avoid further encroachment of agriculture into
70 pristine natural ecosystems (Popp et al., 2014).

71

72 Several major global and European reports have mapped the strategic research areas in which
73 progress is required to overcome the challenges to livestock production systems (ATF, 2013, 2014;
74 FACCE-JPI, 2012; Soussana, 2014). All highlight the need for research that takes account of
75 interactions between agricultural systems, between these systems and natural ecosystems, and
76 between strategic policy choices and on-farm management decisions.

77

78 Assessments of how climate change, policy, management, and socio-economic factors impact
79 livestock production, require an understanding of complex systems beyond that possible through
80 direct analysis of empirical data. In this respect, mathematical modeling has an essential role in the
81 process of developing production systems capable of overcoming the multi-faceted problems
82 described (Graux et al., 2013; Kipling et al., 2014). The aforementioned strategic research agendas
83 represent challenges that the livestock and grassland modeling community must address if it is to
84 play the role required of it by society (Scholten, 2015).

85

86 For modelers of ruminant production systems, the complexity of farm-scale interactions creates a
87 major challenge for the scaling up of ‘animal’ and ‘field’ scale modeling to the national, regional and
88 global levels most relevant for policy makers. A range of modeling approaches has been applied to
89 European ruminant livestock systems and their various components (Box 1) with a number of
90 technical reviews providing comprehensive comparisons of a range of models, for example
91 (Holzworth et al., 2015; Snow et al., 2014; Tedeschi et al., 2014).

92

93

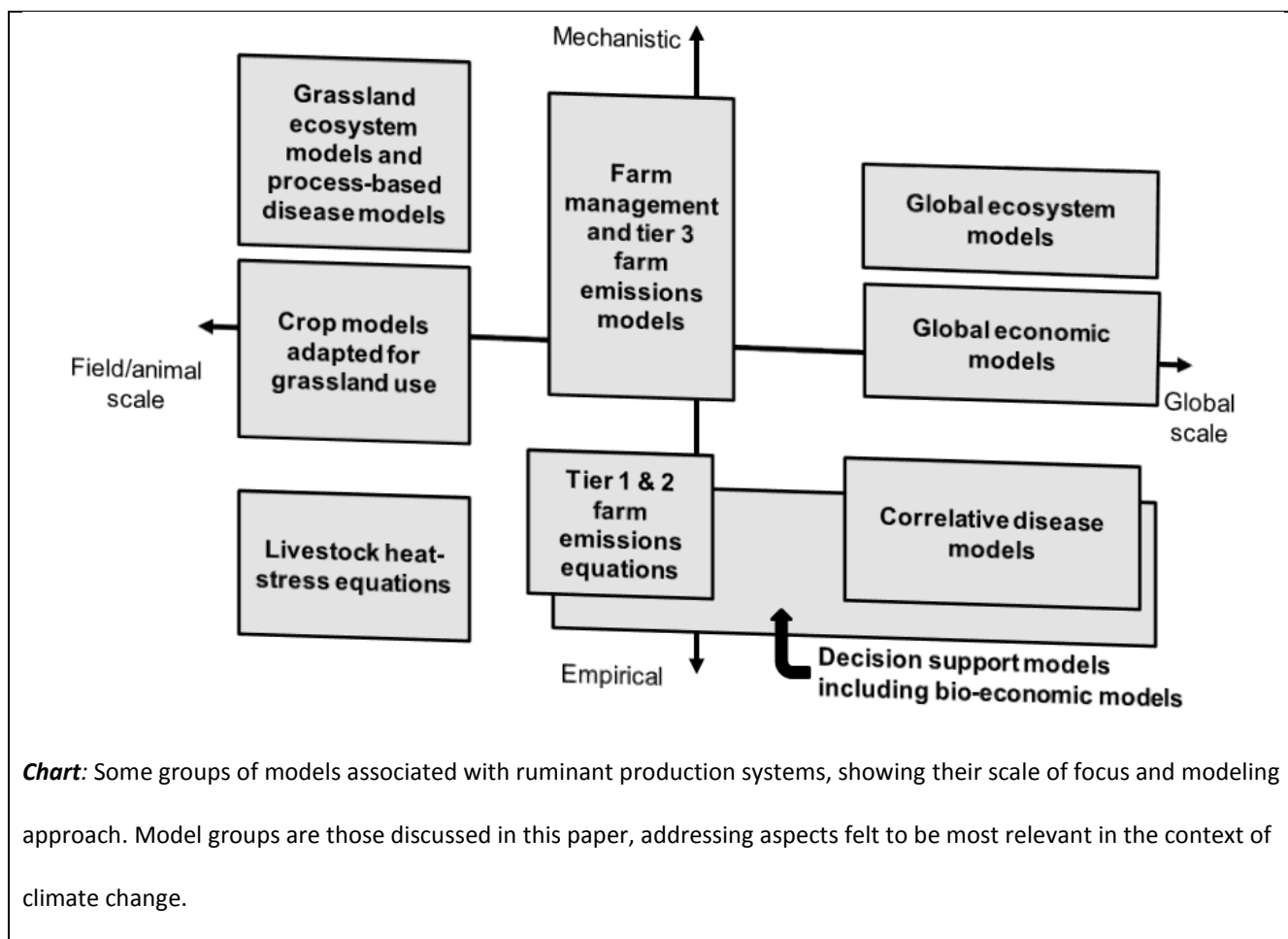
94

95 | **Box 1:** Description of technical aspects of agricultural models including the characteristics of the modeling areas
96 | described in this paper
97 |

Empirical and mechanistic modeling: Empirical models derive from fitting statistical functions to experimental response data. Their accuracy is dependent on the characteristics of the datasets used to define the modeled relationship. They can be used to predict new conditions as determined by changes in the variables considered. However, they cannot respond to changes which might affect the nature of the statistical relationships they are based on. Empirical models may therefore provide inaccurate predictions when the values of the modeled variables are beyond the range for which the relationship was tested. Mechanistic approaches model the underlying mechanisms that drive observed empirical relationships, and can therefore reveal and explain unexpected systemic responses to future change. However, they cannot predict changes arising from the effects of un-modeled processes, which may become relevant under altered systemic conditions. In some cases, the variables used to derive empirical models can incorporate mechanistic understanding, blurring the distinction between the two approaches. Models often use a mixture of empirical and mechanistic approaches to characterise different relationships, so that there is a continuum between relatively mechanistic and relatively empirical modeling.

Time and variation: Models can be dynamic, to investigate how systems change over time, or static (not considering time as a variable). They can be deterministic (giving unique predictions) or stochastic (including random variation and reporting the dispersion as well as the predicted value of output variables).

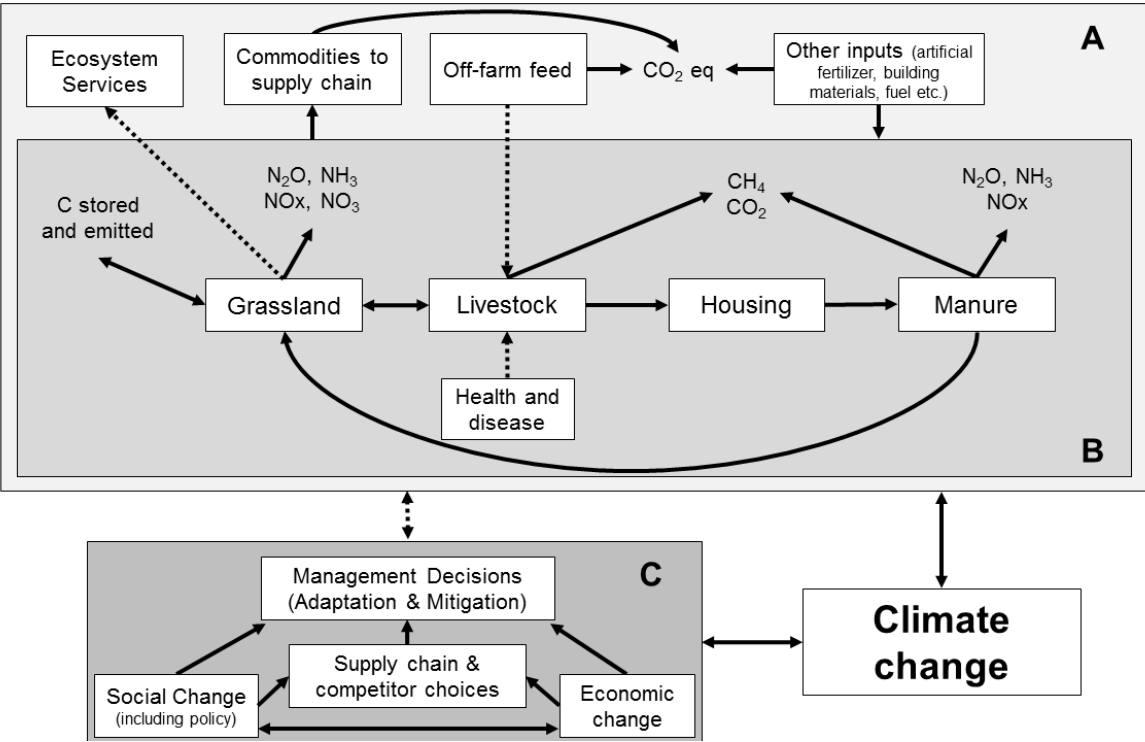
Scale and complexity: As scale increases so does systemic complexity, as the number of variables and interactions between them rises at an increasing rate. Using mechanistic models at increasing scales (from plot or animal upwards) therefore requires increasing effort (in terms of systemic understanding and computing power) and involves increasing uncertainty. At the same time, some processes average out at larger scales, and can be represented by simpler functions. These factors mean that more empirical approaches are used as the scale of the modeled system increases.



A recent review of modeling of grazed agricultural systems (Snow et al., 2014) highlighted the need for better modeling of extreme events, animal-mediated nutrient transfers, pests, weeds and gene-environment interactions. The present paper provides a strategic overview of ruminant production systems modeling in Europe in the context of climate change. The focus on Europe reflects the continent's large agricultural sector and its importation of agricultural products, which make it a major contributor to agricultural GHG emissions (Davis and Caldeira, 2010), while its recognition of the serious impacts of climate change make it a key location for research and innovation related to food security (Soussana et al., 2012a). The overview of ruminant production systems modeling presented here (Fig. 1) includes consideration of stakeholder engagement in the modeling process, and the role of economic modeling (at farm, regional and global scale). The purpose is: 1) to

110 provide an overview of how current ruminant systems modeling supports the efforts of
 111 stakeholders and policymakers to predict, mitigate, and adapt to climate change and 2) to provide
 112 ideas about how modeling resources can be enhanced to best meet these challenges.

113



114

115 **Fig. 1:** An overview of a ruminant production system in the context of modeling of how climate change is affected by
 116 and affects such systems. For clarity, this system does not include on-farm arable production. Key: A = physical system
 117 including off-farm inputs and outputs (emissions included in LCA); B = on-farm system (emissions included in farm-scale
 118 modeling); C = Impacts of changes in management and its drivers; Dashed lines = relationships requiring further
 119 development in models

120

121

122 In relation to climate change, models of ruminant systems can be divided into those that focus on
 123 the impacts of climate change on such systems (Section 2), and those that focus on emissions of
 124 GHGs from them (Section 3). At the regional and global levels, economic modeling seeks to gain an
 125 overview of both of these processes and the interactions between them, in order to inform policy

126 choices (Section 4), while engagement with stakeholders is essential to ensuring that modeling has
127 a positive real-world impact (Section 5). Section 6 considers how best to overcome the challenges
128 to the integration of these different aspects of modeling, and recommends some priorities for
129 action.

130

131 **2. Modeling the impacts of climate change on ruminant livestock systems**

132

133 Climate change is expected to have a range of impacts on ruminant production systems, including
134 the direct effects of changing conditions on grass and feed crop production (such as changing yields
135 and quality) and livestock health (such as increased heat stress) and indirectly, for example through
136 impacts on livestock pathogens, and pests affecting grasses and other crops. Section 2 explores
137 some of the main climate change impacts and the state of modeling in relation to each.

138

139 **2.1. Modeling livestock pathogens and disease**

140

141 Climate change has already affected patterns of livestock disease (Kenyon et al., 2009; Purse et al.,
142 2005; Wilson and Mellor, 2008), and further changes are predicted (Fox et al., 2015; 2011; van Dijk
143 et al., 2008). A variety of climatic factors influence pathogen survival and development, including
144 moisture, temperature and UV levels (Chaparro et al., 2011; O'Connor et al., 2006; Stromberg,
145 1997; van Dijk et al., 2009). These variables affect spatial distribution, parasite and disease
146 intensity, and seasonal patterns of infection (Fox et al., 2011). Climate change will not influence all
147 pathogens equally. Vector-borne parasites are especially sensitive to climate, as vector lifecycles
148 and vectorial capacity are strongly influenced by abiotic conditions (Purse et al., 2005; Wilson and
149 Mellor, 2008). Climate change is also having profound impacts on macro-parasites (Broughan and

150 Wall, 2007; Fox et al., 2011), as survival and development of their free-living stages are governed by
151 temperature and moisture availability. Despite potential for pathogen outbreaks to compromise
152 food security and animal welfare, there are few predictions of future disease risk in livestock (Fox et
153 al., 2012). In this context, modeling is a vital tool for understanding how climate change will affect
154 pathogen risk, supporting the development of effective prevention and control measures.

155
156 Predictive species distribution models are often based on correlative ecological niche models in
157 which species' environmental requirements are inferred from current geographic distributions
158 (Elith and Leathwick, 2009; Heikkinen et al., 2006; Pagel and Schurr, 2012). Insights into the biology
159 of parasite dynamics should be used to improve and parameterize these models, and to choose the
160 most proximal environmental predictors (Guisan and Thuiller, 2005). Correlative modeling has
161 already provided projections of future risk for livestock pathogens including vector borne Blue
162 Tongue Virus (Tatem et al., 2003) and liver fluke, which spends large parts of its lifecycle outside its
163 definitive host (Fox et al., 2011). A bottleneck for developing models for a broader range of species
164 is the limited availability of pathogen distribution data. Additionally, correlative models do not
165 contain underlying dynamical processes, rapidly accruing uncertainty when projected climate
166 change forces extrapolation (Fox et al., 2012). To overcome this limitation, and to identify potential
167 for qualitative shifts in system behaviour, a process-based mechanistic approach is needed.
168 Mechanistic models are based on detailed knowledge of host and pathogen physiology and attempt
169 to replicate underlying mechanisms that drive species' responses to environmental variables
170 (Robertson et al., 2003). As such models do not rely on empirical relationships between climate
171 variables that may alter with climate change, they are comparatively robust under spatio-temporal
172 extrapolation (Dormann, 2007; Hijmans and Graham, 2006) and can predict consequences of subtle
173 interactions between system components under climate influence. Fox et al., (2015) used a

174 process-based model to demonstrate that small temperature changes around critical thresholds
175 can drive sudden changes in nematode risk in grazing livestock. There is now a need to
176 parameterise such models for particular pathogens, and apply them to specific farming systems
177 under climate change projections.

178

179 At the farm level, husbandry has a dominant influence on disease transmission (Fox et al., 2013;
180 Smith et al., 2009); long term predictive models therefore need to incorporate the effects of
181 management responses to climate change. An optimal modeling approach is likely to combine
182 mechanistic processes and physiological thresholds with correlative bioclimatic modeling,
183 incorporating changes in livestock husbandry and disease control. Despite recent advances in
184 statistical methodologies, model-fitting and climate projections, progress remains limited by the
185 paucity of active surveillance data, and empirical data on physiological responses to climate
186 variables. By combining improved empirical data and refined models with a broad view of livestock
187 systems, robust projections of livestock disease risk can be developed.

188

189 **2.2. Modeling heat stress in cattle**

190

191 High and extreme temperatures, in combination with other factors such as humidity and solar
192 radiation, are known to cause heat stress in a range of domestic animals, with effects on
193 productivity, growth, development (Collier and Gebremedhin, 2015) and reproduction (de Rensis et
194 al., 2015). The Temperature Humidity Index (THI) has been widely used to explore these
195 relationships in livestock, and to model expected responses to climatic change (Gaughan and Hahn,
196 2010). THI has some recognized limitations, including the assumption that all animals respond to
197 thermal stressors in the same way, and a lack of consideration of other important variables

198 (including solar radiation, wind speed, duration of exposure) (Gaughan et al., 2012). Improved
199 indices have been proposed, including THI adjusted for wind speed and solar radiation, a number of
200 respiration rate indices and the heat load index (Gaughan et al., 2012). Whatever the index used,
201 climate change is expected to raise average temperatures and increase the frequency of
202 temperature extremes. Heatwaves are predicted to become more frequent, particularly in
203 Southern Europe and the Mediterranean, with expected decreases in relative humidity away from
204 the coasts unlikely to offset the impacts of increased temperature (Fischer and Schar, 2010). As a
205 result, increases are expected in the number of days when THI in Europe exceeds calculated
206 thresholds for heat stress in dairy cattle (Dunn et al., 2014; Signalini et al., 2013).

207

208 Mechanistic models have been developed to characterise heat flows and changes in body
209 temperature in cattle (Thompson et al., 2014) and thermal balance in pigs and poultry (Mitchell,
210 2006), while empirical equations are used to model the negative relationship between increases in
211 THI above calculated thresholds, dairy cow milk yield and milk composition (Bertocchi et al., 2014;
212 Bohmanova et al., 2007; Gorniak et al., 2014; Hammami et al., 2013; Hill and Wall, 2015) and dairy
213 and beef cattle mortality (Morignat et al., 2015; Vitali et al., 2009). Models are also used to test the
214 design of livestock housing in relation to airflow and temperature (Herbut and Angrecka, 2015) and
215 to model the temperature effects on animals of other physical variables such as bedding type
216 (Radoń et al., 2014).

217

218 Although the empirical modeling of thermal comfort zones and THI thresholds is valuable for
219 livestock management, empirical approaches cannot incorporate the whole range of factors that
220 modify livestock susceptibility to increasing THI, such as geographic location, production system,
221 breed, genotype, age, physiological and productive phase, acclimation state, presence and type of

cooling systems, and management (Bernabucci et al., 2010; Nardone et al., 2010) or interactions between these variables. For ruminants, mechanistic modeling of thermal balances and heat stress needs to be linked to models of productivity and growth, and scaled up to herd level, taking account of variation in individual growth and performance. The impacts of rising temperatures on livestock need to be characterised in regional and global modeling, to better understand the economic consequences of climate change related heat stress at a broader scale (see Section 4). In addition, more modeling is needed to explore the impact of heat stress on livestock water requirements(Howden and Turnpenny, 1998) , given that demand for water for crops is also likely to rise under climate change (Leclère et al., 2013), putting pressure on European water resources. There is a need to develop mechanistic models capable of identifying the most effective adaptation options in relation to heat stress (Lacetera et al., 2013) at farm- and policy-levels, from the exploration of genetic approaches (Collier and Gebremedhin, 2015) to systemic switches away from dairy cows towards more heat-tolerant livestock such as goats in southern Europe (Silanikove and Koluman, 2015).

236

237 **2.3. Modeling grassland productivity and nutritional value**

238

Climate change impacts on grasslands are expected to vary across Europe, with warmer temperatures and higher rainfall extending growing seasons in the north (Höglind et al., 2013) while the risk of drought is likely to increase in Mediterranean regions (van Oijen et al., 2014). Grassland productivity is known to be sensitive to temperature and water stress (Knapp et al., 2001) with impacts varying between different plant communities (Kreyling et al., 2008; Peterson et al., 1992).

244

245 Several types of model have been applied to grassland systems (Bellocchi et al., 2013); grassland-
246 specific models (Kochy, 2008; Ma et al., 2015; Wu et al., 2007) models originally developed for
247 crops and adapted to grasslands (Coucheney and Buis, 2015; Perego et al., 2013; Williams et al.,
248 2008), and plant functional type-based models (Chang et al., 2013; Dury and A Hambuckers, 2011;
249 Hidy et al., 2012; Waha et al., 2012). Previous modeling focussed on grassland productivity (Li et al.,
250 2011; Woodward, 2001), mainly characterising monospecific swards or simple mixtures (Blackburn
251 and Kothmann, 1989; Lazzarotto et al., 2009). Such models do not address the need for modeling of
252 more diverse plant communities (Duru et al., 2009). Although functional classifications can simplify
253 the characterisation of plant species (Cruz et al., 2002; Jouven et al., 2006) process-based
254 biogeochemical models such as PaSim (Ma et al., 2015) usually use an average vegetation when
255 simulating mixed swards, due to the challenges of modeling changes in botanical composition.

256

257 Although modeling of the impacts of climate change on yields from mono-specific grassland swards
258 is well developed (Graux et al., 2013; Vital et al., 2013), fewer models assess the impacts of climate
259 on nutritive value, which is vital with respect to animal production. Some models can simulate the
260 development of nutritive value in timothy on cut swards (Bonesmo and Belanger, 2002; Jégo et al.,
261 2013) and on pastures (Duru et al., 2010), and PaSim includes parameters relating to sward quality,
262 including variation in digestibility with plant age and between plant components (Ben Touhami et
263 al., 2013). However, in general the simulation of nutritive value is limited to species-specific
264 responses, with little modeling of how interactions between species affect sward quality responses
265 in multi-species grasslands. The characterisation of physiological and genetic adaptation of
266 grassland species to changing conditions also requires more attention from modelers.

267

268 In addition to simulating the impacts of climate change in southern Europe, grassland models need
269 to characterise changes in yield and nutritive value related to the expected prolongation of the
270 growing season in northern and high altitude grasslands. Adding 'winter' modules to process-based
271 models of grass growth offers one solution to this challenge. Such modules need to include the
272 effects of changing winter conditions on sward growth (Höglind et al., 2013; Jégo et al., 2014; Jing
273 et al., 2013) and to model the presence or absence of snow and the process of hardening and de-
274 hardening, which is particularly important for Scandinavian grasslands (Höglind et al., 2010;
275 Thorsen and Höglind, 2010a, b). Run-off of phosphorous from grasslands is also an issue of concern
276 in the context of higher predicted rainfall in northern Europe. A number of models characterise
277 phosphorous run-off (Benskin et al., 2014) but modeling of how this is affected by interactions
278 between changing weather conditions and management choices needs to be improved.

279

280 To support grassland-based agriculture under climate change, grassland models require improved
281 soil-water components, and need to be applicable to a wider range of species mixtures and
282 management types. The capacity of models to predict the impacts of climate change on both yields
283 and the nutritive value of forages needs to improve, in order to support policy choices and
284 management decisions aimed at optimizing these parameters (Höglind and Bonesmo, 2002; Jégo et
285 al., 2013; Jing et al., 2013). Lessons may be learnt from modeling developed for non-European
286 semi-arid grazing lands, for example relating to the impact of grazing on erosion (Bénié et al., 2005).
287 Integrated approaches including environmental and socio-economic aspects of grassland systems,
288 such as the Sustainability and Organic Livestock Model (SOL) (FAO, 2012) demonstrate potential
289 pathways for improving grassland modeling in the context of climate change.

290

291 **2.4. Modeling grassland biodiversity and interactions with productivity**

292

293 European grasslands are often hot-spots of biodiversity (Marriott et al., 2004) despite severe
294 declines in species-rich grassland habitats driven by agricultural intensification and land
295 abandonment (Henle et al., 2008). The development of the EU Biodiversity Strategy to 2020
296 exemplifies concern about the loss of biodiversity and related ecosystem services (Maes et al.,
297 2012) highlighting the importance of models that characterise the effects of agricultural practices
298 and climate change on grassland biodiversity (above and below ground and including plants,
299 invertebrates, birds and mammals).

300

301 Decision Support System (DSS) models seek to predict the impacts of policies (and related changes
302 in management practices) that target biodiversity conservation as an objective in itself. Recently,
303 these have included approaches which bridge the gap between detailed models of specific sites and
304 regional models that may overlook many important aspects of biodiversity (Johst et al., 2015;
305 Mouysset et al., 2014). In such models, management information and knowledge of the ecological
306 niches of different species or species groups are combined to predict the biodiversity impacts of
307 different strategies, and the economic costs associated with achieving more favourable
308 environmental outcomes (Johst et al., 2015; Mewes et al., 2015). Designed to characterize different
309 management strategies and conditions, they could potentially be adapted to include the impacts of
310 climate change on biodiversity (Johst et al., 2015; Mewes et al., 2015). Lee et al., (2010) addressed
311 climate change related issues directly, combining empirical models with projections of future CO₂
312 and nitrogen deposition to identify areas where grassland productivity may increase and
313 biodiversity decrease.

314

315 Bio-economic optimisation models have also been applied to investigate how policy changes and
316 subsequent management decisions could affect biodiversity (Mouysset et al., 2014; Schönhart et
317 al., 2011). This can be achieved by including biodiversity as a target in multi-objective models, by
318 assessing the impacts on biodiversity of choices made to meet other objectives, by including limits
319 to biodiversity damage as constraints, or by including agrobiodiversity (such as mixed cropping) in
320 management options (Allen et al., 2014). Nelson et al., (2009) used a spatially explicit model of land
321 use change in Oregon (USA) to demonstrate a positive relationship between biodiversity and
322 ecosystem services, and to show how a trade-off between these characteristics and commodity
323 production could be alleviated using payments for carbon sequestration. This type of model can be
324 applied to increase understanding of how management choices relating to climate change
325 mitigation and adaptation impact biodiversity as well as productivity.

326

327 While the aforementioned models consider trade-offs between production and biodiversity treated
328 as a goal in itself, biodiversity can also be viewed in terms of its contribution to productivity. This is
329 the context in which (plant) biodiversity is considered in the grassland models described in Section
330 2.3. The positive relationship between biodiversity and a range of ecosystem services (Isbell et al.,
331 2011; Oliver et al., 2015) provides a framework for a more ‘holistic’ quantification of the value of
332 biodiversity, beyond its direct relationship with productivity. Modeling grassland biodiversity under
333 different managements and environmental conditions requires a formalization of the role of
334 mechanisms of plant species coexistence (Chesson, 2000), and their impacts on community
335 structure (HilleRisLambers et al., 2012). Some mechanistic models of plant community dynamics
336 include the explicit simulation of plant growth, development, and competition among species
337 (Soussana et al., 2012b) including developmental plasticity in plant morphology arising from
338 interaction with neighbours (Maire et al., 2013). Studies of biodiversity in permanent grasslands

339 have often focused on this sub-plot scale, but do not consider how the landscape context affects
340 biodiversity (Zobel, 2015). This would require comparative studies of local communities along
341 broad-scale environmental gradients and in different biogeographic regions (Lessard et al., 2012).
342 At this larger scale, detailed plant competition models are not feasible, being complex and difficult
343 to initialize and parameterize. This explains the simplified treatment of these processes in larger
344 scale models (see Section 2.3) achieved, for example, by identifying a main plant species and
345 representing the others implicitly as a single competing species (Soussana et al., 2012b).

346

347 Principles have been developed for bridging the gap from small-scale mechanistic modeling to
348 whole community approaches (Confalonieri, 2014), and there are opportunities to learn from
349 modeling of crop systems (Balbi et al., 2015) and from techniques applied in other modeling
350 disciplines. Tixier et al., (2013) consider the use of ecological network modeling approaches to
351 enable multi-scale explorations of the impacts of environmental and management change on
352 biodiversity and productivity. Examples include the use of linked crop and food web models to
353 quantify feedbacks between crop management and pest-predator interactions, thus addressing
354 trophic relationships which are often overlooked (Tixier et al., 2013).

355

356 The modeling of grassland biodiversity can help to capture important non-commodified benefits of
357 livestock systems. Ignoring such benefits can lead to sub-optimal policy and management decisions
358 (Meier et al., 2015). Given the pressure to increase agricultural production and efficiency under
359 climate change, ensuring that biodiversity impacts are incorporated into models used to advise
360 decision-makers is vital. To achieve this with an increasing level of sophistication will require new
361 research and empirical data, particularly in poorly understood but highly important aspects of
362 biodiversity, such as its role in soil dynamics (Lemaire et al., 2005). Modeling complex multi-scale

363 agri-ecosystems can reveal hidden relationships and improve policy and management choices
364 (Allen et al., 2014; Tixier et al., 2013). In the context of climate change, and its potential impacts on
365 ecosystem services, this capability is essential.

366

367 **3. Modeling GHG emissions from ruminant systems**

368

369 **3.1. Farm-scale GHG emissions**

370

371 On-farm GHG emissions are most often modeled using the IPCC (2006) methodology, in which
372 emissions factors are defined according to ascending levels of detail (Tiers 1, 2 and 3). Tiers 1 and 2
373 use empirical emission factors, standardised across countries (Tier 1) or using country-specific
374 variables which better represent aspects of farming technology (Tier 2). Tier 3 models usually
375 represent a change in approach from empirical to mechanistic modeling. For the construction of
376 emission inventories, Tier 2 approaches are adequate, while for on-farm purposes the data
377 demands of complex Tier 3 type models make simpler approaches more useable. However, the
378 applicability of empirical Tier 1 and 2 approaches is limited by the data from which they were
379 derived. For the estimation of emissions factors and how changes in management affect them,
380 more detailed Tier 3 type modelling is required. The main on-farm sources of GHGs from ruminant
381 production systems are emissions of CH₄ from enteric fermentation and from manure, losses of
382 NO₃, NH₃ and N₂O from manure management and application, and from housing, and N₂O
383 emissions from grasslands and other soils (Gerber et al., 2013).

384

385

386 While Tier 2 approaches to predicting enteric CH₄ emissions ignore digestive and fermentative
387 processes, some models allow the assumption of a fixed CH₄ emission per unit of gross energy
388 intake to be replaced with predictions that vary with dietary characteristics such as digestibility
389 (Graux et al., 2011) or diet composition (Schils et al., 2007). More mechanistic approaches including
390 an integrated assessment of digestive and fermentative aspects of enteric CH₄ emissions provide a
391 more detailed analysis for a wider range of conditions (Bannink et al., 2011). Predictions may
392 include effects on nitrogen utilisation and excreted nitrogen compounds as a source of GHG
393 emissions (Dijkstra et al., 2011).

394

395 Since emissions from one link in the manure management chain (e.g. housing) reduce the source
396 strength in subsequent links (e.g. storage), predicting responses to changes such as the
397 implementation of mitigation strategies requires the use of models based on mass-conservation
398 principles (Sommer et al., 2009). Current Tier 3 type modelling of CH₄ emissions from manure
399 incorporates the non-linear effects of management variables (type and quantity of organic matter
400 inputs to the manure, manure storage type, duration and temperature) (Li et al., 2012; Sommer et
401 al., 2009). However, although there are complex models of anaerobic slurry digestion (Batstone et
402 al., 2002) – an important mitigation option (Weiske et al., 2006) –, it is not generally incorporated
403 in farm-scale models.. Modelling of this process at farm-scale should include the leakage of CH₄
404 which can significantly reduce the offset of GHG emissions (Miranda et al., 2015). The main sources
405 of NH₃ emissions from manure management are animal housing, manure storage and applications
406 to land. In addition to factors affecting CH₄ emissions, NH₃ emissions are dependent on the air
407 temperature and ventilation of housing and the weather conditions during manure application.
408 These factors can be mediated by management changes (e.g. acidification of slurry, anaerobic
409 digestion, covering manure storage, and the use of injection equipment to apply slurry to land). The

410 modelling method recommended in the Air Pollutant Emission Inventory Guidebook (EEA, 2013)
411 improves on IPCC Tier 1 and 2 approaches by separately recognising housing as an NH₃ emissions
412 source. This makes it easier to assess the efficacy of mitigation options and to synthesize empirical
413 data, as both often focus on individual emissions sources. Tier 3 approaches, such as that of Rotz et
414 al. (2014) (based on the Integrated Farm System Model) enable a more nuanced investigation of
415 the effect of manure management on NH₃ emissions, which is particularly useful when assessing
416 relative sensitivity to climatic variables and interactions with other pollutant emissions. Nutrients in
417 manure originate primarily from animal excreta, so are affected by the quantity and quality of the
418 feed ration. Estimating feed intake and quality for grazing animals remains a challenge for modeling
419 NH₃ emissions.

420

421 Mechanistic (Tier 3 type) models of N₂O emissions from manure and soil (Li et al., 2012) are
422 available, however, some aspects (such as parameterizing and predicting oxygen deficit in soil when
423 require further improvement. N₂O emissions also arise from leaching of NO₃ from pastures, and
424 this process has been modeled from the microcosm to the catchment-area scale (Cannavo et al.,
425 2008). The approach of Cichota et al., (2013) tackles the complex spatial element of NO₃ leaching
426 from urine patches, but further efforts are needed to represent the effect of different management
427 options on nitrogen dynamics, including interactions with soil variables and weather conditions.

428

429 Across all areas of GHG emissions modeling, better model characterisation of interactions between
430 different components of ruminant systems are required, in order to meet the need for more
431 robust, flexible farm-scale modeling of strategies to mitigate GHG emissions and adapt to climate
432 change. One example is the need to better incorporate the impacts of heat stress and animal
433 disease (Sections 2.1 and 2.2) into farm-scale models of GHG emissions. More focus is required on

the simultaneous modelling of the effect of management on carbon, nitrogen and phosphorus losses as exemplified by Ryals et al. (2015). This would allow the multiple pollutant cost effectiveness of mitigation measures to be assessed (Eory et al., 2013) (taking into account the impacts of mitigation measures targeting one GHG source on the emissions of other pollutants).

3.2. Modeling carbon sequestration in grassland soils

Grasslands managed for ruminant production store and sequester large amounts of carbon; in Europe, modeling studies have estimated that there are currently 5.5 Gt of soil carbon stored in the top 30cm of grassland soils (Lugato et al., 2014) giving grassland carbon sequestration a potentially major role in climate change mitigation (Glaesner et al., 2014). The importance of soil carbon to soil quality is also being recognised (Lugato et al., 2014) leading to increased interest in modeling the effect of agricultural management on soil carbon stocks. Modeling of this positive impact of grassland-based ruminant production is therefore vital to understanding the interactions between mitigation and adaptation strategies, to improving production efficiency, and to viewing farms in the context of 'Climate Smart Landscapes' (Scherr et al., 2012).

The IPCC (2006) have identified Tier 3 modeling as having the greatest potential for understanding the effect of agricultural management and climatic and soil conditions on soil carbon. These models could be applied to improve the current Marginal Abatement Cost Curve analyses used to identify cost-effective measures for reducing GHG emissions, which often make a range of assumptions in relation to soil carbon (Leip et al., 2010; Nayak et al., 2015). They may also provide uncertainties associated with mitigation strategies and their interaction with climatic factors, nitrogen cycles and management practices. Tier 3 models used range from those requiring the user to define the

458 monthly input of plant residues, such as RothC (Coleman and Jenkinson, 1996) to those describing
459 agricultural production in as much detail as soil processes, such as SPACSYS (Wu et al., 2007) and
460 PaSim (Ma et al., 2015). There are also dynamic deterministic models of soil processes, such as
461 DNDC (Li et al., 1992) and DailyDayCent (Parton et al., 1998), which represent crop growth using
462 empirical functions. Many of the models can be applied to a range of plant species (Yagasaki and
463 Shirato, 2013) and are typically verified at a small number of sites, where detailed data can be
464 readily obtained (El-Maayar and Sonnentag, 2009; Yagasaki and Shirato, 2014).

465

466 One of the main objectives of soil carbon modeling is to assess the effects of management and
467 climate change across management systems and pedo-climatic zones. For this purpose, Tier 3
468 models are currently being run at regional, national, continental and global scales (Gottschalk et al.,
469 2012; Lugato et al., 2014). The DNDC model has also been coupled to CAPRI to provide predictions
470 on soil carbon at the European scale (Britz and Leip, 2009). However, the analysis was limited by
471 the emissions factor for carbon sequestration embedded in CAPRI, which assumes continual carbon
472 sequestration by grasslands (Soussana et al., 2007; 2010).

473

474 The assumptions used in CAPRI highlight how differences in model design, and in the level of detail
475 at which processes are characterised, will have an impact on the predictions produced. In order to
476 understand the range of possible results predicted by models, ensemble modeling may be used
477 (Robertson et al., 2015; Smith et al., 1997; van Oijen et al., 2014). However, to reduce differences in
478 the outcomes of current modeling of carbon and nitrogen cycles, model algorithms and structure
479 also need to be improved in order to better characterise physical and biophysical processes (Lu and
480 Tian, 2013; Tian et al., 2011). Particular challenges surround the initialization of such models,
481 including a lack of information about the initial state of carbon and nitrogen pools for particular

482 sites (limited by measuring techniques and the detailed data and parameterisation required) (Hill,
483 2003) and the need to improve methods such as 'spin-up' simulations to overcome these practical
484 limitations (Lardy et al., 2011). The sensitivity of soil carbon and nitrogen stocks and GHG emissions
485 to climatic changes demands model based integrated assessment approaches (Li et al., 1994).
486 Properly validated process-based biogeochemical models incorporating coupled carbon-nitrogen
487 cycling can be effective tools for examining the magnitude and spatial-temporal patterns of carbon
488 and nitrogen fluxes. However, the development and testing of such models will require more
489 effective collection, collation and sharing of high quality experimental data (del Prado et al., 2013;
490 Smith et al., 2002).

491

492 3.3. Environmental impacts beyond the farm

493

494 The impacts of livestock production extends far beyond the farm, including local impacts on
495 surrounding ecosystems and wider impacts related to the production and transport of purchased
496 inputs. The modeling of on-farm emissions supports the identification of mitigation strategies that
497 are efficient at farm level. However, approaches (such as IPCC methodologies) which do not take
498 into account off-farm environmental impacts, can risk favouring systems and strategies that
499 transfer emissions to other locations, rather than reducing them (O'Brien et al., 2012). The Global
500 livestock environmental assessment model (GLEAM) applies a static process-based modelling
501 approach to assess GHG emissions associated with meat and dairy products, incorporating both on-
502 and off-farm emission sources (Opio et al., 2013). GLEAM uses Tier 2 equations and regional scale
503 data to capture the impacts of varying local conditions not revealed by global or national average
504 data (FAO, 2016). Models such as GLEAM that integrate simulation modeling and Life Cycle analysis
505 (LCA) approaches, offer modeling solutions that make environmental sense at the global as well as

the local scale (de Boer et al., 2011). The development of more holistic LCA methodologies (Bruckner et al., 2015; Huysveld et al., 2015) and the exploration of new LCA applications, for example as a farm decision support (DSS) tool (Meul et al., 2014) may present further opportunities to combine farm-scale modeling and LCA approaches. Farm-scale modelers share many of the challenges recognised in LCA, such as the need to increase standards and consistency of data and assumptions (Eshel et al., 2015) and to ensure that users correctly interpret the outcomes of studies (Cederberg et al., 2013; Meul et al., 2014).

513

514 **4. Regional and global economic modeling of livestock systems**

515

The development of economic models of livestock systems, including modules that balance and optimise animal diets in terms of cost, has been driven by the high share of livestock products in EU agricultural outputs, with animal production accounting for 42% of EU-28 agricultural output (Marquer et al., 2014), as well as by the high cost of feed. At global and regional level, models of agriculture and trade are used to explore how livestock production may alter in response to the impacts of climate change on the economics of production (Audsley et al., 2015; Havlík et al., 2014). This may include the effects of technological change, population growth (Schneider et al., 2011), the consequences of various assumptions about land availability (Schmitz et al., 2014), and the impact of changes in human diet (Bajzelj et al., 2014). Modeling is also used to explore the regional and global consequences of different approaches to climate change mitigation, in order to identify optimal solutions (Havlík et al., 2014).

527

Results from recent modeling of European agriculture suggest that socio-economic factors will have a greater impact than climate change on land use, production systems and their outputs (Audsley et

530 al., 2006; Leclère et al., 2013). However, with respect to ruminant production systems, most
531 regional and global models only take into account indirect climate change impacts, arising from
532 changes in crop yields and prices. Aspects not currently addressed include, the effects of increased
533 and extreme temperatures on livestock health and production, changes in pathogen spread and
534 abundance, changes in grassland yield, changes in crop and grassland nutritional quality,
535 competition for water resources and the impact of adaptation strategies (from animal genetics to
536 changing management choices). Work in these areas is developing; Chang et al., (2015) modeled
537 changes in European grassland productivity between 1961 and 2010, while Schönhart and Nadeem
538 (2015) used empirical relationships between THI and animal health to estimate the costs of climate
539 change impacts on dairy cow productivity in Austria. Other aspects, such as the non-commodified
540 benefits of ruminant systems (Section 2.4) are often overlooked. Policies affect individual farmers
541 and their choices, making exploration of the impacts of farm-level decisions valuable for the
542 assessment of policy and mitigation strategies (Eory et al., 2014). Leclère et al., (2013)
543 demonstrated how autonomous farm-scale decision making could be incorporated into regional
544 modeling. However, their characterisation of livestock systems focussed only on impacts of climate
545 change stemming from changes in crop prices and yield. Achieving a fuller representation of
546 livestock systems in regional and global economic modeling, by increasing the number of variables
547 considered, and by strengthening the basis of assumptions, should therefore be a priority.

548

549 In the context of the previous discussion, modeling of climate change impacts on livestock
550 production still remains highly uncertain. Developing a range of consistent future scenarios would
551 improve model comparability, and might allow more factors to be incorporated into modeling. The
552 development of such scenarios has begun (Antle et al., 2015) however, comparisons of global
553 economic models within the Agricultural Model Intercomparison and Improvement Project (AgMIP)

554 (<http://www.agmip.org>) (von Lampe et al., 2014) revealed wide inter-model variation in predictions
555 even when models used identical future scenarios (Nelson et al., 2014; Valin et al., 2014). Although
556 the uncertainty in such predictions is normal in the field of economics, it is great compared to that
557 usually encountered in the natural sciences. The problem of modeling uncertainty has been tackled
558 in climate and crop modeling using model ensembles (Martre et al., 2015) but for economic
559 modeling, other improvements are needed before this approach can be considered. Models
560 developed to make predictions about relatively stable economic environments need to be
561 evaluated to understand if they are adequate for characterising the periods of high socio-economic
562 uncertainty expected to accompany climate change, including developing a better understanding of
563 the parameters driving empirically modeled relationships. Improved transparency and sharing of
564 methods is required for such model evaluation and improvement to be effective. In addition to
565 improving existing regional scale economic models, new models are needed to adequately analyse
566 complex dynamic processes and uncertainty; dynamic stochastic general equilibrium models, which
567 could be useful in this context, are so far only applied to financial market analyses.

568

569

570 **5. Stakeholders and modeling**

571

572 Engagement between agricultural stakeholders and modelers has long been recognised as vital to
573 developing models that can support effective farm- and policy-level decision making (Voinov and
574 Bousquet, 2010), with engagement processes involving the development of modeling tools
575 (participatory modeling) or the application of existing models to solve a problem. Different
576 approaches to stakeholder engagement in the context of agricultural systems have been defined
577 (Colvin et al., 2014; Neef and Neubert, 2011). Martin et al (2013) identified two types of approach

578 to farm system design initiatives that make use of modeling: 1) optimisation approaches and 2)
579 participation and simulation-based approaches. These types of stakeholder engagement are
580 consistent with descriptions of 'hard' and 'soft' system approaches (Matthews et al., 2011; van
581 Paassen et al., 2007). Optimisation or hard system approaches are positivist; the problem to be
582 addressed is quickly identified and is not contested, system boundaries are identified, and scientific
583 data are used to generate a range of solutions, using modeling tools to explore these options
584 (Martin et al., 2013). Stakeholders are engaged most in the process of understanding system
585 parameters, processes and inputs and outputs, but rarely in defining the problem or evaluating
586 solutions. In contrast, participatory or 'soft' system approaches emphasise the need to explore
587 stakeholder perceptions in order to identify problems and potential solutions, in a process of
588 collaborative or collegiate engagement. This goes beyond the contractual and consultative levels of
589 participation (Barreteau et al., 2010) more common in optimisation approaches. Processes are
590 based on mutual learning, from which solutions can emerge through iterative and reflective
591 relationships between stakeholders and researchers (Colvin et al., 2014; Martin et al., 2013). This
592 reflects the fact that, in addition to being learning tools, models can play an important role in
593 creating a community from disparate groups of stakeholders, and in putting issues onto the political
594 agenda (Sterk et al., 2011). In a wider context, these categories relate to the knowledge production
595 practices identified by Rodela et al., (2012) which range from 'positivist truth-seeking' (in which the
596 scientist has the role of a neutral outsider) to 'post-normal searches for negotiated agreement' (in
597 which the scientist is an advocate and participant in the process).

598

599 Challenges for participatory approaches include the time and effort required by stakeholders and
600 researchers to engage fully in mutual learning, which can lead to 'participation fatigue' (Neef and
601 Neubert, 2011) and the difficulty of generalising from tailor-made solutions to inform policy level

602 decision making at a larger scale (Colvin et al., 2014). Van Latesteijn (1999) illustrated the challenge
603 of relating small-scale, deep scientific findings to the large scale, wide and shallow outlook of
604 policymakers, with scientists required to present more simple and convincing ‘facts’ about the
605 future. Another challenges is that processes including stakeholders often arrive at ‘exploitative
606 innovation’ solutions, which use existing knowledge to adjust current systems, rather than
607 ‘explorative innovation’ solutions that facilitate novel changes (Martin et al., 2013). The bottom-up
608 way in which explorative innovations emerge can challenge existing frameworks, and as a result
609 may face institutional barriers to implementation (Colvin et al., 2014). However, these types of
610 innovation are important in adapting agricultural production systems to climate change conditions
611 (Martin et al., 2013).

612

613 In order to develop and best utilise modeling tools to support farm- and policy-level decision-
614 making in the context of climate change, it will be essential for modelers to work with social
615 scientists to identify and apply effective approaches to stakeholder engagement, integrating many
616 knowledge forms and perspective (Rodela et al., 2012). If existing models are to be available for
617 application to real-world problems, they need to be open to modification, ‘tested, wrapped,
618 documented and archived’ (Voinov and Bousquet, 2010). A range of recent work contributes to
619 building the modeling capacity required to support effective decision making in relation to climate
620 change adaptation and mitigation in livestock production systems. This includes, successful trans-
621 disciplinary approaches to supporting agricultural systems vulnerable to climate change (van
622 Paassen et al., 2007) and deliberative approaches to model evaluation (Bellocchi et al., 2015).

623

624 **6. Synthesis**

625

626 The preceding sections demonstrate the richness and complexity of modeling relating to European
627 ruminant production systems, with models applied at all scales to support stakeholders facing the
628 challenges of climate change (Table 1). Ruminant systems are multi-faceted, with each component
629 interacting with others, and (singly and as part of the wider systemic whole) interacting with other
630 biophysical, economic and social systems and processes. A number of broad challenges to the
631 modeling of ruminant systems in the context of climate change have been identified here (Table 1).

632

633 **Table 1:** Areas of ruminant systems modeling covered in this paper, their current applications and broad challenges for
634 improvement in relation to climate change

Modeling topic	Current applications	Some broad Challenges
Farm-scale emissions	DSS at farm level, contributions to national emissions inventories, assessing impacts of policy	Need for more Tier 3 type modeling to improve understanding of systemic interactions, to validate empirical (Tier 1 & 2 type) relationships and to incorporate adaptation and mitigation strategies and impacts of impaired animal health
carbon sequestration	Contributions to inventories of carbon stocks, policy level predictions of variation with climate & changes in land use	Improved data collation and sharing, facilitating more mechanistic (Tier 3 type) modeling of the impacts of climate change, land use change and adaptation and mitigation options
LCA	Providing evidence to guide policy level and on-farm choices	Linking to farm-scale modeling to incorporate wider environmental impacts into farm-scale environmental and economic assessments; standardising assumptions and data
Heat Stress	DSS at farm level to support avoidance/control of heat stress, estimates of impacts of increased THI on	Need for more mechanistic modeling of heat stress and its impacts under climate change, incorporation of the variables affecting stress,

	production & reproduction	and of adaptation and mitigation strategies
Pathogens	DSS at farm level, estimates of impacts on productivity, policy support (risks of spread for specific pathogens and vectors), assessing impacts of policy	Improved data on pathogen ecology and spread to facilitate more mechanistic modeling of future impacts under climate change, outbreak intensity and management responses
Grasslands	DSS at farm level, projections of yield change under future climates at the regional scale	Modeling of climate change impact on grass quality, modeling multi-species swards, modeling impact of adaptation and mitigation strategies
Biodiversity & ecosystems	DSS at farm level, bio-economic optimisation models including biodiversity constraints/goals, links to ecosystem services and regional impacts of policy	Developing linkages to agricultural models to facilitate multi-species modeling and to include the non-commodified value of ruminant systems in environmental/economic evaluations
Regional economics	Policy level assessments of economic impacts of climate change on livestock agriculture, based on changes in crop yield and price, including changes in livestock systems land use	Incorporating impacts of climate change on ruminant systems beyond changes in feed prices/yield (e.g. impact of heat stress, increased water use, increased disease risk, potential changes in soil carbon storage). Including non-commodified benefits from these systems
Stakeholder engagement	Defining modeling scenarios and priorities (including climate change impacts and relevance of modeled adaptation and mitigation strategies), use of models for learning, community building and highlighting issues at policy level (Sterk et al. 2011)	Finding approaches that overcome issues relating to the time taken for engagement (researchers and stakeholders), scaling up lessons learnt in specific case studies to policy level, finding ways to incorporate qualitative values communicated by stakeholders (including the public) into modeling, such as the social value of biodiverse landscapes.

636 One major challenge for ruminant systems modeling is that regional and global scale models often
637 overlook the direct impacts of climate change on such systems. This is of concern given the role of
638 ruminant systems in the provision of ecosystem services and other social benefits (Section 2.4), and
639 due to the interactions between livestock agriculture and other systems. The development of socio-
640 economic scenarios representing consistent, realistic suites of management and policy choices
641 ‘packaged’ at regional level (Valdivia et al., 2013) offers a path for better incorporating
642 understanding of farm- and policy-level decision making into models, and for giving weight to the
643 ‘non-commodified’ value of ruminant systems. At the same time, empirical representations of
644 biophysical processes and interactions in regional and global models can be evaluated and
645 improved using knowledge gained from mechanistic modeling at field, animal and farm-scales. In
646 this respect, complex and simple modeling approaches can be seen not in opposition, but as part of
647 an iterative process of model development (Fig. 2) applicable to all levels of modeling, not just the
648 regional level. This can allow the development of ‘smart’ empirical modules which reduce model
649 complexity in a robust manner, rather than through the use of assumptions to fill gaps in
650 knowledge.

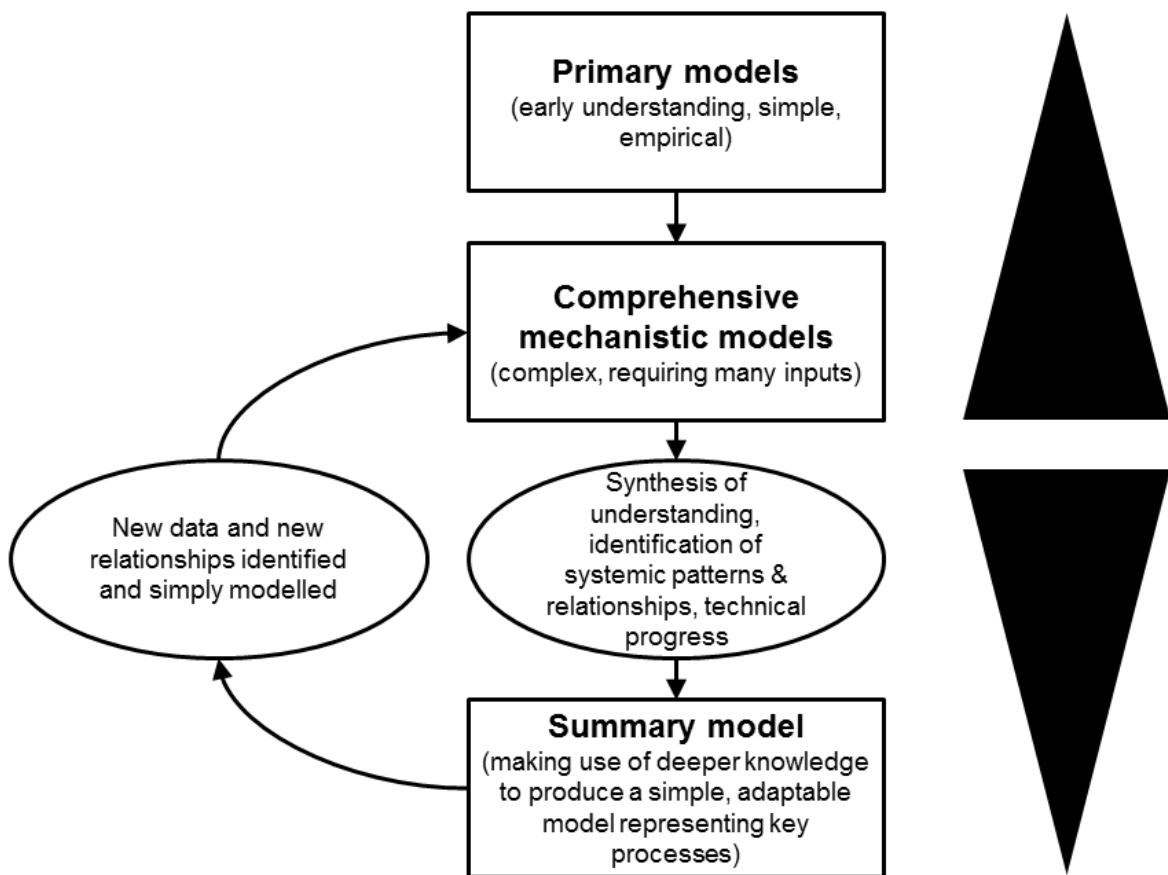


Fig. 2: How the simple-complex model problem can be re-framed as an iterative development process. Black triangles represent the level of model complexity.

The purpose of modeling is not to fully represent every aspect of real world systems (Cederberg et al., 2013); models will always incorporate simplification and uncertainty. Rather, their value is in providing an understanding of complex systems, predicting change in such systems, and revealing systemic relationships that would otherwise be hidden (van Paassen et al., 2007). Modelers need to clearly present and explain model outputs, their meaning and limitations. In turn, decision-makers (particularly at policy level) need to develop a sufficiently good understanding of the real world systems with which they are dealing for them to use model outputs and other evidential sources

662 appropriately. In this context, the interpretation of modeling results becomes a joint concern of
663 modelers and the users of model outputs.

664

665 Engaging with stakeholders at all stages of research, including in the definition of problems, is likely
666 to increase the chances that model outputs and their strengths and weaknesses will be understood
667 at a deep rather than superficial level (Voinov and Bousquet, 2010). Through such engagement, the
668 required level of model complexity, accuracy and scope can emerge from deliberative processes
669 (Bellocchi et al., 2015; Colvin et al., 2014). In this respect, individuals with knowledge of both the
670 research and stakeholder communities can act as 'bridges' between different groups (Sterk et al.,
671 2011). Social scientists are often well placed to fulfil this role, promoting and guiding mutual
672 learning and facilitating the achievement of positive outcomes (Colvin et al., 2014). The challenge
673 for modelers is to use the process described to create models that are both 'user friendly' and
674 robust at appropriate levels of complexity.

675

676 The disparate nature of modeling relating to ruminant systems, demonstrated in this paper, means
677 that there are many barriers to achieving the types of collaborative interaction between modelers
678 required to meet the challenge of climate change. Technical issues related to linking models are
679 one major obstacle to more joined-up modeling of ruminant systems. The development of
680 modeling platforms supporting modular approaches and utilising compatible software and coding,
681 can help build capacity within a highly adaptive framework (Holzworth et al., 2015). Such systems
682 can also facilitate the exchange of methods and information between modeling fields and between
683 groups within a field, stimulate the spread of best practice, prevent duplication, and increase model
684 comparability. Strategic modeling platforms can also play a valuable role in providing policy level
685 advice. Livestock modelers can look towards initiatives set up in relation to crop systems, such as

686 MARS (Monitoring Agricultural ResourceS) (<https://ec.europa.eu/jrc/en/mars>), for examples of
687 what is required to communicate model predictions at the European level.
688
689 Developing models of ruminant farming systems can take years, while major decisions relating to
690 GHG mitigation and the adaptation of livestock systems to climate change are required urgently.
691 Therefore, in addition to developing new modeling, it is important that best use is made of existing
692 data and models, ensuring that knowledge gained and tools developed are made available to
693 decision-makers at a range of scales. In this context, researchers and funders need to support the
694 development of data sharing resources such as those within the Global Research Alliance (GRA)
695 (<http://globalresearchalliance.org>) (Yeluripati et al., 2015) and in projects such as the EU knowledge
696 hub Modeling European Agriculture for Food Security under Climate Change (MACSUR)
697 (<http://macsur.eu>). As technological capacity for data sharing and data processing grows, it also
698 needs to be matched by the development of better communication between modelers and
699 experimental and theoretical researchers. Such connections support modelers by facilitating model
700 development, but also benefit data providers, by providing a path to demonstrate and explore the
701 implications of their findings and to indicate areas for future research. The development of
702 networks that bring together the disparate collection of disciplines relevant to livestock systems
703 modeling is therefore essential, both for the sharing of current data and modeling resources, and
704 for the development of new modeling platforms. Barriers to inter-disciplinary working (Siedlok and
705 Hibbert, 2014) mean that creating structures to build modeling capacity and share knowledge
706 across disciplinary boundaries requires carefully considered, coherent and long-term support from
707 funders and policymakers.

708

709 This paper has attempted 1) to provide an overview of how current ruminant production systems
710 modeling supports the efforts of stakeholders and policymakers to predict, mitigate, and adapt to
711 climate change and 2) to provide ideas about how modeling resources can be enhanced to best
712 meet these challenges. More focussed assessments of specific modeling fields and the priorities for
713 their development, would be useful in shaping priorities for future research in the context of
714 climate change.

715

716 **7. Future Perspectives**

717

718 The overview of European ruminant system modeling presented provides pointers towards the
719 future development required across modeling disciplines, in order to meet the challenges of
720 climate change. Unfolding challenges for modelers in a climate change world include 1) Better
721 characterisation of adaptation strategies and complex biophysical processes, 2) More modeling of
722 interactions between the diverse components of agro-ecosystems (including management
723 strategies addressing different policy targets) and 3) Better linkage between animal health and
724 disease, animal growth and nutrition, crop and grassland and farm- and regional-scale modelers.
725 Four key areas need to be addressed if the potential for agricultural modeling to help tackle the
726 challenges of climate change is to be properly exploited:

727

- 728 • Making modeling more relevant to real-world problems by increasing the accessibility,
729 visibility and comparability of models for different uses, and by engaging with stakeholders
730 at all stages in modeling research and development
- 731 • Developing modeling capacity through mutual learning and increased technical
732 compatibility across modeling disciplines, and between modelers working at different scales

- Fostering better links between modelers and empirical researchers to ensure that high quality data and research findings can be easily accessed by modelers, and that modeling outputs can more effectively inform the focus of new experimental and theoretical research
- Ensuring that modeling outputs, their strengths, limitations and purpose are understood by those that use them, recognising that achieving this will require the commitment of time and resources by both modelers and stakeholders, including policymakers

Within Europe and beyond, achieving progression in these areas is an undertaking that will require coherent long-term support from funders, policymakers, and academics across the plethora of organisations involved in the creation of inter-disciplinary research structures. Modeling can offer vital insights into the complex interacting relationships between climate change, management and policy choices, food production and the maintenance of vital ecosystem services. Modelers, empirical researchers and social scientists need to work together across disciplines, in collaboration with stakeholders, to develop and make effective use of this potential.

8. Conclusion

A continuing stream of papers has been published on agricultural modeling over recent years, with research supported by a range of global initiatives. However, the inherent complexity associated with ruminant system modeling has meant that it has been less developed than other areas such as crop modeling. In this context, the aim here has been to provide an overview of ruminant systems modeling in Europe. Modeling of ruminant production is currently supporting on-farm decisions to minimise GHG emissions and maximise efficiency, helping to assess and evaluate policy choices in the context of climate change, and developing our understanding of the likely impacts of global warming on European food production. It is hoped that the synthesis of modeling presented here

757 will help strengthen the basis for constructive and strategic engagement between the European
758 modelling community, non-European modelers and experimental researchers, through initiatives
759 such as MACSUR, AgMIP and GRA.

760

761 **Acknowledgements**

762 This paper was produced through the international research project FACCE MACSUR – Modeling
763 European Agriculture with Climate Change for Food Security – a FACCE JPI knowledge hub; the work
764 was supported at national level by BBSRC, NERC and Scottish Government (UK), BMLFUW (Austria),
765 EL&I (The Netherlands), the metaprogramme Adaptation of Agriculture and Forests to Climate
766 Change (AAFCC) of INRA (France), MIPAAF (Italy), MMM (Finland), Ministry of Science, Technology
767 and Innovation (Denmark).

768

769 **References**

770

- 771 Allen, T., Prosperi, P., Cogill, B., Flichman, G., 2014. Agricultural biodiversity, social–ecological systems and
772 sustainable diets. *Proceedings of the Nutrition Society* 73, 498-508. doi doi:10.1017/S002966511400069X
773 Antle, J.M., Valdivia, R.O., Boote, K.J., Janssen, S., Jones, J.W., Porter, C.H., Rosenzweig, C., Ruane, A.C., Thorburn, P.J.,
774 2015. AgMIP's transdisciplinary agricultural systems approach to regional integrated assessment of climate
775 impacts, vulnerability, and adaptation, in: Rosenzweig, C., Hills, D. (Eds.), *Handbook of Climate Change and*
776 *Agroecosystems*. Imperial College Press, London.
777 ATF, 2013. Research and innovation for a sustainable livestock sector in Europe: Suggested priorities for support
778 under Horizon 2020 to enhance innovation and sustainability in the animal production sector of Europe's food
779 supply chains, Animal Task Force white paper.
780 ATF, 2014. Research and innovation for a competitive and sustainable animal production sector in Europe:
781 Recommended priorities for support under Horizon 2020 in the 2016/2017 programme, 1st Addendum to the
782 Animal Task Force white paper.
783 Audsley, E., Pearn, K.R., Simota, C., Cojocaru, G., Koutsidou, E., Rounsevell, M.D.A., Trnka, M., Alexandrov, V., 2006.
784 What can scenario modelling tell us about future European scale agricultural land use, and what not?
785 *Environmental Science & Policy* 9, 148-162. doi 10.1016/j.envsci.2005.11.008
786 Audsley, E., Trnka, M., Sabaté, S., Maspons, J., Sanchez, A., Sandars, D., Balek, J., Pearn, K., 2015. Interactively
787 modelling land profitability to estimate European agricultural and forest land use under future scenarios of
788 climate, socio-economics and adaptation. *Climatic Change* 128, 215-227. doi 10.1007/s10584-014-1164-6
789 Bajzelj, B., Richards, K.S., Allwood, J.M., Smith, P., Dennis, J.S., Curmi, E., Gilligan, C.A., 2014. Importance of food-
790 demand management for climate mitigation. *Nature Clim. Change* 4, 924-929. doi 10.1038/nclimate2353
791 Balbi, S., Prado, A.d., Gallejones, P., Geevan, C.P., Pardo, G., Pérez-Miñana, E., Manrique, R., Hernandez-Santiago, C.,
792 Villa, F., 2015. Modeling trade-offs among ecosystem services in agricultural production systems. *Environmental*
793 *Modelling & Software* 72, 314-326. doi 10.1016/j.envsoft.2014.12.017

794 Bannink, A., van Schijndel, M.W., Dijkstra, J., 2011. A model of enteric fermentation in dairy cows to estimate
795 methane emission for the Dutch National Inventory Report using the IPCC Tier 3 approach. *Animal Feed Science*
796 and *Technology* 166–167, 603–618. doi 10.1016/j.anifeedsci.2011.04.043

797 Barreteau, O., Bots, P., Daniell, K., 2010. A framework for clarifying participation in participatory research to
798 prevent its rejection for the wrong reasons. *Ecology and Society* 15, 22 p. doi

799 Batstone, D.J., Keller, J., Angelidaki, I., Kalyuzhnyi, S.V., Pavlostathis, S.G., Rozzi, A., Sanders, W.T.M., Siegrist, H.,
800 Vavilin, V.A., 2002. The IWA anaerobic digestion model No 1 (ADM1). *Water Science and Technology* 45, 65–73.
801 doi

802 Bellocchi, G., Ma, S., Köchy, M., Braunmiller, K., 2013. Identified grassland-livestock production systems and
803 related models. *FACCE MACSUR Reports* 2, D-L2.1.1. doi

804 Bellocchi, G., Rivington, M., Matthews, K., Acutis, M., 2015. Deliberative processes for comprehensive evaluation of
805 agroecological models. A review. *Agron. Sustain. Dev.* 35, 589–605. doi 10.1007/s13593-014-0271-0

806 Ben Touhami, H., Lardy, R., Barra, V., Bellocchi, G., 2013. Screening parameters in the Pasture Simulation model
807 using the Morris method. *Ecological Modelling* 266, 42–57. doi 10.1016/j.ecolmodel.2013.07.005

808 Bénié, G.B., K. Goïta, G.B., S., K.S., Courel, M.F., 2005. Remote Sensing-Based Spatio-Temporal Modeling to Predict
809 Biomass in Sahelian Grazing Ecosystem. *Ecological Modelling* 184, 341–354. doi 10.1016/j.ecolmodel.2004.10.012

810 Benskin, C.M.H., Roberts, W.M., Wang, Y., Haygarth, P.M., 2014. Review of the annual Phosphorus loss estimator
811 tool – a new model for estimating phosphorus losses at the field scale. *Soil Use and Management* 30, 337–341. doi
812 10.1111/sum.12128

813 Bernabucci, U., Lacetera, N., Baumgard, L.H., Rhoads, R.P., Ronchi, B., Nardone, A., 2010. Metabolic and hormonal
814 acclimation to heat stress in domesticated ruminants. *Animal* 4, 1167–1183. doi 10.1017/s175173111000090x

815 Bertocchi, L., Vitali, A., Lacetera, N., Nardone, A., Varisco, G., Bernabucci, U., 2014. Seasonal variations in the
816 composition of Holstein cow's milk and temperature-humidity index relationship. *Animal* 8, 667–674. doi
817 10.1017/s1751731114000032

818 Blackburn, H.D., Kothmann, M.M., 1989. A forage dynamics model for use in range or pasture environments. *Grass*
819 and *Forage Science* 44, 283–294. doi 10.1111/j.1365-2494.1989.tb02166.x

820 Bohmanova, J., Misztal, I., Cole, J.B., 2007. Temperature-humidity indices as indicators of milk production losses
821 due to heat stress. *Journal of Dairy Science* 90, 1947–1956. doi 10.3168/jds.2006-513

822 Bonesmo, H., Belanger, G., 2002. Timothy yield and nutritive value by the CATIMO model: II. Digestibility and fiber.
823 *Agronomy Journal* 94, 345–350. doi

824 Britz, W., Leip, A., 2009. Development of marginal emission factors for N losses from agricultural soils with the
825 DNDC–CAPRI meta-model. *Agriculture, Ecosystems & Environment* 133, 267–279. doi 10.1016/j.agee.2009.04.026

826 Broughan, J.M., Wall, R., 2007. Fly abundance and climate as determinants of sheep blowfly strike incidence in
827 southwest England. *Medical and Veterinary Entomology* 21, 231–238. doi 10.1111/j.1365-2915.2007.00689.x

828 Bruckner, M., Fischer, G., Tramberend, S., Giljum, S., 2015. Measuring telecouplings in the global land system: A
829 review and comparative evaluation of land footprint accounting methods. *Ecological Economics* 114, 11–21. doi
830 10.1016/j.ecolecon.2015.03.008

831 Cannavo, P., Recous, S., Parnaudeau, V., Reau, R., 2008. Modeling N dynamics to assess environmental impacts of
832 cropped soils. *Advances in Agronomy* 97, 131–174. doi 10.1016/S0065-2113(07)00004-1

833 Cederberg, C., Henriksson, M., Berglund, M., 2013. An LCA researcher's wish list – data and emission models
834 needed to improve LCA studies of animal production. *animal* 7, 212–219. doi doi:10.1017/S1751731113000785

835 Chang, J., Viovy, N., Vuichard, N., Ciais, P., Campioli, M., Klumpp, K., Martin, R., Leip, A., Soussana, J.-F., 2015.
836 Modeled changes in potential grassland productivity and in grass-fed ruminant livestock density in Europe over
837 1961–2010. *PLoS ONE* 10, e0127554. doi 10.1371/journal.pone.0127554

838 Chang, J.F., Viovy, N., Vuichard, N., Ciais, P., Wang, T., Cozic, A., Lardy, R., Graux, A.I., Klumpp, K., Martin, R.,
839 Soussana, J.F., 2013. Incorporating grassland management in ORCHIDEE: model description and evaluation at 11
840 eddy-covariance sites in Europe. *Geoscientific Model Development* 6, 2165–2181. doi 10.5194/gmd-6-2165-2013

841 Chaparro, M.A.E., Canziani, G.A., Saumell, C.A., Fiel, C.A., 2011. Estimation of pasture infectivity according to
842 weather conditions through a fuzzy parametrized model for the free-living stage of *Ostertagia ostertagi*. *Ecological*
843 *Modelling* 222, 1820–1832. doi 10.1016/j.ecolmodel.2011.03.019

844 Chesson, P., 2000. Mechanisms of maintenance of species diversity. *Annual Review of Ecology and Systematics* 31,
845 343–366. doi

846 Cichota, R., Snow, V.O., Vogeler, I., 2013. Modelling nitrogen leaching from overlapping urine patches.
847 *Environmental Modelling & Software* 41, 15–26. doi 10.1016/j.envsoft.2012.10.011

848 Coleman, K., Jenkinson, D., 1996. RothC-26.3 – a model for the turnover of carbon in soil, in: Powlson, D.S., Smith,
849 J.U., Smith, P. (Eds.), *Evaluation of Soil Organic Matter Models Using Existing Long Term Data-Sets*. Springer-
850 Verlag, Heidelberg.

851 Collier, R.J., Gebremedhin, K.G., 2015. Thermal biology of domestic animals. *Annual Review of Animal Biosciences*
852 3, 513–532. doi doi:10.1146/annurev-animal-022114-110659

Colvin, J., Blackmore, C., Chimbuya, S., Collins, K., Dent, M., Goss, J., Ison, R., Roggero, P.P., Seddaiu, G., 2014. In search of systemic innovation for sustainable development: A design praxis emerging from a decade of social learning inquiry. *Research Policy* 43, 760-771. doi 10.1016/j.respol.2013.12.010

Confalonieri, R., 2014. CoSMo: A simple approach for reproducing plant community dynamics using a single instance of generic crop simulators. *Ecological Modelling* 286, 1-10. doi 10.1016/j.ecolmodel.2014.04.019

Coucheney, E., Buis, S., Launay, M., Constantin, J., Mary, B., García de Cortázar-Atauri, I., Ripoche, D., Beaudoin, N., Ruget, F., Andrianarisoa, K.S., Le Bas, C., Justes, E., Léonard, J., 2015. Accuracy, robustness and behavior of the STICS soil-crop model for plant, water and nitrogen outputs: Evaluation over a wide range of agro-environmental conditions in France. 64, 177-190. doi 10.1016/j.envsoft.2014.11.024

Cruz, P., Therond, O., Theau, J.P., Ducourtieux, C., Jouany, C., Al Haj Kamhed, R., Ansquer, P., 2002. Une nouvelle approche pour caractériser les prairies naturelles et leur valeur d'usage. *Fourrages* 172, 335-354. doi

Davis, S.J., Caldeira, K., 2010. Consumption-based accounting of CO2 emissions. *Proceedings of the National Academy of Sciences* 107, 5687-5692. doi 10.1073/pnas.0906974107

de Boer, I.J.M., Cederberg, C., Eady, S., Gollnow, S., Kristensen, T., Macleod, M., Meul, M., Nemecek, T., Phong, L.T., Thoma, G., van der Werf, H.M.G., Williams, A.G., Zonderland-Thomassen, M.A., 2011. Greenhouse gas mitigation in animal production: towards an integrated life cycle sustainability assessment. *Current Opinion in Environmental Sustainability* 3, 423-431. doi 10.1016/j.cosust.2011.08.007

de Rensis, F., Garcia-Ispuerto, I., López-Gatius, F., 2015. Seasonal heat stress: Clinical implications and hormone treatments for the fertility of dairy cows. *Theriogenology* 84, 659-666. doi 10.1016/j.theriogenology.2015.04.021

del Prado, A., Crosson, P., Olesen, J.E., Rotz, C.A., 2013. Whole-farm models to quantify greenhouse gas emissions and their potential use for linking climate change mitigation and adaptation in temperate grassland ruminant-based farming systems. *animal* 7, 373-385. doi doi:10.1017/S1751731113000748

Dijkstra, J., France, J., Ellis, J.L., Kebreab, E., López, S., Reijs, J.W., Bannink, A., 2011. Effects of nutritional strategies on simulated nitrogen excretion and methane emission in dairy cattle, in: Sauvant, D., Van Milgen, J., Faverdin, P., Friggens, N. (Eds.), *Modelling nutrient digestion and utilisation in farm animals*. Wageningen Academic Publishers, pp. 394-402.

Dormann, C.F., 2007. Promising the future? Global change projections of species distributions. *Basic and Applied Ecology* 8, 387-397. doi 10.1016/j.baae.2006.11.001

Dunn, R., J. H., Mead, N., E., Willett, K., M., Parker, D., E., 2014. Analysis of heat stress in UK dairy cattle and impact on milk yields. *Environmental Research Letters* 9, 064006. doi

Duru, M., Adam, M., Cruz, P., Martin, G., Ansquer, P., Ducouytieux, C., Jouany, C., Theau, J.P., Viegas, J., 2009. Modelling above-ground herbage mass for a wide range of grassland community types. *Ecological Modelling* 220, 209-225. doi 10.1016/j.ecolmodel.2008.09.015

Duru, M., Cruz, P., Martin, G., Theau, J.P., Charron, M.-H., Desange, M., Jouany, C., Zerourou, A., 2010. Herb'sim: un modèle pour raisonner la production et l'utilisation de l'herbe. *Fourrages* 201, 37-46. doi

Dury, M., A Hambuckers, P.W., A Henrot, E Favre, M Ouberdous, L. FranÃ§ois, 2011. Responses of European forest ecosystems to 21st century climate: Assessing changes in interannual variability and fire intensity. *iForest : Biogeosciences and Forestry* 4. doi 10.3832/for0572-004

EEA, 2013. *EMEP/EEA Air Pollutant Emission Inventory Guidebook*. European Environment Agency, Luxembourg.

El-Maayar, M., Sonnentag, O., 2009. Crop model validation and sensitivity to climate change scenarios. *Climate Research* 39, 47-59. doi 10.3354/cr00791

Elith, J., Leathwick, J.R., 2009. Species distribution models: Ecological explanation and prediction across space and time. *Annual Review of Ecology, Evolution, and Systematics* 40, 677-697. doi doi:10.1146/annurev.ecolsys.110308.120159

Eory, V., MacLeod, M., Shrestha, S., Roberts, D., 2014. Linking an economic and a life-cycle analysis biophysical model to support agricultural greenhouse gas mitigation policy. *German Journal of Agricultural Economics* 63, 133-142. doi

Eory, V., Topp, C.F.E., Moran, D., 2013. Multiple-pollutant cost-effectiveness of greenhouse gas mitigation measures in the UK agriculture. *Environmental Science & Policy* 27, 55-67. doi 10.1016/j.envsci.2012.11.003

Eshel, G., Shepon, A., Makov, T., Milo, R., 2015. Partitioning United States' feed consumption among livestock categories for improved environmental cost assessments. *The Journal of Agricultural Science* 153, 432-445. doi doi:10.1017/S0021859614000690

FACCE-JPI, 2012. *Strategic Research Agenda*.

FAO, 2012. *Sustainability and Organic Livestock model (SOL-m): Concept note*. FAO, Rome.

FAO, 2016. *Global Livestock Environmental Assessment Model (GLEAM)*. Food and Agriculture Organization of the United Nations.

Fischer, E.M., Schar, C., 2010. Consistent geographical patterns of changes in high-impact European heatwaves. *Nature Geoscience* 3, 398-403. doi 10.1038/ngeo866

911 Fox, N.J., Marion, G., Davidson, R.S., White, P.C.L., Hutchings, M.R., 2012. Livestock helminths in a changing climate:
 912 Approaches and restrictions to meaningful predictions. *Animals* 2, 93. doi
 913 Fox, N.J., Marion, G., Davidson, R.S., White, P.C.L., Hutchings, M.R., 2013. Modelling parasite transmission in a
 914 grazing system: The importance of host behaviour and immunity. *PLoS ONE* 8, e77996. doi
 915 10.1371/journal.pone.0077996
 916 Fox, N.J., Marion, G., Davidson, R.S., White, P.C.L., Hutchings, M.R., 2015. Climate-driven tipping-points could lead to
 917 sudden, high-intensity parasite outbreaks. *Royal Society Open Science* 2. doi
 918 Fox, N.J., White, P.C.L., McClean, C.J., Marion, G., Evans, A., Hutchings, M.R., 2011. Predicting impacts of climate
 919 change on *Fasciola hepatica* risk. *PLoS ONE* 6, e16126. doi 10.1371/journal.pone.0016126
 920 Gaughan, J., Hahn, L., 2010. Designing and Selecting Efficient Early Warning Strategies and Increasing Their
 921 Efficiencies for Animal Husbandry, in: Stigter, K. (Ed.), *Applied Agrometeorology*. Springer Berlin Heidelberg, pp.
 922 785-790.
 923 Gaughan, J.B., Mader, T.L., Gebremedhin, K.G., 2012. Rethinking heat index tools for livestock, in: Collier, R.J., J.L., C.
 924 (Eds.), *Environmental Physiology of Livestock*. Wiley-Blackwell, Chichester, pp. 243-265.
 925 Gerber, P.J., Steinfeld, H., Henderson, B., Mottet, A., Opio, C., Dijkman, J., Falcucci, A., Tempio, G., 2013. Tackling
 926 climate change through livestock: a global assessment of emissions and mitigation opportunities. FAO, Rome.
 927 Glaesner, N., Helming, K., de Vries, W., 2014. Do current European policies prevent soil threats and support soil
 928 functions? *Sustainability* 6, 9538-9563. doi 10.3390/su6129538
 929 Gorniak, T., Meyer, U., Südekum, K.-H., Dänicke, S., 2014. Impact of mild heat stress on dry matter intake, milk yield
 930 and milk composition in mid-lactation Holstein dairy cows in a temperate climate. *Archives of Animal Nutrition*
 931 68, 358-369. doi 10.1080/1745039x.2014.950451
 932 Gottschalk, P., Smith, J.U., Wattenbach, M., Bellarby, J., Stehfest, E., Arnell, N.W., Osborn, T.J., Jones, C., Smith, P.,
 933 2012. How will organic carbon stocks in mineral soils evolve under future climate? Global projections using RothC
 934 for a range of climate change scenarios. *Biogeosciences* 9, 3151-3171. doi
 935 Graux, A.-I., Bellocchi, G., Lardy, R., Soussana, J.-F., 2013. Ensemble modelling of climate change risks and
 936 opportunities for managed grasslands in France. *Agricultural and Forest Meteorology* 170, 114-131. doi
 937 10.1016/j.agrformet.2012.06.010
 938 Graux, A.I., Gaurut, M., Agabriel, J., Baumont, R., Delagarde, R., Delaby, L., Soussana, J.F., 2011. Development of the
 939 Pasture Simulation Model for assessing livestock production under climate change. *Agriculture, Ecosystems &
 940 Environment* 144, 69-91. doi 10.1016/j.agee.2011.07.001
 941 Guisan, A., Thuiller, W., 2005. Predicting species distribution: offering more than simple habitat models. *Ecology*
 942 *Letters* 8, 993-1009. doi 10.1111/j.1461-0248.2005.00792.x
 943 Hammami, H., Bormann, J., M'hamdi, N., Montaldo, H.H., Gengler, N., 2013. Evaluation of heat stress effects on
 944 production traits and somatic cell score of Holsteins in a temperate environment. *Journal of Dairy Science* 96,
 945 1844-1855. doi 10.3168/jds.2012-5947
 946 Havlík, P., Valin, H., Herrero, M., Obersteiner, M., Schmid, E., Rufino, M.C., Mosnier, A., Thornton, P.K., Böttcher, H.,
 947 Conant, R.T., Frank, S., Fritz, S., Fuss, S., Kraxner, F., Notenbaert, A., 2014. Climate change mitigation through
 948 livestock system transitions. *Proceedings of the National Academy of Sciences* 111, 3709-3714. doi
 949 10.1073/pnas.1308044111
 950 Heikkinen, R.K., Luoto, M., Araújo, M.B., Virkkala, R., Thuiller, W., Sykes, M.T., 2006. Methods and uncertainties in
 951 bioclimatic envelope modelling under climate change. *Progress in Physical Geography* 30, 751-777. doi
 952 10.1177/0309133306071957
 953 Henle, K., Alard, D., Clitherow, J., Cobb, P., Firbank, L., Kull, T., McCracken, D., Moritz, R.F.A., Niemelä, J., Rebane, M.,
 954 Wascher, D., Watt, A., Young, J., 2008. Identifying and managing the conflicts between agriculture and biodiversity
 955 conservation in Europe—A review. *Agriculture, Ecosystems & Environment* 124, 60-71. doi
 956 10.1016/j.agee.2007.09.005
 957 Herbut, P., Angrecka, S., 2015. Experimental and model analysis of mechanical ventilation of a milking parlor in
 958 summer. *Transactions of the American Society of Agricultural and Biological Engineers* 58, 1079-1086. doi
 959 Hidy, D., Barcza, Z., Haszpra, L., Churkina, G., Pinter, K., Nagy, Z., 2012. Development of the Biome-BGC model for
 960 simulation of managed herbaceous ecosystems. *Ecological Modelling* 226, 99-119. doi
 961 10.1016/j.ecolmodel.2011.11.008
 962 Hijmans, R.J., Graham, C.H., 2006. The ability of climate envelope models to predict the effect of climate change on
 963 species distributions. *Global Change Biology* 12, 2272-2281. doi 10.1111/j.1365-2486.2006.01256.x
 964 Hill, D.L., Wall, E., 2015. Dairy cattle in a temperate climate: the effects of weather on milk yield and composition
 965 depend on management. *animal* 9, 138-149. doi doi:10.1017/S1751731114002456
 966 Hill, M.J., 2003. Generating generic response signals for scenario calculation of management effects on carbon
 967 sequestration in agriculture: approximation of main effects using CENTURY. *Environmental Modelling & Software*
 968 18, 899-913. doi 10.1016/S1364-8152(03)00054-9

969 HilleRisLambers, J., Adler, P.B., Harpole, W.S., Levine, J.M., Mayfield, M.M., 2012. Rethinking community assembly
 970 through the lens of coexistence theory. *Annual Review of Ecology, Evolution, and Systematics* 43, 227-248. doi
 971 doi:10.1146/annurev-ecolsys-110411-160411
 972 Höglind, M., Bakken, A.K., Jørgensen, M., Østrem, L., 2010. Tolerance to frost and ice encasement in cultivars of
 973 timothy and perennial ryegrass during winter. *Grass and Forage Science* 65, 431-445. doi 10.1111/j.1365-
 974 2494.2010.00762.x
 975 Höglind, M., Bonesmo, H., 2002. Modelling forage quality development in timothy leaves and stems: A mechanistic
 976 approach, in: Durand, J.-L. (Ed.), *Multi-function grasslands: Quality forages, animal products and landscapes*.
 977 *Proceedings of the 19th general meeting of the European Grassland Federation*. Association Française pour la
 978 *Production Fourragère*, La Rochelle, France, pp. 27-30.
 979 Höglind, M., Thorsen, S.M., Semenov, M.A., 2013. Assessing uncertainties in impact of climate change on grass
 980 production in Northern Europe using ensembles of global climate models. *Agricultural and Forest Meteorology*
 981 170, 103-113. doi 10.1016/j.agrformet.2012.02.010
 982 Holzworth, D.P., Snow, V., Janssen, S., Athanasiadis, I.N., Donatelli, M., Hoogenboom, G., White, J.W., Thorburn, P.,
 983 2015. Agricultural production systems modelling and software: Current status and future prospects.
 984 *Environmental Modelling & Software* 72, 276-286. doi 10.1016/j.envsoft.2014.12.013
 985 Howden, S.M., Turnpenny, J., 1998. Working document 98/03: Modelling heat stress and water loss of beef cattle
 986 in subtropical Queensland under current climates and climate change. *CSIRO Wildlife and Ecology*, Lyneham,
 987 Australia.
 988 Huysveld, S., Van linden, V., De Meester, S., Peiren, N., Muylle, H., Lauwers, L., Dewulf, J., 2015. Resource use
 989 assessment of an agricultural system from a life cycle perspective – a dairy farm as case study. *Agricultural*
 990 *Systems* 135, 77-89. doi 10.1016/j.agry.2014.12.008
 991 IPCC, 2006. *Guidelines for national greenhouse gas inventories*. Cambridge University Press, Cambridge.
 992 Isbell, F., Calcagno, V., Hector, A., Connolly, J., Harpole, W.S., Reich, P.B., Scherer-Lorenzen, M., Schmid, B., Tilman,
 993 D., van Ruijven, J., Weigelt, A., Wilsey, B.J., Zavaleta, E.S., Loreau, M., 2011. High plant diversity is needed to
 994 maintain ecosystem services. *Nature* 477, 199-202. doi 10.1038/nature10282
 995 Jégo, G., Belanger, G., Tremblay, G.F., Jing, Q., Baron, V.S., 2013. Calibration and performance evaluation of the
 996 STICS crop model for simulating timothy growth and nutritive value. *Field Crops Research* 151, 65-77. doi
 997 10.1016/j.fcr.2013.07.003
 998 Jégo, G., Chantigny, M., Pattey, E., Belanger, G., Rochette, P., Vanasse, A., Goyer, C., 2014. Improved snow-cover
 999 model for multi-annual simulations with the STICS crop model under cold, humid continental climates.
 1000 *Agricultural and Forest Meteorology* 195-196, 38-51. doi 10.1016/j.agrformet.2014.05.002
 1001 Jing, Q., Belanger, G., Baron, V., Bonesmo, H., Virkajarvi, P., 2013. Simulating the Nutritive Value of Timothy
 1002 Summer Regrowth. *Agronomy Journal* 105, 563-572. doi 10.2134/agronj2012.0331
 1003 Johst, K., Drechsler, M., Mewes, M., Sturm, A., Wätzold, F., 2015. A novel modeling approach to evaluate the
 1004 ecological effects of timing and location of grassland conservation measures. *Biological Conservation* 182, 44-52.
 1005 doi 10.1016/j.biocon.2014.11.033
 1006 Jouven, M., Carrere, P., Baumont, R., 2006. Model predicting dynamics of biomass, structure and digestibility of
 1007 herbage in managed permanent pastures. 1. Model description. *Grass and Forage Science* 61, 112-124. doi
 1008 10.1111/j.1365-2494.2006.00515.x
 1009 Kenyon, F., Sargison, N.D., Skuce, P.J., Jackson, F., 2009. Sheep helminth parasitic disease in south eastern Scotland
 1010 arising as a possible consequence of climate change. *Veterinary Parasitology* 163, 293-297. doi
 1011 10.1016/j.vetpar.2009.03.027
 1012 Kipling, R.P., Saetnan, E., Scollan, N., Bartley, D., Bellocchi, G., Hutchings, N.J., Dalgaard, T., van den Pol-van
 1013 Dasselaar, A., 2014. Modelling livestock and grassland systems under climate change, in: Hopkins, A., Collins, R.,
 1014 Fraser, M., King, V., Lloyd, D., Moorby, J., Robson, P. (Eds.), *EGF at 50: The future of European grasslands*.
 1015 *Proceedings of the 25th General Meeting of the European Grassland Federation*. Prifysgol Aberystwyth,
 1016 Aberystwyth, pp. 97-99.
 1017 Knapp, A.K., Briggs, J.M., Koelliker, J.K., 2001. Frequency and extent of water limitation to primary production in a
 1018 mesic temperate grassland. *Ecosystems* 4, 19-28. doi 10.1007/s100210000057
 1019 Kochy, M., 2008. Effects of simulated daily precipitation patterns on annual plant populations depend on life stage
 1020 and climatic region. *BMC ecology* 8, 4. doi 10.1186/1472-6785-8-4
 1021 Kreyling, J., Wenigmann, M., Beierkuhnlein, C., Jentsch, A., 2008. Effects of extreme weather events on plant
 1022 productivity and tissue die-back are modified by community composition. *Ecosystems* 11, 752-763. doi
 1023 10.1007/s10021-008-9157-9
 1024 Lacetera, N., Segnalini, M., Bernabucci, U., Ronchi, B., Vitali, A., Tran, A., Guis, H., Caminade, C., Calvete, C., Morse, A.,
 1025 Baylis, M., Nardone, A., 2013. Climate Induced Effects on Livestock Population and Productivity in the
 1026 Mediterranean Area, in: Navarra, A., Tubiana, L. (Eds.), *Regional Assessment of Climate Change in the*
 1027 *Mediterranean*. Springer Netherlands, pp. 135-156.

1028 Lardy, R., Bellocchi, G., Soussana, J.F., 2011. A new method to determine soil organic carbon equilibrium.
 1029 Environmental Modelling & Software 26, 1759-1763. doi 10.1016/j.envsoft.2011.05.016
 1030 Lazzarotto, P., Calanca, P., Fuhrer, J., 2009. Dynamics of grass-clover mixtures-An analysis of the response to
 1031 management with the PROductive GRASSland Simulator (PROGRASS). Ecological Modelling 220, 703-724. doi
 1032 10.1016/j.ecolmodel.2008.11.023
 1033 Leclère, D., Jayet, P.-A., de Noblet-Ducoudré, N., 2013. Farm-level autonomous adaptation of European agricultural
 1034 supply to climate change. Ecological Economics 87, 1-14. doi 10.1016/j.ecolecon.2012.11.010
 1035 Lee, M., Manning, P., Rist, J., Power, S.A., Marsh, C., 2010. A global comparison of grassland biomass responses to
 1036 CO₂ and nitrogen enrichment. Philosophical Transactions of the Royal Society B: Biological Sciences 365, 2047-
 1037 2056. doi 10.1098/rstb.2010.0028
 1038 Leip, A., Weiss, F., Wassenaar, T., Perez, I., Fellmann, T., Loudjani, P., Tubiello, F., Grandgirard, D., Monni, S., Biala,
 1039 K., 2010. Evaluation of the Livestock Sector's Contribution to the EU Greenhouse Gas Emissions (GGELS), Brussels.
 1040 Lemaire, G., Wilkins, R., Hodgson, J., 2005. Challenges for grassland science: managing research priorities.
 1041 Agriculture, Ecosystems & Environment 108, 99-108. doi 10.1016/j.agee.2005.01.003
 1042 Lessard, J.-P., Belmaker, J., Myers, J.A., Chase, J.M., Rahbek, C., 2012. Inferring local ecological processes amid
 1043 species pool influences. Trends in Ecology & Evolution 27, 600-607. doi 10.1016/j.tree.2012.07.006
 1044 Li, C., Frolking, S., Frolking, T.A., 1992. A model of nitrous-oxide evolution from soil driven by rainfall events 1.
 1045 Model structure and sensitivity. Journal of Geophysical Research—Atmospheres 97, 9759-9776. doi
 1046 Li, C., Frolking, S., Harriss, R., 1994. Modeling carbon biogeochemistry in agricultural soils. Global Biogeochemical
 1047 Cycles 8, 237-254. doi 10.1029/94gb00767
 1048 Li, C., Salas, W., Zhang, R., Krauter, C., Rotz, A., Mitloehner, F., 2012. Manure-DNDC: a biogeochemical process
 1049 model for quantifying greenhouse gas and ammonia emissions from livestock manure systems. Nutr Cycl
 1050 Agroecosyst 93, 163-200. doi 10.1007/s10705-012-9507-z
 1051 Li, F.Y., Snow, V.O., Holzworth, D.P., 2011. Modelling the seasonal and geographical pattern of pasture production
 1052 in New Zealand. New Zealand Journal of Agricultural Research 54, 331-352. doi 10.1080/00288233.2011.613403
 1053 Lu, C., Tian, H., 2013. Net greenhouse gas balance in response to nitrogen enrichment: perspectives from a coupled
 1054 biogeochemical model. Global Change Biology 19, 571-588. doi 10.1111/gcb.12049
 1055 Lugato, E., Panagos, P., Bampa, F., Jones, A., Montanarella, L., 2014. A new baseline of organic carbon stock in
 1056 European agricultural soils using a modelling approach. Global Change Biology 20, 313-326. doi
 1057 10.1111/gcb.12292
 1058 Ma, S., Lardy, R., Graux, A.-I., B.T., H., Klumpp, K., Martin, R., Bellocchi, G., 2015. Regional-scale analysis of carbon
 1059 and water cycles on managed grassland systems ☆. doi 10.1016/j.envsoft.2015.03.007
 1060 Maes, J., Paracchini, M.L., Zulian, G., Dunbar, M.B., Alkemade, R., 2012. Synergies and trade-offs between ecosystem
 1061 service supply, biodiversity, and habitat conservation status in Europe. Biological Conservation 155, 1-12. doi
 1062 10.1016/j.biocon.2012.06.016
 1063 Maire, V., Soussana, J.-F., Gross, N., Bachelet, B., Pagès, L., Martin, R., Reinhold, T., Wirth, C., Hill, D., 2013. Plasticity
 1064 of plant form and function sustains productivity and dominance along environment and competition gradients. A
 1065 modeling experiment with Gemini. Ecological Modelling 254, 80-91. doi 10.1016/j.ecolmodel.2012.03.039
 1066 Marquer, P., Rabade, T., Forti, R., 2014. Eurostat: Statistics explained - Meat production statistics. EC.
 1067 Marriott, C.A., Fothergill, M., Jeangros, B., Scotton, M., Louault, F., 2004. Long-term impacts of extensification of
 1068 grassland management on biodiversity and productivity in upland areas. A review. Agronomie 24, 447-461. doi
 1069 10.1051/agro:2004041
 1070 Martin, G., Martin-Clouaire, R., Duru, M., 2013. Farming system design to feed the changing world. A review. Agron.
 1071 Sustain. Dev. 33, 131-149. doi 10.1007/s13593-011-0075-4
 1072 Martre, P., Wallach, D., Asseng, S., Ewert, F., Jones, J.W., Rötter, R.P., Boote, K.J., Ruane, A.C., Thorburn, P.J.,
 1073 Cammarano, D., Hatfield, J.L., Rosenzweig, C., Aggarwal, P.K., Angulo, C., Basso, B., Bertuzzi, P., Biernath, C., Brisson,
 1074 N., Challinor, A.J., Doltra, J., Gayler, S., Goldberg, R., Grant, R.F., Heng, L., Hooker, J., Hunt, L.A., Ingwersen, J.,
 1075 Izaurralde, R.C., Kersebaum, K.C., Müller, C., Kumar, S.N., Nendel, C., O'Leary, G., Olesen, J.E., Osborne, T.M., Palosuo,
 1076 T., Priesack, E., Ripoche, D., Semenov, M.A., Shcherbak, I., Steduto, P., Stöckle, C.O., Stratonovitch, P., Streck, T.,
 1077 Supit, I., Tao, F., Travasso, M., Waha, K., White, J.W., Wolf, J., 2015. Multimodel ensembles of wheat growth: many
 1078 models are better than one. Global Change Biology 21, 911-925. doi 10.1111/gcb.12768
 1079 Matthews, K.B., Rivington, M., Blackstock, K., McCrum, G., Buchan, K., Miller, D.G., 2011. Raising the bar? – The
 1080 challenges of evaluating the outcomes of environmental modelling and software. Environmental Modelling &
 1081 Software 26, 247-257. doi 10.1016/j.envsoft.2010.03.031
 1082 Meier, M.S., Stoessel, F., Jungbluth, N., Juraske, R., Schader, C., Stolze, M., 2015. Environmental impacts of organic
 1083 and conventional agricultural products – Are the differences captured by life cycle assessment? Journal of
 1084 Environmental Management 149, 193-208. doi 10.1016/j.jenvman.2014.10.006

1085 Meul, M., Van Middelaar, C.E., de Boer, I.J.M., Van Passel, S., Fremaut, D., Haesaert, G., 2014. Potential of life cycle
1086 assessment to support environmental decision making at commercial dairy farms. *Agricultural Systems* 131, 105-
1087 115. doi 10.1016/j.agsy.2014.08.006

1088 Mewes, M., Drechsler, M., Johst, K., Sturm, A., Wätzold, F., 2015. A systematic approach for assessing spatially and
1089 temporally differentiated opportunity costs of biodiversity conservation measures in grasslands. *Agricultural*
1090 *Systems* 137, 76-88. doi 10.1016/j.agsy.2015.03.010

1091 Miranda, N.D., Tuomisto, H.L., McCulloch, M.D., 2015. Meta-analysis of greenhouse gas emissions from anaerobic
1092 digestion processes in dairy farms. *Environmental Science & Technology* 49, 5211-5219. doi
1093 10.1021/acs.est.5b00018

1094 Mitchell, M.A., 2006. Using physiological models to define environmental control strategies, in: Gous, R., Fisher, C.,
1095 Morris, T.R. (Eds.), *Mechanistic Modelling in Pig and Poultry Production*. CAB International, Wallingford, Oxford,
1096 pp. 209-228.

1097 Morignat, E., Gay, E., Vinard, J.-L., Calavas, D., Hénaux, V., 2015. Quantifying the influence of ambient temperature
1098 on dairy and beef cattle mortality in France from a time-series analysis. *Environmental Research* 140, 524-534.
1099 doi 10.1016/j.envres.2015.05.001

1100 Mouysset, L., Doyen, L., Pereau, J.-C., Jiguet, F., 2014. Benefits and costs of biodiversity in agricultural public
1101 policies. *European Review of Agricultural Economics*. doi 10.1093/erae/jbu005

1102 Nardone, A., Ronchi, B., Lacetera, N., Ranieri, M.S., Bernabucci, U., 2010. Effects of climate changes on animal
1103 production and sustainability of livestock systems. *Livestock Science* 130, 57-69. doi 10.1016/j.livsci.2010.02.011

1104 Nayak, D., Saetnan, E., Cheng, K., Wang, W., Koslowski, F., Cheng, Y.-F., Zhu, W.Y., Wang, J.-K., Liu, J.-X., Moran, D.,
1105 Yan, X., Cardenas, L., Newbold, J., Pan, G., Lu, Y., Smith, P., 2015. Management opportunities to mitigate greenhouse
1106 gas emissions from Chinese agriculture. *Agriculture, Ecosystems & Environment* 209, 108-124. doi
1107 10.1016/j.agee.2015.04.035

1108 Neef, A., Neubert, D., 2011. Stakeholder participation in agricultural research projects: a conceptual framework for
1109 reflection and decision-making. *Agric Hum Values* 28, 179-194. doi 10.1007/s10460-010-9272-z

1110 Nelson, E., Mendoza, G., Regetz, J., Polasky, S., Tallis, H., Cameron, D., Chan, K.M.A., Daily, G.C., Goldstein, J., Kareiva,
1111 P.M., Lonsdorf, E., Naidoo, R., Ricketts, T.H., Shaw, M., 2009. Modeling multiple ecosystem services, biodiversity
1112 conservation, commodity production, and tradeoffs at landscape scales. *Frontiers in Ecology and the Environment*
1113 7, 4-11. doi 10.1890/080023

1114 Nelson, G.C., van der Mensbrugghe, D., Ahammad, H., Blanc, E., Calvin, K., Hasegawa, T., Havlik, P., Heyhoe, E., Kyle,
1115 P., Lotze-Campen, H., von Lampe, M., Mason d'Croz, D., van Meijl, H., Müller, C., Reilly, J., Robertson, R., Sands, R.D.,
1116 Schmitz, C., Tabeau, A., Takahashi, K., Valin, H., Willenbockel, D., 2014. Agriculture and climate change in global
1117 scenarios: why don't the models agree. *Agricultural Economics* 45, 85-101. doi 10.1111/agec.12091

1118 O'Brien, D., Shalloo, L., Patton, J., Buckley, F., Grainger, C., Wallace, M., 2012. Evaluation of the effect of accounting
1119 method, IPCC v. LCA, on grass-based and confinement dairy systems' greenhouse gas emissions. *animal* 6, 1512-
1120 1527. doi doi:10.1017/S1751731112000316

1121 O'Connor, L.J., Walkden-Brown, S.W., Kahn, L.P., 2006. Ecology of the free-living stages of major trichostrongylid
1122 parasites of sheep. *Veterinary Parasitology* 142, 1-15. doi 10.1016/j.vetpar.2006.08.035

1123 Oliver, T.H., Heard, M.S., Isaac, N.J.B., Roy, D.B., Procter, D., Eigenbrod, F., Freckleton, R., Hector, A., Orme, C.D.L.,
1124 Petchey, O.L., Proença, V., Raffaelli, D., Suttle, K.B., Mace, G.M., Martín-López, B., Woodcock, B.A., Bullock, J.M., 2015.
1125 Biodiversity and resilience of ecosystem functions. *Trends in Ecology & Evolution* 30, 673-684. doi
1126 10.1016/j.tree.2015.08.009

1127 Opio, C., Gerber, P., Mottet, A., Falcucci, A., Tempio, G., Macleod, M., Vellinga, T., Henderson, B., Steinfeld, H., 2013.
1128 Greenhouse gas emissions from ruminant supply chains: A global life cycle assessment, Rome.

1129 Pagel, J., Schurr, F.M., 2012. Forecasting species ranges by statistical estimation of ecological niches and spatial
1130 population dynamics. *Global Ecology and Biogeography* 21, 293-304. doi 10.1111/j.1466-8238.2011.00663.x

1131 Parton, W.J., Hartman, M.D., Ojima, D.S., Schimel, D.S., 1998. DAYCENT and its land surface sub-model: description
1132 and testing. *Global and Planetary Change* 19, 35-48. doi 10.1016/S0921-8181(98)00040-X

1133 Perego, A., Giussani, A., Sanna, M., Fumagalli, M., Carozzi, M., Alfieri, L., Brenna, S., Acutis, M., 2013. The ARMOSA
1134 simulation crop model: overall features, calibration and validation results. *Italian Journal of Agrometeorology-*
1135 *Rivista Italiana Di Agrometeorologia* 18, 23-38. doi

1136 Peterson, P.R., Sheaffer, C.C., Hall, M.H., 1992. Drought effects on perennial forage legume yield and quality.
1137 *Agronomy Journal* 84, 774-779. doi

1138 Popp, A., Humpenoder, F., Weindl, I., Bodirsky, B.L., Bonsch, M., Lotze-Campen, H., Muller, C., Biewald, A., Rolinski,
1139 S., Stevanovic, M., Dietrich, J.P., 2014. Land-use protection for climate change mitigation. *Nature Clim. Change* 4,
1140 1095-1098. doi 10.1038/nclimate2444

1141 Purse, B.V., Mellor, P.S., Rogers, D.J., Samuel, A.R., Mertens, P.P.C., Baylis, M., 2005. Climate change and the recent
1142 emergence of bluetongue in Europe. *Nat Rev Micro* 3, 171-181. doi 10.1038/nrmicro1090

1143 Radoń, J., Bieda, W., Lendelová, J., Pogran, Š., 2014. Computational model of heat exchange between dairy cow and
 1144 bedding. *Computers and Electronics in Agriculture* 107, 29-37. doi 10.1016/j.compag.2014.06.006
 1145 Ripple, W.J., Smith, P., Haberl, H., Montzka, S.A., McAlpine, C., Boucher, D.H., 2014. Ruminants, climate change and
 1146 climate policy. *Nature Clim. Change* 4, 2-5. doi 10.1038/nclimate2081
 1147 Robertson, A.D., Davies, C.A., Smith, P., Dondini, M., McNamara, N.P., 2015. Modelling the carbon cycle of
 1148 Miscanthus plantations: existing models and the potential for their improvement. *GCB Bioenergy* 7, 405-421. doi
 1149 10.1111/gcbb.12144
 1150 Robertson, M.P., Peter, C.I., Villet, M.H., Ripley, B.S., 2003. Comparing models for predicting species' potential
 1151 distributions: a case study using correlative and mechanistic predictive modelling techniques. *Ecological*
 1152 *Modelling* 164, 153-167. doi 10.1016/S0304-3800(03)00028-0
 1153 Rodela, R., Cundill, G., Wals, A.E.J., 2012. An analysis of the methodological underpinnings of social learning
 1154 research in natural resource management. *Ecological Economics* 77, 16-26. doi 10.1016/j.ecolecon.2012.02.032
 1155 Rotz, C.A., Montes, F., Hafner, S.D., Heber, A.J., Grant, R.H., 2014. Ammonia emission model for whole farm
 1156 evaluation of dairy production systems. *Journal of Environmental Quality* 43, 1143-1158. doi
 1157 10.2134/jeq2013.04.0121
 1158 Ryals, R., Hartman, M.D., Parton, W.J., DeLonge, M.S., Silver, W.L., 2015. Long-term climate change mitigation
 1159 potential with organic matter management on grasslands. *Ecological Applications* 25, 531-545. doi 10.1890/13-
 1160 2126.1
 1161 Scherr, S., Shames, S., Friedman, R., 2012. From climate-smart agriculture to climate-smart landscapes. *Agric &*
 1162 *Food Secur* 1, 1-15. doi 10.1186/2048-7010-1-12
 1163 Schils, R.L.M., de Haan, M.H.A., Hemmer, J.G.A., van den Pol-van Dasselaar, A., de Boer, J.A., Evers, A.G., Holshof, G.,
 1164 van Middelkoop, J.C., Zom, R.L.G., 2007. DairyWise, a whole-farm dairy model. *Journal of Dairy Science* 90, 5334-
 1165 5346. doi 10.3168/jds.2006-842
 1166 Schmitz, C., van Meijl, H., Kyle, P., Nelson, G.C., Fujimori, S., Gurgel, A., Havlik, P., Heyhoe, E., d'Croz, D.M., Popp, A.,
 1167 Sands, R., Tabeau, A., van der Mensbrugghe, D., von Lampe, M., Wise, M., Blanc, E., Hasegawa, T., Kavallari, A., Valin,
 1168 H., 2014. Land-use change trajectories up to 2050: insights from a global agro-economic model comparison.
 1169 *Agricultural Economics* 45, 69-84. doi 10.1111/agec.12090
 1170 Schneider, U.A., Havlik, P., Schmid, E., Valin, H., Mosnier, A., Obersteiner, M., Böttcher, H., Skalský, R., Balkovič, J.,
 1171 Sauer, T., Fritz, S., 2011. Impacts of population growth, economic development, and technical change on global
 1172 food production and consumption. *Agricultural Systems* 104, 204-215. doi 10.1016/j.agsy.2010.11.003
 1173 Scholten, M.C.T., 2015. Research and innovation for a competitive and sustainable animal production sector in a
 1174 climate changing Europe: linking up MACSUR with Animal Task Force. *Advances in Animal Biosciences* 6, 1-2. doi
 1175 10.1017/S2040470014000430
 1176 Schönhart, M., Nadeem, I., 2015. Direct climate change impacts on cattle indicated by THI models. *Advances in*
 1177 *Animal Biosciences* 6, 17-20. doi 10.1017/S2040470014000430
 1178 Schönhart, M., Schuppenlehner, T., Schmid, E., 2011. Integrated Bio-Economic Farm Modeling for Biodiversity
 1179 Assessment at Landscape Level, in: Flichman, G. (Ed.), *Bio-Economic Models applied to Agricultural Systems*.
 1180 Springer Netherlands, pp. 185-213.
 1181 Segnalini, M., Bernabucci, U., Vitali, A., Nardone, A., Lacetera, N., 2013. Temperature humidity index scenarios in
 1182 the Mediterranean basin. *International Journal of Biometeorology* 57, 451-458. doi 10.1007/s00484-012-0571-5
 1183 Siedlok, F., Hibbert, P., 2014. The organization of interdisciplinary research: Modes, drivers and barriers.
 1184 *International Journal of Management Reviews* 16, 194-210. doi 10.1111/ijmr.12016
 1185 Silanikove, N., Koluman, N., 2015. Impact of climate change on the dairy industry in temperate zones: Predications
 1186 on the overall negative impact and on the positive role of dairy goats in adaptation to earth warming. *Small*
 1187 *Ruminant Research* 123, 27-34. doi 10.1016/j.smallrumres.2014.11.005
 1188 Smith, L.A., Marion, G., Swain, D.L., White, P.C.L., Hutchings, M.R., 2009. The effect of grazing management on
 1189 livestock exposure to parasites via the faecal-oral route. *Preventive Veterinary Medicine* 91, 95-106. doi
 1190 10.1016/j.prevetmed.2009.05.026
 1191 Smith, P., Falloon, P.D., Körschens, M., Shevtsova, L.K., Franko, U., Romanenkov, V., Coleman, K., Rodionova, V.,
 1192 Smith, J.U., Schramm, G., 2002. EuroSOMNET – a European database of long-term experiments on soil organic
 1193 matter: the WWW metadatabase. *The Journal of Agricultural Science* 138, 123-134. doi
 1194 10.1017/S0021859601001800
 1195 Smith, P., Smith, J.U., Powlson, D.S., McGill, W.B., Arah, J.R.M., Chertov, O.G., Coleman, K., Franko, U., Frolking, S.,
 1196 Jenkinson, D.S., Jensen, L.S., Kelly, R.H., Klein-Gunnewiek, H., Komarov, A.S., Li, C., Molina, J.A.E., Mueller, T., Parton,
 1197 W.J., Thornley, J.H.M., Whitmore, A.P., 1997. A comparison of the performance of nine soil organic matter models
 1198 using datasets from seven long-term experiments. *Geoderma* 81, 153-225. doi 10.1016/S0016-7061(97)00087-6
 1199 Snow, V.O., Rotz, C.A., Moore, A.D., Martin-Clouaire, R., Johnson, I.R., Hutchings, N.J., Eckard, R.J., 2014. The
 1200 challenges – and some solutions – to process-based modelling of grazed agricultural systems. *Environmental*
Modelling & Software 62, 420-436. doi 10.1016/j.envsoft.2014.03.009

1201 Sommer, S.G., Olesen, J.E., Petersen, S.O., Weisbjerg, M.R., Valli, L., Rodhe, L., BÉLine, F., 2009. Region-specific
 1202 assessment of greenhouse gas mitigation with different manure management strategies in four agroecological
 1203 zones. *Global Change Biology* 15, 2825-2837. doi 10.1111/j.1365-2486.2009.01888.x
 1204 Soussana, J.-F., 2014. Research priorities for sustainable agri-food systems and life cycle assessment. *Journal of*
 1205 *Cleaner Production* 73, 19-23. doi 10.1016/j.jclepro.2014.02.061
 1206 Soussana, J.-F., Fereres, E., Long, S.P., Mohren, F.G.M.J., Pandya-Lorch, R., Peltonen-Sainio, P., Porter, J.R., Rosswall,
 1207 T., von Braun, J., 2012a. A European science plan to sustainably increase food security under climate change.
 1208 *Global Change Biology* 18, 3269-3271. doi 10.1111/j.1365-2486.2012.02746.x
 1209 Soussana, J.-F., Maire, V., Gross, N., Bachelet, B., Pagès, L., Martin, R., Hill, D., Wirth, C., 2012b. Gemini: A grassland
 1210 model simulating the role of plant traits for community dynamics and ecosystem functioning. *Parameterization*
 1211 *and evaluation. Ecological Modelling* 231, 134-145. doi 10.1016/j.ecolmodel.2012.02.002
 1212 Soussana, J.F., Allard, V., Pilegaard, K., Ambus, P., Amman, C., Campbell, C., Ceschia, E., Clifton-Brown, J., Czobel, S.,
 1213 Domingues, R., Flechard, C., Fuhrer, J., Hensen, A., Horvath, L., Jones, M., Kasper, G., Martin, C., Nagy, Z., Neftel, A.,
 1214 Raschi, A., Baronti, S., Rees, R.M., Skiba, U., Stefani, P., Manca, G., Sutton, M., Tuba, Z., Valentini, R., 2007. Full
 1215 accounting of the greenhouse gas (CO₂, N₂O, CH₄) budget of nine European grassland sites. *Agriculture,*
 1216 *Ecosystems & Environment* 121, 121-134. doi 10.1016/j.agee.2006.12.022
 1217 Soussana, J.F., Tallec, T., Blanfort, V., 2010. Mitigating the greenhouse gas balance of ruminant production systems
 1218 through carbon sequestration in grasslands. *animal* 4, 334-350. doi doi:10.1017/S1751731109990784
 1219 Sterk, B., van Ittersum, M.K., Leeuwis, C., 2011. How, when, and for what reasons does land use modelling
 1220 contribute to societal problem solving? *Environmental Modelling & Software* 26, 310-316. doi
 1221 10.1016/j.envsoft.2010.06.004
 1222 Stromberg, B.E., 1997. Environmental factors influencing transmission. *Veterinary Parasitology* 72, 247-264. doi
 1223 10.1016/S0304-4017(97)00100-3
 1224 Tatem, A.J., Baylis, M., Mellor, P.S., Purse, B.V., Capela, R., Pena, I., Rogers, D.J., 2003. Prediction of bluetongue
 1225 vector distribution in Europe and north Africa using satellite imagery. *Veterinary Microbiology* 97, 13-29. doi
 1226 10.1016/j.vetmic.2003.08.009
 1227 Tedeschi, L.O., Cavalcanti, L.F.L., Fonseca, M.A., Herrero, M., Thornton, P.K., 2014. The evolution and evaluation of
 1228 dairy cattle models for predicting milk production: an agricultural model intercomparison and improvement
 1229 project (AgMIP) for livestock. *Animal Production Science* 54, 2052-2067. doi 10.1071/AN14620
 1230 Thompson, V.A., Barioni, L.G., Rumsey, T.R., Fadel, J.G., Sainz, R.D., 2014. The development of a dynamic,
 1231 mechanistic, thermal balance model for *Bos indicus* and *Bos taurus*. *The Journal of Agricultural Science* 152, 464-
 1232 482. doi doi:10.1017/S002185961300049X
 1233 Thornton, P.K., 2010. Livestock production: recent trends, future prospects. *Philosophical Transactions of the*
 1234 *Royal Society B: Biological Sciences* 365, 2853-2867. doi 10.1098/rstb.2010.0134
 1235 Thorsen, S.M., Höglind, M., 2010a. Assessing winter survival of forage grasses in Norway under future climate
 1236 scenarios by simulating potential frost tolerance in combination with simple agroclimatic indices. 150, 1272-
 1237 1282. doi 10.1016/j.agrformet.2010.05.010
 1238 Thorsen, S.M., Höglind, M., 2010b. Modelling cold hardening and dehardening in timothy. *Sensitivity analysis and*
 1239 *Bayesian model comparison. Agricultural and Forest Meteorology* 150, 1529-1542. doi
 1240 10.1016/j.agrformet.2010.08.001
 1241 Tian, H., Melillo, J., Lu, C., Kicklighter, D., Liu, M., Ren, W., Xu, X., Chen, G., Zhang, C., Pan, S., Liu, J., Running, S., 2011.
 1242 China's terrestrial carbon balance: Contributions from multiple global change factors. *Global Biogeochemical*
 1243 *Cycles* 25, n/a-n/a. doi 10.1029/2010gb003838
 1244 Tilman, D., Clark, M., 2014. Global diets link environmental sustainability and human health. *Nature* 515, 518-522.
 1245 doi 10.1038/nature13959
 1246 Tixier, P., Peyrard, N., Aubertot, J.-N., Gaba, S., Radoszycki, J., Caron-Lormier, G., Vinatier, F., Mollot, G., Sabbadin, R.,
 1247 2013. Modelling interaction networks for enhanced ecosystem services in agroecosystems. *Advances in Ecological*
 1248 *Research* 49, 437-480. doi 10.1016/B978-0-12-420002-9.00007-X
 1249 Valdivia, R.O., Antle, J.M., Claessens, L., Nelson, G.C., Rosenzweig, C., Ruane, A.C., Vervoort, J., 2013. Representative
 1250 agricultural pathways and scenarios: A trans-disciplinary approach to agricultural model inter-comparison,
 1251 improvement and climate impact assessment, *Water, Food, Energy and Innovation for a Sustainable World: ASA,*
 1252 *CSSA and SSSA International Annual Meetings. ASA, CSSA and SSSA, Tampa, Florida.*
 1253 Valin, H., Sands, R.D., van der Mensbrugghe, D., Nelson, G.C., Ahammad, H., Blanc, E., Bodirsky, B., Fujimori, S.,
 1254 Hasegawa, T., Havlik, P., Heyhoe, E., Kyle, P., Mason-D'Croz, D., Paltsev, S., Rolinski, S., Tabeau, A., van Meijl, H., von
 1255 Lampe, M., Willenbockel, D., 2014. The future of food demand: understanding differences in global economic
 1256 models. *Agricultural Economics* 45, 51-67. doi 10.1111/agec.12089
 1257 van Dijk, J., David, G.P., Baird, G., Morgan, E.R., 2008. Back to the future: Developing hypotheses on the effects of
 1258 climate change on ovine parasitic gastroenteritis from historical data. *Veterinary Parasitology* 158, 73-84. doi
 1259 10.1016/j.vetpar.2008.08.006

1260 van Dijk, J., de Louw, M.D.E., Kalis, L.P.A., Morgan, E.R., 2009. Ultraviolet light increases mortality of nematode
 1261 larvae and can explain patterns of larval availability at pasture. *International Journal for Parasitology* 39, 1151-
 1262 1156. doi 10.1016/j.ijpara.2009.03.004
 1263 van Latesteijn, H.C., 1999. Land use in Europe - a methodology for policy-oriented future studies. Sdu Uitgevers,
 1264 The Hague.
 1265 van Oijen, M., Balkovič, J., Beer, C., Cameron, D.R., Ciais, P., Cramer, W., Kato, T., Kuhnert, M., Martin, R., Myneni, R.,
 1266 Rammig, A., Rolinski, S., Soussana, J.F., Thonicke, K., Van der Velde, M., Xu, L., 2014. Impact of droughts on the
 1267 carbon cycle in European vegetation: a probabilistic risk analysis using six vegetation models. *Biogeosciences* 11,
 1268 6357-6375. doi 10.5194/bg-11-6357-2014
 1269 van Paassen, A., Roetter, R.P., van Keulen, H., Hoanh, C.T., 2007. Can computer models stimulate learning about
 1270 sustainable land use? Experience with LUPAS in the humid (sub-)tropics of Asia. *Agricultural Systems* 94, 874-
 1271 887. doi 10.1016/j.agry.2006.11.012
 1272 Vital, J.-A., Gaurut, M., Lardy, R., Viovy, N., Soussana, J.-F., Bellocchi, G., Martin, R., 2013. High-performance
 1273 computing for climate change impact studies with the Pasture Simulation model. *Computers and Electronics in*
 1274 *Agriculture* 98, 131-135. doi 10.1016/j.compag.2013.08.004
 1275 Vitali, A., Segnalini, M., Bertocchi, L., Bernabucci, U., Nardone, A., Lacetera, N., 2009. Seasonal pattern of mortality
 1276 and relationships between mortality and temperature-humidity index in dairy cows. *Journal of Dairy Science* 92,
 1277 3781-3790. doi 10.3168/jds.2009-2127
 1278 Voinov, A., Bousquet, F., 2010. Modelling with stakeholders. *Environmental Modelling & Software* 25, 1268-1281.
 1279 doi 10.1016/j.envsoft.2010.03.007
 1280 von Lampe, M., Willenbockel, D., Ahammad, H., Blanc, E., Cai, Y., Calvin, K., Fujimori, S., Hasegawa, T., Havlik, P.,
 1281 Heyhoe, E., Kyle, P., Lotze-Campen, H., Mason d'Croz, D., Nelson, G.C., Sands, R.D., Schmitz, C., Tabeau, A., Valin, H.,
 1282 van der Mensbrugghe, D., van Meijl, H., 2014. Why do global long-term scenarios for agriculture differ? An
 1283 overview of the AgMIP Global Economic Model Intercomparison. *Agricultural Economics* 45, 3-20. doi
 1284 10.1111/agec.12086
 1285 Waha, K., van Bussel, L.G.J., Mueller, C., Bondeau, A., 2012. Climate-driven simulation of global crop sowing dates.
 1286 *Global Ecology and Biogeography* 21, 247-259. doi 10.1111/j.1466-8238.2011.00678.x
 1287 Weiske, A., Vabitsch, A., Olesen, J.E., Schelde, K., Michel, J., Friedrich, R., Kaltschmitt, M., 2006. Mitigation of
 1288 greenhouse gas emissions in European conventional and organic dairy farming. *Agriculture, Ecosystems &*
 1289 *Environment* 112, 221-232. doi 10.1016/j.agee.2005.08.023
 1290 Williams, J.R., Arnold, J.G., Kiniry, J.R., Gassman, P.W., Green, C.H., 2008. History of model development at Temple,
 1291 Texas. *Hydrological Sciences Journal-Journal Des Sciences Hydrologiques* 53, 948-960. doi 10.1623/hysj.53.5.948
 1292 Wilson, A., Mellor, P., 2008. Bluetongue in Europe: vectors, epidemiology and climate change. *Parasitology*
 1293 *Research* 103, 69-77. doi 10.1007/s00436-008-1053-x
 1294 Woodward, S.J.R., 2001. Validating a model that predicts daily growth and feed quality of New Zealand dairy
 1295 pastures. *Environment International* 27, 133-137. doi 10.1016/s0160-4120(01)00073-3
 1296 Wu, L., McGechan, M.B., McRoberts, N., Baddeley, J.A., Watson, C.A., 2007. SPACSYS: Integration of a 3D root
 1297 architecture component to carbon, nitrogen and water cycling-model description. *Ecological Modelling* 200, 343-
 1298 359. doi 10.1016/j.ecolmodel.2006.08.010
 1299 Yagasaki, Y., Shirato, Y., 2013. Rates and potentials of soil organic carbon sequestration in agricultural lands in
 1300 Japan: an assessment using a process-based model and spatially-explicit land-use change inventories.
 1301 *Biogeosciences Discussions* 10, 18359-18406. doi 10.5194/bgd-10-18359-2013
 1302 Yagasaki, Y., Shirato, Y., 2014. Assessment on the rates and potentials of soil organic carbon sequestration in
 1303 agricultural lands in Japan using a process-based model and spatially explicit land-use change inventories – Part 2:
 1304 Future potentials. *Biogeosciences* 11, 4443-4457. doi
 1305 Yeluripati, J.B., del Prado, A., Sanz-Cobena, A., Rees, R.M., Li, C., Chadwick, D., Tilston, E., Topp, C.F.E., Cardenas,
 1306 L.M., Ingraham, P., Gilhespy, S., Anthony, S., Vetter, S.H., Misselbrook, T., Salas, W., Smith, P., 2015. Global Research
 1307 Alliance Modelling Platform (GRAMP): An open web platform for modelling greenhouse gas emissions from agro-
 1308 ecosystems. *Computers and Electronics in Agriculture* 111, 112-120. doi 10.1016/j.compag.2014.11.016
 1309 Zobel, M., 2015. The species pool concept as a framework for studying patterns of plant diversity. *Journal of*
 1310 *Vegetation Science* Published online. doi 10.1111/jvs.12333

1311

1312