



Article (refereed) - postprint

This is the peer reviewed version of the following article:

Ralimanana, Hélène; Perrigo, Allison L.; Smith, Rhian J.; Borrell, James S.; Faurby, Søren; Rajaonah, Mamy Tiana; Randriamboavonjy, Tianjanahary; Vorontsova, Maria S.; Cooke, Robert S.C.; Phelps, Leanne N.; Savol, Ferran; Andela, Niels; Andermann, Tobias; Andriamanohera, Andotiana M.; Andriambololonera, Sylvie; Bachman, Steven P.; Bacon, Christine D.; Baker, William J.; Belluardo, Francesco; Birkinshaw, Chris; Cable, Stuart; Canales, Nataly A.; Carrillo, Juan D.; Clegg, Rosie; Clubbe, Colin; Crottini, Angelica; Damasco, Gabriel; Dhanda, Sonia; Edler, Daniel; Farooq, Harith; de Lima Ferreira, Paola; Fisher, Brian L.; Forest, Félix; Gardiner, Lauren M.; Goodman, Steven M.; Grace, Olwen M.; Guedes, Thaís B.; Hackel, Jan; Henniges, Marie C.; Hill, Rowena; Lehmann, Caroline E.R.; Lowry II, Porter P.; Marline, Lovanomenjanahary; Matos-Maraví, Pável; Moat, Justin; Neves, Beatriz; Nogueira, Matheus G.C.; Onstein, Renske E.; Papadopulos, Alexander S.T.; Perez-Escobar, Oscar A.; Phillipson, Peter B.; Pironon, Samuel; Przelomska, Natalia A.S.; Rabarimanarivo, Marina; Rabehevitra, David; Raharimampionona, Jeannie; Rajaonary, Fano; Rajaovelona, Landy R.; Rakotoarinivo, Mijoro; Rakotoarisoa, Amédée A.; Rakotoarisoa, Solofo E.; Rakotomalala, Herizo N.; Rakotonasolo, Franck; Ralaiveloarisoa, Berthe A.; Ramirez-Herranz, Myriam; Randriamamonjy, Jean Emmanuel N.; Randrianasolo, Vonona; Rasolohery, Andriambolantsoa; Ratsifandrihamanana, Anitry N.; Ravololomanana, Noro; Razafiniary, Velosoa; Razanajatovo, Henintsoa; Razanatsoa, Estelle; Rivers, Malin; Silvestro, Daniele; Testo, Weston; Torres Jiménez, Maria F.; Walker, Kim; Walker, Barnaby E.; Wilkin, Paul; Williams, Jenny; Ziegler, Thomas; Zizka, Alexander: Antonelli, Alexandre. 2022. Madagascar's extraordinary biodiversity: threats and opportunities. Science, 378 (6623), eadf1466. 14 pp. https://doi.org/10.1126/science.adf1466

This article may be used in accordance with AAAS terms and conditions.

 $\ensuremath{\mathbb{C}}$ 2022 the authors, some rights reserved; exclusive licensee American Association for the Advancement of Science

This version is available at https://nora.nerc.ac.uk/id/eprint/536855/

Copyright and other rights for material on this site are retained by the rights owners. Users should read the terms and conditions of use of this material at https://nora.nerc.ac.uk/policies.html#access

This document is the authors' final manuscript version of the journal article, incorporating any revisions agreed during the peer review process. There may be differences between this and the publisher's version. You are advised to consult the publisher's version if you wish to cite from this article.

The definitive version is available at https://www.science.org/

Contact UKCEH NORA team at <u>noraceh@ceh.ac.uk</u>

The NERC and UKCEH trademarks and logos ('the Trademarks') are registered trademarks of NERC and UKCEH in the UK and other countries, and may not be used without the prior written consent of the Trademark owner.

1 Title: Madagascar's extraordinary biodiversity: Threats and

2 opportunities

Authors: Hélène Ralimanana^{1*†}, Allison L. Perrigo^{2,3†}, Rhian J. Smith^{4,3†}, James S. Borrell⁴, Søren 3 Faurby^{2,3}, Mamy Tiana Rajaonah¹, Tianjanahary Randriamboavonjy¹, Maria S. Vorontsova⁴, 4 Robert S. C. Cooke^{5,2,3}, Leanne N. Phelps^{6,7}, Ferran Sayol^{,8,3}, Niels Andela⁹, Tobias 5 Andermann^{10,11,2,3}, Andotiana M. Andriamanohera¹, Sylvie Andriambololonera¹², Steven P. 6 Bachman⁴, Christine D. Bacon^{2,3}, William J. Baker⁴, Francesco Belluardo^{13,14,15}, Chris 7 Birkinshaw^{12,16}, Stuart Cable⁴, Nataly A. Canales¹⁷, Juan D. Carrillo^{18,3,11,19}, Rosie Clegg^{20,4}, Colin 8 Clubbe⁴, Angelica Crottini^{13,14,15}, Gabriel Damasco^{21,2}, Sonia Dhanda⁴, Daniel Edler^{22,2,3}, Harith 9 Farooq^{2,3,23}, Paola de Lima Ferreira^{24,2,3}, Brian L. Fisher²⁵, Félix Forest⁴, Lauren M. Gardiner²⁶, 10 11 Steven M. Goodman^{27,28}, Olwen M. Grace⁴, Thaís B. Guedes²⁹, Jan Hackel⁴, Marie C. Henniges^{4,30}, Rowena Hill^{4,30}, Caroline E.R. Lehmann^{7,6}, Porter P. Lowry II^{16,31}, 12 Lovanomenjanahary Marline^{1,3,27}, Pável Matos-Maraví^{24,3}, Justin Moat⁴, Beatriz Neves^{32,3}, 13 Matheus G. C. Nogueira^{32,33,3}, Renske E. Onstein^{34,35}, Alexander S. T. Papadopulos³⁶, Oscar A. 14 Perez-Escobar⁴, Peter B, Phillipson^{16,31}, Samuel Pironon^{4,37}, Natalia A, S, Przelomska^{4,38}, Marina 15 Rabarimanarivo¹², David Rabehevitra¹, Jeannie Raharimampionona¹², Fano Rajaonary¹², Landy 16 R. Rajaovelona¹, Mijoro Rakotoarinivo³⁹, Amédée A. Rakotoarisoa¹, Solofo E. Rakotoarisoa¹, 17 Herizo N. Rakotomalala¹, Franck Rakotonasolo¹, Berthe A. Ralaiveloarisoa¹, Myriam Ramirez-18 Herranz^{40,3,41}, Jean Emmanuel N. Randriamamonjy¹, Vonona Randrianasolo¹, Andriambolantsoa 19 Rasolohery⁴², Anitry N. Ratsifandrihamanana⁴³, Noro Ravololomanana¹², Velosoa Razafiniary¹, 20 Henintsoa Razanajatovo¹, Estelle Razanatsoa⁴⁴, Malin Rivers⁴⁵, Daniele Silvestro^{11,19,2,3}, Weston 21



- 22 Testo^{28,2,3}, Maria F. Torres Jiménez^{46,2,3}, Kim Walker^{4,47}, Barnaby E. Walker⁴, Paul Wilkin⁴, Jenny
- 23 Williams⁴, Thomas Ziegler^{48,49}, Alexander Zizka⁵⁰, Alexandre Antonelli^{2,3,4,51*†}.

24

25 Affiliations:

- ¹ Royal Botanic Gardens, Kew, Kew Madagascar Conservation Centre, Antananarivo,
 Madagascar.
- ² Department of Biological and Environmental Sciences, University of Gothenburg, Gothenburg,
 Sweden.
- ³Gothenburg Global Biodiversity Centre, University of Gothenburg, Gothenburg, Sweden.
- ⁴Royal Botanic Gardens, Kew, Richmond, Surrey, UK.
- ⁵ UK Centre for Ecology and Hydrology, Wallingford, UK.
- ⁶ School of GeoSciences, University of Edinburgh, Edinburgh, UK.
- ⁷ Royal Botanic Garden Edinburgh, Edinburgh, UK.
- 35 ⁸ Centre for Biodiversity and Environment Research, Department of Genetics, Evolution and
- 36 Environment, University College London, London, UK.
- ⁹ School of Earth and Environmental Sciences, Cardiff University, Cardiff, Wales, UK.
- ¹⁰ Department of Organismal Biology, SciLifeLab, Uppsala University, Sweden.
- ¹¹ Department of Biology, University of Fribourg, Fribourg, Switzerland.
- 40 ¹² Missouri Botanical Garden, Madagascar Program, Antananarivo, Madagascar.
- 41 ¹³ CIBIO, Centro de Investigação em Biodiversidade e Recursos Genéticos, InBIO Laboratório
- 42 Associado, Universidade do Porto, Vairão, Portugal.
- 43 ¹⁴ Departamento de Biologia, Faculdade de Ciências, Universidade do Porto, Porto, Portugal
- ¹⁵ BIOPOLIS Program in Genomics, Biodiversity and Land Planning, CIBIO, Campus de Vairão,
- 45 Vairão, Portugal.
- 46 ¹⁶ Missouri Botanical Garden, St Louis, Missouri, USA.
- 47 ¹⁷ Natural History Museum of Denmark, University of Copenhagen, Copenhagen, Denmark.
- 48 ¹⁸ CR2P, Muséum National d'Histoire Naturelle, Paris, France.
- 49 ¹⁹ Swiss Institute of Bioinformatics, Fribourg, Switzerland.
- ²⁰ Department of Geography, University of Exeter, Exeter, Devon, UK.
- ²¹ Departamento de Botânica e Zoologia, Universidade Federal do Rio Grande do Norte, Natal,
- 52 Rio Grande do Norte, Brazil.
- ²² Integrated Science Lab, Department of Physics, Umeå University, Umeå, Sweden.
- ²³ Faculty of Natural Sciences, Lúrio University, Pemba, Cabo Delgado Province, Mozambique.
- ²⁴ Biology Centre CAS, Institute of Entomology, České Budějovice, Czech Republic.
- ²⁵ California Academy of Sciences, San Francisco, California, USA.
- ²⁶ Cambridge University Herbarium, Department of Plant Sciences, University of Cambridge,
- 58 Cambridge, UK.
- 59 ²⁷ Association Vahatra, Antananarivo, Madagascar.
- ²⁸ Field Museum of Natural History, Chicago, Illinois, USA.
- ²⁹ Instituto de Biologia, Universidade Estadual de Campinas, Unicamp, Campinas, São Paulo,
- 62 Brazil.



- ⁶³ ³⁰ School of Biological and Behavioural Sciences, Queen Mary University of London, London,
- 64 UK.
- ³¹ Institut de Systématique, Évolution, et Biodiversité (ISYEB), Muséum National d'Histoire
 Naturelle, Paris, France.
- ³² Museu Nacional, Universidade Federal do Rio de Janeiro, Rio de Janeiro, Brazil.
- ³³ Universidade Federal do Rio de Janeiro, Rio de Janeiro, Brazil.
- ³⁴ Naturalis Biodiversity Center, Darwinweg 2, 2333CR Leiden, the Netherlands
- ³⁵ German Centre for Integrative Biodiversity Research (iDiv) Halle-Jena-Leipzig, Leipzig,
- 71 Germany.
- ³⁶ School of Natural Sciences, Bangor University, Bangor, Gwynedd, Wales, UK.
- ³⁷ UN Environment Programme World Conservation Monitoring Center (UNEP-WCMC),
 Cambridge, UK.
- ³⁸ Department of Anthropology, Smithsonian National Museum of Natural History, Washington,
 D.C., USA.
- ³⁹ Department of Plant Biology and Ecology, University of Antananarivo, Antananarivo,
 Madagascar.
- ⁴⁰ Instituto de Ecología y Biodiversidad, University of La Serena, La Serena, Chile.
- 80 ⁴¹ Programa de Doctorado en Biología y Ecología Aplicada, Universidad Católica del Norte,
- 81 Universidad de La Serena, La Serena, Chile.
- 82 ⁴² Ileiry Geospatial Services, Antananarivo, Madagascar.
- ⁴³ WWF, Antananarivo, Madagascar.
- ⁴⁴ Plant Conservation Unit, Department of Biological Sciences, University of Cape Town, South
 Africa.
- ⁴⁵ Botanic Gardens Conservation International, Kew, Richmond, Surrey, UK.
- ⁴⁶ Institute of Biosciences, Life Sciences Centre, Vilnius University, Lithuania.
- ⁴⁷ Royal Holloway, University of London, Egham, Surrey, UK.
- ⁴⁸Cologne Zoo, Cologne, Germany.
- ⁴⁹ Institute of Zoology, University of Cologne, Cologne, Germany.
- ⁵⁰ Department of Biology, Philipps-University Marburg, Marburg, Germany.
- ⁵¹ Department of Biology, University of Oxford, Oxford, UK.
- 93
- 94 * Correspondence to: <u>H.Ralimanana@kew.org</u>; <u>a.antonelli@kew.org</u>
- 95 † Authors contributed equally
- 96

97 Abstract:

- 98 Madagascar's unique biota is heavily impacted by human activity and under intense threat. Here,
- 99 we review the current state of knowledge on the conservation status of Madagascar's terrestrial
- 100 and freshwater biodiversity by presenting data and analyses on documented and predicted species-
- 101 level conservation status, the most prevalent and relevant threats, *ex situ* collections and programs,
- 102 and the coverage and comprehensiveness of protected areas. The existing terrestrial protected area



103 network in Madagascar covers 10.4% of its land area and includes at least part of the range of the 104 majority of described native species of vertebrates with known distributions (97.1% of freshwater 105 fishes, amphibians, reptiles, birds and mammals combined) and plants (67.7%). The overall figures 106 are higher for threatened species (97.7% of threatened vertebrates and 79.6% of threatened plants 107 occurring within at least one protected area). IUCN Red List assessments and Bayesian neural 108 network analyses for plants identify overexploitation of biological resources and unsustainable 109 agriculture as the most prominent threats to biodiversity. We highlight five opportunities for action 110 at multiple levels to ensure that conservation and ecological restoration objectives, programs and 111 activities take account of complex underlying and interacting factors and produce tangible benefits 112 for the biodiversity and people of Madagascar.

113

114 One Sentence Summary: Current knowledge on Madagascar's biodiversity and its decline 115 indicates an urgent need for inclusive actions.

116 Main text:

117 Madagascar's biota, the result of millions of years of evolution in relative isolation, is both unique 118 and under threat. At the same time as the scientific description of new species is accelerating (1), 119 so is the overall rate of extinction (2), and many species may be disappearing before they are even 120 documented. In this review, we aim to consolidate information on the conservation status of some 121 of the main elements of Madagascar's biodiversity, evaluate the many and varied threats faced by 122 species assessed under the criteria for the International Union for Conservation of Nature (IUCN) 123 Red List of Threatened Species, and provide some perspectives on future opportunities to ensure 124 the future of this hyperdiverse and unique biota.

125

126 Threats to Madagascar's biodiversity

127 Madagascar's biodiversity is in decline, with some groups more threatened than others (Fig. 1). In 128 our review of threatened species, we follow the IUCN Red List data (3) and threat categories (4), 129 unless otherwise specified. Threatened species are those listed as Critically Endangered (CR), 130 Endangered (EN) or Vulnerable (VU). At one extreme, 22% (35 species) of assessed birds are 131 threatened, while, at the other end of the scale, approximately 73% (66 species) of freshwater 132 fishes and 75% (173 species) of magnoliid plants are threatened. Trees are particularly important 133 in terms of their broad ecological functions and human uses, and 63% of the 3,118 assessed tree 134 species in Madagascar are threatened (5). Humans have impacted the environment since arrival on 135 Madagascar, not only in recent years. To avoid a shifting baseline effect, it is necessary to view 136 changes in light of human settlement beginning hundreds or even thousands of years ago (1). For 137 example, despite the relatively low proportion of bird species currently threatened with extinction,

138 Madagascar has already lost at least 14 species (7% of all species) that were present when humans 139 first settled the island (Fig. 1). The rate of anthropogenic extinction is even higher in mammals, 140 with 23 species (10%) extirpated since first human settlement. Vertebrate extinctions include the 141 loss of lineages representing millions of years of evolution – e.g., the sloth-, koala- and monkey-142 lemurs (families Palaeopropithecidae, Megaladapidae, and Archaeolemuridae) and two species of 143 hippopotamus (family Hippopotamidae). The extinction of four species of elephant birds (order 144 Appyornithiformes) represents the global loss of a functionally unique clade (6, 7). Extinctions, 145 especially those of megafauna such as these, have broad scale implications for ecosystem 146 functioning (6-8).

147 In total, 13 endemic animal species are listed as Extinct (EX), defined as extinctions after 1500 148 AD, and an additional 33 are listed as Extinct Prehistorically [EP], defined as anthropogenic 149 extinctions prior to 1500 AD (see (9) for a full list of documented anthropogenic extinctions before 150 1500 AD). A further nine have been categorized as Critically Endangered (Possibly Extinct) – 151 CR(PE). For plants, no species has been assessed as Extinct, and only one species (Aloe silicicola) 152 is categorized as Extinct in the Wild (EW). A further 118 plant species are listed by IUCN as 153 CR(PE) (111 spp.) or Critically Endangered (Possibly Extinct in the Wild) – CR(PEW) (7 spp.). 154 Of those currently listed as CR(PE), five species are present in *ex situ* living collections, and their status should therefore be updated to CR(PEW) (3, 10). 155

Malagasy species feature prominently among animal groups that have been considered by the EDGE of Existence program (*11-13*), which ranks species according to their evolutionary distinctiveness and the level of threat they face (EDGE = Evolutionary Distinct and Globally Endangered). Almost one in five species of amphibians (18 spp.), reptiles (17 spp.), and mammals

(17 spp.) in the top 100 EDGE species of each group are found in Madagascar (13). Yet only one
in 20 (4 spp.) of the top 100 EDGE species of birds are found on the island.

Given the narrow geographic range of many Malagasy species (e.g., (14)), numerous undetected anthropogenic extinctions are likely to have taken place (15), such as CR *Aloe* species, which may have become extinct in the wild since they were last recorded. This may be especially pronounced in groups with high levels of micro-endemism, for example freshwater fishes and amphibians (16). Ascertaining extinction events is difficult due to sampling biases, insufficient taxonomic knowledge regarding the morphological features of extant species, and the challenges of comparisons with fossil and subfossil remnants in certain groups, such as frogs (e.g., (17)).

169

170 Reliability of species conservation assessments

171 Conservation assessments rely on taxonomic classification, and different opinions on species 172 limits and numbers may influence the proportion of threatened species (e.g., (18)). This proportion 173 may also be biased by an over-assessment of well-known and widespread taxa, or, alternatively, 174 range-restricted species that are more likely to be threatened. To investigate indications of bias, 175 we calculated the fraction of threatened species across different plant groups based on two sets of 176 species: taxa with full threat-status assessments in the Red List compiled by the IUCN and their 177 partners (19); and those estimated with a Bayesian neural network approach (Fig. 1; (9, 20)), which 178 inferred the threat status for all remaining species. Using this method, we predicted the threat status 179 of 8,821 species with an estimated test accuracy of >65%. All taxa with a full threat-status 180 assessment were included, although some assessments may be out of date and could underestimate 181 threat levels.

182 The neural network approach combined with current IUCN assessments revealed a similar fraction 183 of species inferred to be threatened across most taxonomic groups (Fig. 1). Large deviations from 184 the proportion of threatened species in the current IUCN assessments occur in the ferns and 185 lycophytes, and to a lesser extent the magnoliids. The neural network results combined with the 186 known IUCN categories predicted a far higher proportion of threatened ferns and lycophytes (146 187 of 306 spp; 47.7% [95% CI: 38.5-56.7%]) than reflected in published IUCN assessments (1 of 33 188 spp; 3.0%), suggesting a bias towards assessing more common species. In the magnoliids, the 189 combined results predict a lower proportion of threatened species (211 of 294 spp; 71.8% [95% CI: 190 68.0-75.9%]) compared to published IUCN assessments alone (173 of 225 spp; 76.9%), 191 suggesting a bias towards assessing rare species in that group.

192

193 Genetic erosion

194 The reduction of genetic diversity within species resulting from the extirpation of 195 subpopulations is a crucial, yet easily overlooked, facet of biodiversity loss that is often a precursor 196 to extinction. Genetic erosion has negative effects on the individual fitness, the health of 197 populations, and a species' ability to adapt to changing environments, reducing their resilience to 198 further change, and potentially incurring extinction debt (21, 22). In practice, genetic factors are 199 not directly incorporated into IUCN assessments, which are based on measures of the probability 200 of extinction due to population declines, restricted geographic ranges, and small population sizes 201 (23).

The reduction in population sizes of wild plants and animals, together with their fragmentation and
 isolation, is generally expected to increase inbreeding and genetic load, reducing genetic diversity

204 and fitness over time (22, 24). The few studies of intraspecific diversity in Malagasy species to 205 date reveal that some species have maintained high genetic diversity in spite of habitat 206 fragmentation (e.g., (25, 26)), whereas others have relatively low diversity, possibly as a result of 207 anthropogenic effects (e.g., (25, 27-29)). Results differ even within species, such as in the palm 208 Beccariophoenix madagascariensis, in which only some populations show strong signals of 209 inbreeding, reflected by an excess of homozygotes (30). It is important to note that under some 210 circumstances, population decline may outstrip the speed with which genetic diversity is eroded 211 due to inbreeding. Estimates of heterozygosity may therefore not indicate the true genetic health 212 and long-term prospects of populations when considered in isolation (31, 32).

213 A more powerful, although less explored, approach is to use coalescence-based demographic 214 modeling, which uses genome-wide data to estimate the longer-term trends in population size, 215 providing more information than metrics of contemporary genetic diversity alone (25, 33). In 216 Cheirogaleus dwarf lemurs, genomic analysis suggests that four species have experienced 217 population size declines in the last 50,000 years, with one decline (C. cf. medius) starting as long 218 as 300,000 years ago – all clearly in pre-human times and resulting in lower genetic diversity (29). 219 In contrast, another genomic study shows that five out of ten analyzed plant species with varying 220 extinction risk have experienced substantial population declines since human colonization of 221 Madagascar (25). In the golden-crowned sifaka (Propithecus tattersalli) (26), mouse lemurs 222 (*Microcebus* spp.) (28), *Mantella* frogs (34), and the Milne-Edwards' sportive lemur (*Lepilemur* 223 edwardsi) (35) demographic declines also appear to have taken place after the arrival of humans 224 on the island (although the inherent uncertainties of mutation rates in the microsatellite data used 225 makes the timing of these declines less certain).

The risks of inbreeding and increased genetic load may represent substantial and likely underestimated longer-term threats to the survival of Malagasy species. This is especially relevant considering the high level of fragmentation of native habitats in some vegetation types, such as the humid forests, and is worthy of further investigation.

230

231 Predicting future extinction: direct drivers of loss

232 Identifying direct threats is part of the IUCN Red List Assessment process, and even species that 233 are not explicitly threatened (i.e., those that are Least Concern [LC], Near Threatened [NT], or 234 Data Deficient [DD]) can still have threats listed. Here we discuss these threats and how they apply 235 to all species. Our analysis of IUCN assessments indicates that overexploitation and agriculture 236 are the most frequently listed threats to Malagasy fauna (excluding invertebrates) and flora (Fig. 237 2), mirroring global findings (36). Overexploitation is unsustainable biological resource use as 238 defined by the IUCN (37), including hunting and collecting for subsistence use or 239 national/international trade. Overexploitation is linked in some cases to illegal harvesting – for 240 example, the illegal logging of rosewood for trade (*Dalbergia* spp.) – which is banned under the 241 Convention on International Trade in Endangered Species of Wild Fauna and Flora since 2013 and 242 under Malagasy law since 2010.

We estimated that 62.1% of vertebrates and 87.1% of plants are threatened by overexploitation and that 56.8% of vertebrates and 87.8% of plants are threatened by agriculture. These two major threats, almost equal in magnitude (Fig. 2), have different modes of impact – overexploitation is more targeted and tends to occur over relatively restricted areas compared to the broad effects of land clearance for agriculture.

248 Agriculture, and to a lesser extent overexploitation, are also the primary causes of deforestation in 249 Madagascar. Approximately 44% of the land area covered by native forest in 1953 was deforested 250 by 2014 (38). The rate of deforestation has steadily increased, reaching 99.0 kha/yr between 2010 251 and 2014 (38), and according to Global Forest Watch remains very high at 72.9 kha/yr (2014-252 2020) (39). Deforestation in Madagascar reflects global patterns (40) and is primarily driven by 253 the small-scale but widespread practice of swidden agriculture (also known as shifting cultivation; 254 in Madagascar referred to as *tavy* for rice cultivation in humid and subhumid areas, and *hatsake* 255 for cassava and maize in dry and subarid areas). Additionally, cash crop production, particularly 256 maize and peanut, has become a major driver of deforestation (41), alongside the production of 257 products for international markets, such as forest-derived vanilla (42). The most frequent threats 258 listed for plants and vertebrates suggest that this trend of increasing deforestation rates will 259 continue, with forest loss and degradation a consequence of clearance of land for agriculture, 260 potentially associated with small-scale fire activity (43) and overexploitation through selective 261 logging and highly targeted activities such as the collection of palm hearts. Additionally, natural 262 system modifications (threats from actions that convert or degrade habitat, e.g., anthropogenic fire 263 in forests or changes in water management; Fig. 2), adds to deforestation and threatens 23.2% of 264 vertebrates and is estimated to threaten 68.9% of plants. Some predictions indicate that in the 265 absence of an effective strategy against deforestation, 38–93% of forest present in 2000 will be no 266 longer present in 2050 (41).

For vertebrates, the greatest threat after overexploitation and agriculture is 'invasive and problematic species and emerging infectious diseases' (referred to as invasives/diseases in Fig. 2), which impacts 27% of all species (360 spp.; Fig. 2). This category includes non-native invasive species, as well as problematic native species and diseases of any origin. Changes in habitat due

271 to the spread of non-native plant species can have a large effect, and one study reports that of a 272 total of 546 naturalized non-native plants in Madagascar, 101 have been found to display invasive 273 characteristics (44). Many non-native plants, such as the Mexican yellow pine (*Pinus patula*) in 274 terrestrial systems (45), and common water hyacinth (*Pontederia crassipes*) in freshwater systems 275 (46), are aggressively invasive and transformative in semi-natural habitats, and are clearly 276 impacting native fauna and flora. Even within reserves and protected areas, the issue can be 277 pronounced. For example, three species of invasive/problematic plants – strawberry guava 278 (Psidium cattleyanum), Molucca raspberry (Rubus moluccanus), and wild cardamom (Aframomum 279 angustifolium) - together occupy 17.6% of the Betampona Nature Reserve (47) and are also 280 widespread in Ranomafana National Park and other protected areas.

281 Not all impacts are negative, however, and there is some evidence to suggest that, due to their 282 potential for faster growth, some non-native plants are better able to combat the rapid 283 fragmentation of native vegetation, and may be beneficial for endemic vertebrates, providing 284 refuge, food, and vegetation corridors, while also improving human livelihoods (48). The potential 285 for such species to become invasive or readily burn must however be fully considered before embarking on any planting initiatives (49). In addition, effects must be considered at different 286 287 scales. For examples, the presence of strawberry guava has been reported to locally increase 288 species richness in frugivores, but as they are primary dispersers of the seed this further contributes 289 to the spread and to associated changes in floral and faunal community structure and reduction in 290 taxonomic richness (50).

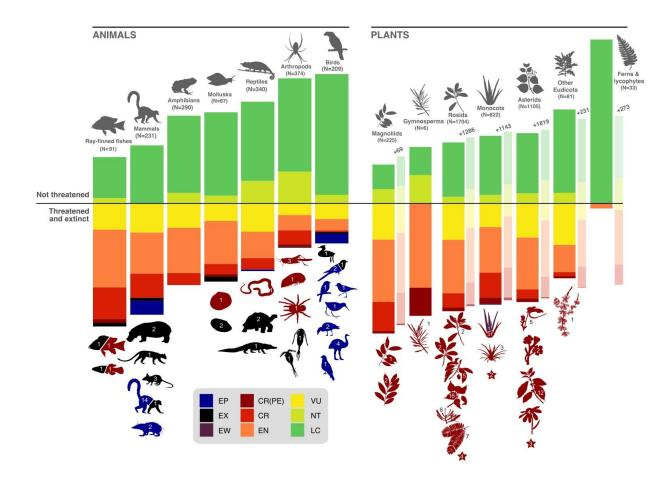
Non-native vertebrates have also had marked and diverse impacts, which we also here illustrate with some examples. Introduced rats (*Rattus rattus*; present since at least the 14th century) are now ubiquitous, even in remote areas, and there is evidence that their presence is associated with

294 declines in native small mammals (51). In freshwater habitats, competition and predation by exotic 295 fish species is considered a major factor in the decline of native freshwater fish (52), which have 296 been completely replaced by non-native species across much of the Central Highlands and western 297 areas (53). While not yet listed in current assessments, the recent invasion of the toxic Asian 298 common toad (Duttaphrynus melanostictus), along with the predicted vulnerability of most native 299 vertebrates to its toxins (54), is expected to represent a new threat to many nocturnal carnivores. 300 The effects of other introduced and naturalized animals on native biodiversity are not well studied; 301 this includes widely occurring species such as dogs (*Canis familiaris*), cats (*Felis catus*), the 302 common myna (Acridotheres tristis), and the marbled crayfish (Procambarus virginalis). The 303 threat of emerging infectious diseases is primarily driven by the occurrence of the chytrid fungus 304 Batrachochytrium dendrobatidis, widely documented across Madagascar over the last decade and 305 a potential threat to all amphibians, although no mass mortalities associated with chytridiomycosis 306 have been reported in the country (55). Species often face multiple threats at the same time, 307 although the impact of each threat can vary between species (Fig. 2).

Among vertebrates, amphibians have the highest number of IUCN-identified threats per species (Fig. 2A), with a mean of 4.8 threats per species, followed by mammals (mean 2.5 threats/species), and reptiles (mean 2.2 threats/species). For plants (Fig. 2B), magnoliids have the most threats per species (mean 2.9 threats/species), followed by rosids (mean 2.8 threats/species), and other eudicots (mean 2.8 threats/species). Although there might be some variation in the perception and documentation of threats between the specialists carrying out assessments, all follow the same protocols (*4*).

The number and relative impact of these threats may change in coming decades. The impact of climate change on Malagasy biodiversity remains understudied and it is not currently indicated in

IUCN assessments as a major threat. However, this impact is expected to increase in the future 317 318 (56-59), and could potentially result in synergistic negative effects with unsustainable agriculture 319 associated with land clearance, invasive alien species, and inappropriate management of fire 320 regimes that can increase future fire risk (43, 56, 57, 60). Extinctions in one group could also have 321 effects on others that depend on them, such as in cases of strong plant–animal mutualisms (61, 62). 322 Although coextinction is hard to quantify, with substantial knowledge and data gaps (63), models 323 suggest that the effects of extinction can be amplified as a result of the interactions between species 324 within and between trophic levels, with the potential to lead to secondary and even cascading 325 extinctions (64, 65).



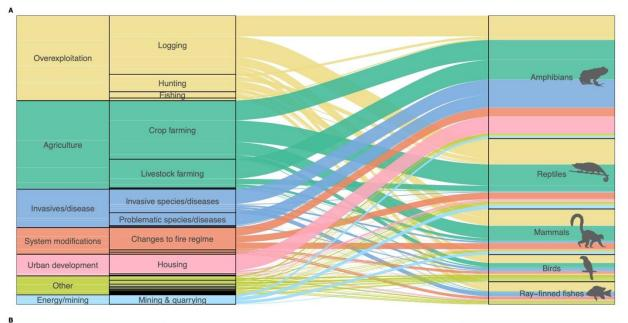
326

327

328	Fig. 1. Madagascar's threatened and lost biodiversity. IUCN Red List assessment categories
329	of major groups of plants and animals from Madagascar. Assessment categories and coloration
330	follow the standards used by the IUCN Red List. Category distributions for animal groups
331	include ray-finned fishes, (Actinopterygii, freshwater species only, N=91), mammals
332	(Mammalia, N=231 species), amphibians (Amphibia, N=296), mollusks (Mollusca, N=67),
333	reptiles (Reptilia, N=340), arthropods (Arthropoda, N=374), and birds (Aves, N=209). Category
334	distributions for plants, indicated with saturated, wider bars, include magnoliids (N=225),
335	gymnosperms (N=6), rosids (N=1,704), monocots (N=822), asterids (N=1,105 species), other
336	eudicots (N=81), and ferns & lycophytes (N=33). Thinner, unsaturated bars indicate the relative
337	proportion of plant taxa in each threat category for IUCN Red List assessments combined with
338	the taxa where the threat category was predicted in a Bayesian neural network analysis: asterids
339	(N=2,924 species), rosids (N=2,990), other eudicots (N=312), magnoliids (N=294), monocots
340	(N=1,965), and ferns & lycophytes (N=306). The number indicated above each bar with "+" is
341	the number of taxa for which the threat category was predicted using the neural network analysis.
342	IUCN Red List Assessment categories include Least Concern (LC) and Near Threatened (NT),
343	together making up the "not threatened" category; while Vulnerable (VU); Endangered (EN);
344	Critically Endangered (CR); Critically Endangered, Possibly Extinct (CR(PE)); Extinct in the
345	Wild (EW); Extinct (EX; i.e., extinct after 1500 CE), and Extinct Prehistorically (EP; sensu (66),
346	i.e., extinct before 1500 CE but with dated records within the last 130,000 years) make up the
347	group "threatened and extinct." Silhouettes below the bars depict taxonomic orders with EP, EX,
348	EW, and CR(PE) species, with the number of species in each category per order. For some plant
349	groups, additional orders with single CR(PE) species are indicated with a star. Depicted orders
350	are, from left to right and top to bottom: Perciformes, Cyprinodontiformes, Cetartiodactyla,
351	Carnivora, Rodentia, Primates, Afrosoricida, Venerida, Unionoida, Perciformes,

15

- 352 Cyprinodontiformes, Squamata, Testudines, Crocodilia, Orthoptera, Spirobolida, Araneae,
- 353 Calanoida, Cyclopoida, Podicipediformes, Cuculiformes, Coraciiformes, Charadriiformes,
- 354 Gruiformes, Anseriformes, Aepyornithiformes, Accipitriformes, Laurales, Magnoliales, Pinales,
- 355 Oxalidales, Sapindales, Myrtales, Malvales, Malpighiales, Fabales, Asparagales, Poales,
- 356 Ericales, Boraginales, Gentianales, Asterales, Saxifragales.
- 357





359 Fig. 2. Threats to Malagasy biodiversity. Alluvial plots showing threats, as defined by the IUCN, 360 and their associations with major groups of terrestrial and freshwater (A) vertebrates (1,332 species 361 with IUCN assessments, of which 993 species have at least one listed threat) and (B) plants (9,268 362 species with IUCN assessments or predictions, all of which have at least one listed threat; includes 363 gymnosperms [6 species], which could not be visualized). Widths of the boxes/lines reflect the 364 number of species impacted by each threat. Threats for vertebrates are further divided into sub-365 threats, whereas only the highest threat classification was available for assessed plants. The 366 estimates for plants include predictions for unassessed species based on a Bayesian neural network 367 analysis (9). The color scheme is consistent across panels. The "Other" threat class includes 368 Pollution, Climate change, Transportation, and Human disturbance, plus Invasives/diseases for 369 plants. Some threat classes have been renamed for brevity/clarity, including the IUCN category 370 "biological resource use", which is labeled "overexploitation" here and in the text, for brevity and 371 in line with IPBES terminology (36).

372

373 Conservation efforts and effectiveness

374 Protected Areas

Protected areas (PAs) are the central political and scientific accomplishment of Madagascar's conservation strategy. The network has been continuously developed since the first PA was established in 1927 (*67-71*). Our data compilation shows that the network now encompasses 10.4% of the land area of Madagascar, having grown by more than a third over the last two decades (Fig. 3). This recent and extensive designation of new PAs was carried out via a multi-stakeholder consultative process, in combination with data and literature analyses, through the Durban Vision

381 initiative conceived in 2003. In addition to preserving diverse ecosystems and landscapes, the 382 focus has been on species groups for which sufficient diversity and distribution data were 383 available, primarily vertebrates (including birds, mammals, amphibians, and reptiles), and some 384 plant groups. Despite the production of considerable new data since the Durban Vision began (e.g., 385 many newly described species; (1), the network designed during that process remains highly 386 taxonomically comprehensive. From a global perspective, the PA network also excels at capturing 387 the vast majority of Madagascar's many EDGE species: 14 out of 18 amphibians, 15 out of 17 388 reptiles, 16 out of 17 mammals, and all four birds (13).

As of November 2020, there were 110 terrestrial PAs with permanent protected status in Madagascar, covering 61,300 km² across the country (Fig. 3) (*70*, *72*, *73*). Eleven of these are "orphan PAs" – sites abandoned by their former managers with responsibility reverting to the Ministry of Environment and Sustainable Development (*70*). An additional 89 sites (15,200 km²), predominantly comprising Key Biodiversity Areas (KBAs), are not under formal protection (*70*, *72*, *74*, *75*).

395 The long-term security and effective management of Madagascar's PAs is therefore crucial to 396 addressing the country's biodiversity challenges. Providing evidence of their effectiveness and co-397 benefits, such as ecosystem service provision, will be critical to securing ongoing support and 398 management from local communities, as well as from local and national governments. However, 399 measuring PA effectiveness is challenging (e.g., at avoiding deforestation, or providing alternative 400 livelihoods) while accounting for numerous covariates (76), particularly in Madagascar with 401 comparatively little long-term biodiversity monitoring data (77). Recent counterfactual analyses 402 (78) have sought to address this question by identifying protected and non-protected sites that are 403 similar across multiple social and environmental variables, and then comparing indicators of

404 conservation effectiveness, such as deforestation rate. These analyses indicate that PAs have a405 small, but significant, effect at reducing deforestation (9).

406 We show that since 1990, human impacts have measurably increased across all terrestrial PAs 407 (Table S8 (9)), a trend documented worldwide (76). Human activity by local communities inside 408 PAs is not necessarily detrimental to biodiversity, and land use and conservation are therefore not 409 mutually exclusive. Nevertheless, land conversion and unsustainable exploitation remain major 410 drivers of biodiversity loss. This suggests that protecting and realizing the potential of 411 Madagascar's comprehensive PA network will require the application of rigorous monitoring and 412 evaluation strategies, matched with extensive community collaboration, to understand co-benefits 413 and minimize detrimental human impacts.

414 Scores for deforestation and management effectiveness – for example, from the self-reported 415 Management Effectiveness Tracking Tool (79) – have been the main metrics used to monitor 416 effectiveness to date. However, these are not always reliable indicators of management 417 effectiveness (77). New and expanded capacity of variables such as remote-sensed fire and stable 418 night lights, with increased temporal resolution, offer promising new monitoring opportunities. 419 How fire is associated with land transformation in Madagascar has been discussed in the literature 420 but only recently quantitatively assessed (43), demonstrating that tree loss anomalies are highest 421 in environments where landscapes-scale fire (>21 ha) does not occur, and where the role of small-422 scale fires (<21 ha) requires close and urgent investigation. We show that trends in anthropogenic 423 fire are variable, increasing in some areas of forest vegetation in the north, east, and west but 424 decreasing in grassland-woodland mosaic vegetation across central Madagascar (Fig. 4A, B). 425 Forest loss also reflects this pattern, primarily occurring in the humid forest biome in the east, but 426 also in dry forest and spiny forest in the west (Fig. 4C, D). Deforestation and land use conversion

427 remain key challenges to conservation in Madagascar, and improved remote-sensing will 428 accelerate monitoring and developing understanding on the effectiveness of PAs and other 429 conservation measures.

430

431 Ex situ conservation and restoration

432 Living plant collections in botanic gardens and seed banks represent invaluable sources of 433 taxonomic and genetic diversity for immediate conservation and research, and should continue to 434 support restoration efforts. Globally, 29.6% of all known native Malagasy plant species (23.1% of 435 endemic species and 23.1% of native threatened species) are held in botanic gardens, with 15.5% 436 held in Madagascar (10), where their cultivation is sometimes linked to educational programs and 437 community engagement, essential to raising awareness of biodiversity and conservation issues. 438 The Millennium Seed Bank Partnership in Madagascar, initiated in 1996, hosts collections of an 439 estimated 3,500 native Malagasy species, including members of four of the five endemic plant 440 families and all seven of the iconic baobab species (Adansonia spp.). The single Malagasy plant 441 species listed as Extinct in the Wild, Aloe silicicola, now only survives in one living collection 442 outside Madagascar.

For native terrestrial and freshwater vertebrates, 9% of amphibians, 17% of mammals, 20% of reptiles, 21% of freshwater fishes, and 33% of birds are currently held in zoological collections (18% overall) (9, 80). Many are part of active breeding programs: a subset of these (3% of amphibians, 7% of reptiles, 11% of freshwater fishes, 13% of mammals, and 23% of birds) were successfully bred during 2020 (9). Unsurprisingly, the species held in captive breeding facilities are biased towards the more charismatic, well-known taxa (81). For example, among amphibians,

449 13 of the 34 species in zoos belong to the genus *Mantella*, a group of strikingly colored diurnal 450 frogs, even though Mantella contains only 4% of Madagascar's amphibian fauna. Freshwater 451 fishes, amphibians, and reptiles are highly suitable for targeted ex situ breeding and reintroduction 452 programs (82-85). For species in these groups and others with high levels of micro-endemism, 453 such conservation programs continue to represent a major safeguard against extinction (86). This 454 complies with the One Plan Approach to species conservation proposed by the IUCN SSC 455 Conservation Planning Specialist Group, which supports the development of conservation and 456 management plans for all populations of a species, even outside of their natural range (87). It 457 should be noted that the success of reintroduction relies also on the maintenance of natural habitat 458 and functional diversity at potential reintroduction sites, along with minimizing risks associated 459 with invasive species and infectious diseases. In addition, particularly for mammals, vulnerability 460 of captive-bred populations to predation can also jeopardize the success of reintroductions (88).

461 Progress towards international conservation commitments

462 Madagascar continues to make progress towards Convention on Biological Diversity targets, but 463 like most countries falls short of meeting them in full (89). Of particular relevance here is that 464 Madagascar did not formally meet Aichi Target 11 to protect at least 17% of its total land area 465 (Fig. 3) – as was the case for 48% of the parties reporting their progress (89). If areas designated 466 as important for biodiversity but not currently under formal protection were also given protection, 467 the total percentage of PA coverage would rise from the current 10.4% to 13% (Fig. 3B). However, 468 given that even the existing network is widely considered to be chronically under-resourced, this 469 action is not a priority for the near future (90, 91).

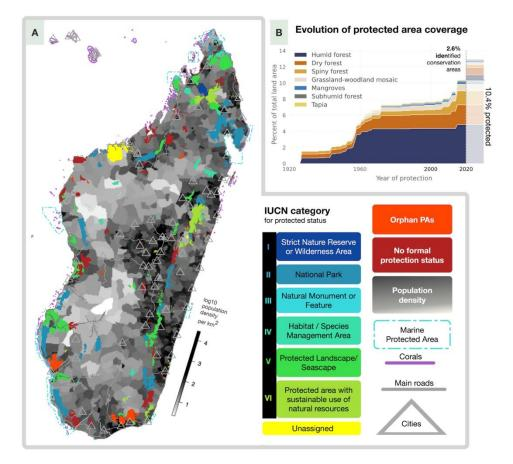
470 Target 4 of the Global Strategy for Plant Conservation seeks to protect 15% of each vegetation 471 type. This has been achieved for mangrove (currently at 29.4%), spiny forest (21.5%), humid forest 472 (18.5%), and tapia (17.9%), but not for dry forest (13.3%), subhumid forest (5.7%), and grassland-473 woodland mosaic (1.8%) (Table S6 (9)). However, expansion of the areas of those vegetation types 474 under protection may not be feasible due to limited financial resources, the large degree of 475 fragmentation and geographical spread of habitats, and the long administrative process involved 476 in extending PAs or designating additional areas, as well as a lack of political will. It also may not 477 be desirable until it can be demonstrated that the existing PAs are well-resourced, achieving 478 conservation objectives and providing benefits to communities. Restoration within currently 479 protected areas may provide a longer-term pathway to meeting this goal, particularly where there 480 are rapidly realizable socio-economic benefits such as sustainable silk production from wild native 481 silkworms (Borocera cajani) associated with tapia (Uapaca bojeri) in the Itremo Massif PA and 482 Ambatofinandrahana KBA. Other targets are more difficult to assess due to lack of data. For 483 example, there is very little evidence to assess success in the control of invasive alien species, with 484 some exceptions such as the ongoing but promising house crow (Corvus splendens) eradication 485 (92).

486 Although most of the Aichi and GSPC targets were either not achieved or cannot be assessed, a 487 marked success is that Madagascar has comfortably achieved GSPC Target 7 (at least 75% of 488 known threatened plant species conserved *in situ*), with our analyses indicating this percentage is 489 currently at 80%.

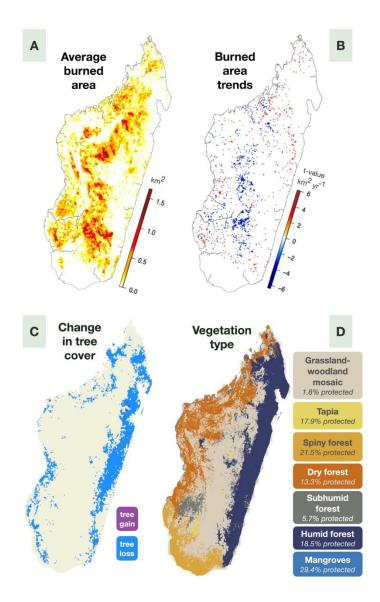
490

491 *Realizing benefits of biodiversity for people*

492 The majority of Madagascar's over 28 million inhabitants live outside of, but often very close to, 493 PAs (93) (Figs. 3A; S1). These communities face challenges connected to widespread poverty, 494 which itself is related to degradation of natural capital in the landscape, limited access to formal 495 education and health care, crime, corruption, weak governance, and regulatory issues including 496 land tenure (15, 94, 95). For example, southern Madagascar is severely affected by food and water 497 insecurity, which catalyzes political and social instability, exacerbates economic insecurity, and 498 has led to large-scale migration within the country (96). This instability likewise hampers the 499 operations of local, national, and international conservation organizations, which could be 500 compounded further by adverse effects from climate change (59). As the human population in the 501 country is expected to reach 42–105 million by the end of this century, of which half will be under 502 15 years of age, and with the majority under the poverty threshold (97), the conservation success 503 of PAs will be inextricably linked to the effective provision of livelihoods, food security, and 504 natural capital -a situation echoed across all Malagasy ecosystems and the world over (98).



506 Fig. 3. Madagascar's terrestrial protected areas (PAs) in the context of human population 507 density and changes in coverage of vegetation type over time. (A) PAs with IUCN protected 508 status (99), "orphan" status, or no formal protection status (e.g., unprotected Key Biodiversity 509 Areas [KBAs]), shown in the context of nearby marine PAs, surrounding bathymetry (100), coral 510 reefs (101), cities, roads, and population density (102). (B) The evolution of PA coverage over 511 time, showing the potential increase in area protected that could be gained if the designated areas 512 (those identified as important for biodiversity but not currently under formal protection, mostly 513 KBAs) were protected in the future (74, 75).



514

Fig 4. Recent changes and patterns in burned area and tree cover in Madagascar. (A) Average burned area in the period 2003–2019. (B) Statistically significant trends in burned area (MODIS) (*103*) from 2006–2016, not explained by precipitation change (TRMM) (*104*), dates chosen for comparison with Goodman et al. (*72*). Red indicates an increasing trend; blue indicates a decreasing trend. (C) Change in tree cover from 2000–2012 (*105*). (D) Vegetation map, inferred

and simplified from Moat & Smith (*106*). The legend indicates the percentage of each vegetation
category currently covered by the protected area network.

522

523 Looking back, moving forward

524 Despite decades of research and applied conservation programs supported through substantial 525 financial investments (95, 107), Madagascar's remarkable biodiversity continues to face severe 526 challenges (Figs. 1, 2). It is reasonable to ask whether more of the same – even if better resourced 527 and underpinned with greater scientific understanding and technology - is likely to deliver a 528 tangible reversal in Madagascar's trajectory of biodiversity loss, or whether new approaches are 529 required to bring transformative change (108), including greater emphasis on monitoring 530 interventions and addressing underlying drivers through key leverage points. The responsibility 531 for averting humanitarian and biodiversity crises is a shared global challenge (36, 109), with 532 solutions needed at all societal levels – including via local communities, engagement of the private 533 sector, sound leadership and policy from regional and national government, steady international 534 support for conservation, and increased recognition of how historic and ongoing global and 535 national inequalities have contributed to the current situation. Scientific data and evidence will 536 continue to make a vital contribution, but it is crucial that this is done in an interdisciplinary 537 context, with open communication channels to relevant government departments and third sector 538 organizations.

539

540 Decades of progress in biodiversity science and conservation

We now have a clearer and more detailed understanding than ever before of the past and present diversity and distribution of Madagascar's biodiversity, and the threats it faces (*1*) (Fig. 1). The underlying data are the product of decades of research – with an increasing number of Malagasy biologists involved. This body of research and the evidence we have collated and presented here makes a clear case for Madagascar as one of the world's foremost conservation priorities.

546 Despite multiple competing demands on land, the Malagasy government, in collaboration with a 547 broad group of conservation organizations and donors, has succeeded in designating 10.4% of the 548 country as terrestrial PAs in a network that is largely representative of Madagascar's diverse 549 biomes (Fig. 3, 4). Most terrestrial and freshwater vertebrate species with known distributions have 550 ranges that overlap with least one PA (94.7% of reptiles, 97.2% of amphibians, 98.1% of 551 mammals, 98.9% of freshwater fishes, 100% of birds, and 97.1% for all groups combined), as do 552 the majority of plants, but to a lesser extent (67.7%) (9). For threatened species with known 553 distributions, the percentages are similar for vertebrates (94.3% of reptiles, 99.3% of amphibians, 554 97.7% of mammals, 100% of freshwater fishes, 100% of birds, and 97.7% for all groups combined) 555 and markedly higher for plants (79.6%). Nonetheless, there are still many threatened species with 556 ranges that do not overlap with existing PA network, including one amphibian, three mammals, 557 seven reptiles, and 559 plants (9), and many more that have not yet been assessed but may be 558 threatened. The ranges of all birds overlapped with at least one PA; this was also true when we 559 filtered the analysis to only include resident and breeding areas (9).

560 Since the loss of Madagascar's terrestrial megafauna (here defined as vertebrates above 10 kg), 561 there have been few documented modern extinctions, but many species have perilously reduced 562 population sizes. The continued increase in new species descriptions suggests there may be 563 undocumented extinctions, especially in poorly studied taxa (*1*). Despite this, with limited

resources and/or capacity, Madagascar has made important progress towards achieving international climate, biodiversity, and sustainable development goals, providing a foundation on which to build in the coming decades.

567 Success stories for individual species highlight how positive collaborative efforts can avert 568 extinction. Examples include work on the Madagascar pochard (*Aythya innotata*) (*110*), which 569 shows a 30% probability that extinction was prevented due to conservation action, the success 570 story of the community-based protection of the tahina palm or dimaka (*Tahina spectabilis*) where 571 local communities were involved in propagation and population reinforcement (*111*), and the work 572 to prevent the extinction of the ploughshare tortoise (*Astrochelys yniphora*) through a captive 573 breeding program (*112*).

574 Other notable successes have come from Madagascar's "biodiversity conservation boom", which 575 started in the 1980s, including a growth in the number of students pursuing university-level 576 education in environmental sciences, biodiversity conservation and management, and related 577 fields, at both public and private universities. The result is an increasingly robust national capacity 578 for the conservation and management of biodiversity that extends to international conservation 579 organizations, which have been able to actively recruit Malagasy professionals to the highest 580 administrative and executive positions. Going beyond this, the gap in scientific leadership that 581 underpins conservation evidence is being incrementally filled by Malagasy biodiversity scientists. 582 Researchers from outside Madagascar are increasingly collaborating with Malagasy researchers 583 for mutual benefit. The requirement for international collaborators to provide financial and 584 technical support for Malagasy researchers and their research infrastructure via collaboration 585 protocols, set out in the national strategy for scientific research in Madagascar (113), reinforces 586 the importance of this.

587 As in many low-income countries, insufficient public funding means that the number of Malagasy 588 professionals is still insufficient to serve the country's needs, there are relatively few PhD positions 589 available to students, and those that are trained at higher levels often move away from academia 590 and into the private sector. Access to up-to-date biodiversity data has also been a limiting factor 591 (15). A further challenge is how to successfully engage multiple parts of society in conservation. 592 Efforts that are genuinely socially integrated have been shown to produce more effective and 593 resilient practices, policies, and decision-making, especially in the face of unstable environmental, 594 political, and health situations (114). The Madagascar Fauna and Flora Group, the Lemur 595 Conservation Foundation, Durrell Wildlife Conservation Trust, The Peregrine Fund Madagascar, 596 Madagascar Biodiversity Center, and Madagasikara Voakajy, as well as the work of the Royal 597 Botanic Gardens, Kew, and Missouri Botanical Garden, are all examples of successful 598 collaborations involving researchers, conservation partners and local communities to protect 599 biodiversity and empower local people.

600

00 The future of biodiversity in Madagascar

601 Meeting the Convention on Biological Diversity's Post-2020 Global Biodiversity Framework 602 2030 targets and milestones and achieving the 2050 goals (115) will be challenging - in 603 Madagascar and globally. Evaluating successes and failures over previous decades and learning 604 from these to prioritize effective conservation investment will be particularly important. To 605 embrace diverse views and promote inclusivity in the identification of future directions, we 606 discussed our results and current literature among our co-authors and consulted with Malagasy and 607 external researchers, conservation leaders, and politicians, to arrive at five main opportunities for 608 the future, which we now present.

609 1) Investment in conservation and restoration must be based on evidence, effectiveness, and future 610 challenges. Since the 1980s, billions of US dollars from international donors and conservation 611 organizations, in cooperation with the Malagasy government, have been dedicated to protecting 612 the country's biodiversity and creating today's network of PAs (107, 116). However, the 613 effectiveness of many interventions is poorly understood because impact evaluations are absent or 614 lacking rigor. Evaluating the effectiveness of conservation activities is challenging, but the subject 615 of increasingly sophisticated research efforts (76, 78, 117). Nevertheless, it is imperative 616 investments reinforce evidence-based and regularly evaluated interventions, requiring greater 617 collaboration and co-design between local communities, regional and national authorities, 618 researchers, the private sector, and other stakeholders. A particular opportunity is to frame these 619 evaluations around community-based conservation interventions that address challenges faced by 620 people and nature in unison. For example, nature-based solutions (118) for diversified, locally 621 adapted and sustainable agriculture can help address livelihood needs, while more efficient stoves 622 can substantially decrease the demand on charcoal from native forests for cooking and heating, 623 and further may reduce the health hazards of smoke inhalation. Such initiatives increase food and energy security (119) while providing resilience to climate stochasticity (120). Similarly, 624 625 coordinated, community-based fire management and awareness raising can be used to help 626 mitigate risk to fire-sensitive forests. On-site management is especially important for fire 627 mitigation, as a study during the COVID 19 pandemic has shown (121). Fire management also 628 presents the opportunity to mitigate the impact of exotic species by targeting the removal of 629 flammable invasives (e.g., *Pinus*), and guide appropriate tree-planting initiatives to avoid fire-630 prone plantations near areas of particular biological importance. Such measures can improve the 631 quality of grazing land for livestock, while reducing carbon emissions from fire and helping to 632 protect biodiverse habitats.

633

634 2) Expanded biodiversity monitoring is key to safeguarding Madagascar's most valuable natural 635 assets. Existing biodiversity data are sufficient to characterize major conservation challenges and 636 robustly support the orientation of conservation efforts in Madagascar. Calling for the collection 637 of additional data risks delivering diminished returns on investment for conservation planning 638 (122). Nevertheless, from collating the information for this review, we acknowledge a clear need 639 to address gaps in understudied ecosystems, taxa, and genetically distinct populations, noting that 640 many newly described species are already threatened (123) and in need of immediate protection. 641 Monitoring is also crucial for the detection of new non-native and potentially invasive species, as 642 well as providing important data for the management of those that have already taken hold. 643 Increasing connections with international trading partners without concurrent improvements in 644 capacity for biosecurity increases Madagascar's vulnerability to such species (124), and strategies 645 to monitor and mitigate these risks while delivering near-term benefits are needed.

646 Although there are initiatives that provide broad overviews of conservation effectiveness (e.g. 647 (117)), many conservation interventions lack impact evaluations, in part due to a lack of robust, 648 long-term monitoring data for biodiversity and social outcomes. The major gap is a lack of capacity 649 for robust biodiversity monitoring. An example of the increasing value of data and coherency in 650 conservation efforts is the development of the Madagascar Protected Areas website (125), which 651 consolidates much of the information about Madagascar's extensive network of PAs. But as with 652 many initiatives, the key is in long-term financing and maintenance of these portals and ensuring 653 that data flows freely and openly to similar, global initiatives like Protected Planet (73).

Biological monitoring needs to be based on consistent, repeatable methodologies, with shared data.This information provides the science-based evidence needed to leverage international funding

656 and government policy support. Monitoring is one area where new technologies will play a key 657 role, such as through the increasing availability of near real-time satellite images and small and 658 cost-effective unmanned aerial vehicles, which can increase visual access to remote areas (126). 659 Similarly, DNA-based biodiversity surveys, including environmental sampling, can greatly 660 improve the speed of site-inventories and identification of unknown and understudied taxa. 661 Advances in monitoring must be delivered with improved and centralized management. This 662 should include open-source and transdisciplinary data on biodiversity, social and conservation 663 governance and performance. These data should be in formats that are accessible and useful to 664 practitioners, to identify relevant baselines, and support evidence-based decisions for conservation 665 and restoration.

666 3) Improving the effectiveness of existing PAs is more important than creating new ones. 667 Madagascar has an extensive, evidence-based, and highly representative network of terrestrial PAs 668 (Fig. 3, 4). Madagascar's existing PAs already include at least partial ranges of a substantial 669 proportion of Malagasy taxa, including most Malagasy EDGE species. Focusing on improving 670 their quality and effectiveness will likely lead to positive biodiversity outcomes (127), further 671 increasing the already measurable impact that PAs have had on biodiversity. By strengthening 672 PAs, biodiversity can be conserved across ecosystem, species, and genetic levels, all of which are 673 integral in long-term conservation, as discussed above. Investment in restoration of degraded areas 674 within and beyond the existing network (see Opportunity 4 below) will provide multiple benefits 675 for biodiversity and people. This could help increase the resilience of habitats to future drivers of 676 biodiversity loss including climate change, while increasing potential ranges of many species in 677 parallel. Demonstrating the benefits of strengthened PAs to people is a likely prerequisite for 678 societal support to maintain and improve upon the existing network, while mitigating risk of future

downgrading, downsizing, or degazettement (legal removal of conservation status) (*128*). Financial benefits that come with strengthened PAs must be distributed appropriately and equitably within the country's political and social contexts, with the full inclusion of local communities at all stages (*127*, *129*).

683

684 4) Conservation and restoration should not focus solely on the PA network. Madagascar's PAs are 685 islands of natural capital in a landscape of degraded natural resources (130) and therefore provide 686 vital resources for communities living adjacent to them. Traditional "fortress conservation" 687 - seeking to protect areas by limiting access - is therefore both undesirable and unlikely to be 688 effective. To further reduce the detrimental human impacts that exist in all PAs (107) (Table S8 689 (9)), we argue for strategies to enhance the natural capital of the surrounding landscapes, to reduce 690 pressure on PAs as providers of basic resources, and to increase buffer zones for the species that 691 live in and around them. This could include increasing ecosystem provision, such as productive 692 soils, food, fibers, and other materials and services such as water flow regulation and carbon 693 capture. Such measures would serve to address some of the largest threats to species, including the 694 expansion of agriculture and overexploitation (Fig. 2).

In particular, ecological restoration could benefit people and biodiversity, particularly when targeted to the 89.6% of the country that is not protected. It offers potential to provide new livelihood opportunities that are far from, and independent of, the resources within PAs, further reducing pressure on the system (*131*). Importantly, restoration should not only target those ecosystems that traditionally receive the most conservation attention because they hold the greatest biodiversity, for example forests. Other vegetation types such as grasslands, where most agriculture takes place, are equally vital. Restoration should be carried out following best practice

33

and in places where people will benefit most, not necessarily only adjacent to PAs. Further,
restoration should include maximizing biodiversity recovery to meet multiple goals, using resilient
species, and working together with local communities (*49, 132*).

For the species and their inherent genetic diversity not covered by the PA network, particularly those that are challenging to conserve, such as freshwater fishes and palms, *ex situ* conservation in zoological and botanical gardens is a vital tool to support conservation and restoration. For plants, efforts should especially focus on the 32.3% of plant species that fall outside of the PA network, and the species that have cultural or economic value for people (e.g., crop wild relatives). Promoting biobanking for animals and intensifying it for seeds, spores, and fungi will not only support conservation but also contribute material and knowledge to restoration and research (88).

712

713 5) Conservation actions must address the root causes of biodiversity loss. Our analysis showed 714 that the most frequently listed threats to Madagascar's biodiversity come from overexploitation 715 and agriculture, predominantly a result of forest loss and potentially tied to increases in small-scale 716 anthropogenic fire in forests (Fig. 4A, B; see also (43)), significantly affecting humid forest areas 717 in the east and dry forest and spiny forest in the west (Fig. 4C, D). This trend is likely to continue 718 unless the root causes of this forest loss are addressed. Conservationists and their funders must 719 recognize that food, social security, health, and well-being are the utmost priorities for rural 720 communities, and that PAs will always be vulnerable when surrounded by impoverished people 721 living in landscapes with eroded natural capital (133). Politicians and economists must recognize 722 that sustainable and equitable development in Madagascar is inextricably linked to, and dependent 723 on, the maintenance of ecosystem function and the goods and services they provide. Initiatives that 724 address these issues by working with local communities to identify tailored solutions in health,

Madagascar's extraordinary biodiversity: Threats and opportunities

725 education, and green entrepreneurship are increasingly successful and should be expanded, but 726 generally lack data and evidence from monitoring (see Opportunity 2). Promising approaches 727 include voluntary savings and loans; inclusive, sustainable agricultural development schemes that 728 promote stable land ownership and build – rather than destroy – natural capital and the ecosystem 729 services it provides; implementation of conservation interventions, including research and 730 monitoring; and PA management that maximizes local employment (107, 132). Such efforts will 731 facilitate improved livelihoods for many, while reducing pressure on the PAs themselves, bringing 732 tangible benefits to communities, and contributing to sustainable management (107, 134).

733

734 Conclusions

The alarming status of Madagascar's biodiversity is the result of multifaceted, unsustainable practices including historic and contemporary exploitation. In the eyes of much of the world, Madagascar's biodiversity is a unique global asset that needs "saving"; in the daily lives of many of the Malagasy people, it is a rapidly diminishing source of the most basic needs for subsistence. Achieving a sustainable future that benefits people and biodiversity is possible by building on, and expanding, integrated, inclusive conservation efforts. Biodiversity is the greatest opportunity and most valuable asset for Madagascar's future development.

742

743 **References and notes**

A. Antonelli, R. J. Smith, A. L. Perrigo, A. Crottini, J. Hackel, W. Testo, H. Farooq, M.
 F. T. Jiménez, N. Andela, T. Andermann, A. M. Andriamanohera, S. Andriambololonera,
 S. P. Bachman, C. D. Bacon, W. J. Baker, F. Belluardo, C. Birkinshaw, J. S. Borrell, S.
 Cable, N. A. Canales, J. D. Carrillo, R. Clegg, C. Clubbe, R. S. C. Cooke, G. Damasco,
 S. Dhanda, D. Edler, S. Faurby, P. d. L. Ferreira, B. L. Fisher, F. Forest, L. M. Gardiner,

749 750 751 752 753 754 755 756 757 758 759 760		 S. M. Goodman, O. M. Grace, T. B. Guedes, M. C. Henniges, R. Hill, C. E. R. Lehmann, P. P. L. II, L. Marline, P. Matos-Maraví, J. Moat, B. Neves, M. G. C. Nogueira, R. E. Onstein, A. S. T. Papadopulos, O. A. Perez-Escobar, L. N. Phelps, P. B. Phillipson, S. Pironon, N. A. S. Przelomska, M. Rabarimanarivo, D. Rabehevitra, J. Raharimampionona, M. T. Rajaonah, F. Rajaonary, L. R. Rajaovelona, M. Rakotoarinivo, A. A. Rakotoarisoa, S. E. Rakotoarisoa, H. N. Rakotomalala, F. Rakotonasolo, B. A. Ralaiveloarisoa, M. Ramirez-Herranz, J. E. N. Randriamamonjy, T. Randriamboavonjy, V. Randrianasolo, A. Rasolohery, A. N. Ratsifandrihamanana, N. Ravololomanana, V. Razafiniary, H. Razanajatovo, E. Razanatsoa, M. Rivers, F. Sayol, D. Silvestro, M. S. Vorontsova, K. Walker, B. E. Walker, P. Wilkin, J. Williams, T. Ziegler, A. Zizka, H. Ralimanana, Madagascar's extraordinary biodiversity: Evolution, distribution, and use. [first manuscript in our pair of reviews - Manuscript number: abf0869] (2022).
761	2.	T. Andermann, S. Faurby, S. T. Turvey, A. Antonelli, D. Silvestro, The past and future
762		human impact on mammalian diversity. Sci. Adv. 6, eabb2313 (2020).
763	3.	IUCN. The IUCN Red List of Threatened Species. Version 2021-1. (2021);
764 765	4	https://www.iucnredlist.org.
765 766	4.	IUCN, IUCN Red List categories and criteria, version 3.1, second edition. (Gland, Switzerland: Combridge, UK, 2012)
760 767	5.	Switzerland; Cambridge, UK, 2012). E. Beech, M. Rivers, Rabarimanarivo, M., Ravololomanana, N., Manjato, N.,
768	5.	Lantoarisoa, F., Andriambololonera, S., Ramandimbisoa, B., Ralimanana, H.,
769		Rakotoarisoa, S., Razanajatovo, H., Razafiniary, V., Andriamanohera, A.,
770		Randrianasolo, V., Rakotonasolo, F., Rakotoarisoa, A., Randriamamonjy, N.,
771		Rajaovelona, L., Rakotomalala, N., Randriamboavonjy, T., Rajaonah, M., Rabehevitra,
772		D., Ramarosandratana, A.V., Rakotoarinivo, M., B.H. Ravaomanalina and Jeannoda, V.,
773		The Red List of Trees of Madagascar. (Botanic Gardens Conservation International,
774		Richmond, UK, 2021).
775	6.	S. M. Goodman, W. L. Jungers, Les Animaux et Ecosystemes de l'Holocene Disparus de
776		Madagascar. (Association Vahatra, Antananarivo, 2013).
777	7.	F. Sayol, M. J. Steinbauer, T. M. Blackburn, A. Antonelli, S. Faurby, Anthropogenic
778		extinctions conceal widespread evolution of flightlessness in birds. Sci. Adv. 6, eabb6095
779	0	(2020).
780	8.	Y. Malhi, C. E. Doughty, M. Galetti, F. A. Smith, JC. Svenning, J. W. Terborgh,
781 782		Megafauna and ecosystem function from the Pleistocene to the Anthropocene. <i>Proc. Natl.</i>
782 783	9.	Acad. Sci. USA 113 , 838-846 (2016).
783 784	9. 10.	Materials, methods, and supplementary text are available as supplementary materials. Botanic Gardens Conservation International. PlantSearch online database. (2021);
785	10.	https://tools.bgci.org/plant_search.php.
786	11.	Zoological Society of London. EDGE of Existence. <u>www.edgeofexistence.org</u> .
787	12.	N. J. B. Isaac, S. T. Turvey, B. Collen, C. Waterman, J. E. M. Baillie, Mammals on the
788	12.	EDGE: Conservation Priorities Based on Threat and Phylogeny. <i>PLOS ONE</i> 2, e296
789		(2007).
790	13.	Zoological Society of London. EDGE of Existence. (2021);
791		https://www.edgeofexistence.org/explore-edge-species-country/.
792	14.	A. Rakotoarison, M. D. Scherz, F. Glaw, J. Köhler, F. Andreone, M. Franzen, J. H. Glos,
793		O, T. Jono, A. Mori, S. H. Ndriantsoa, N. R. Raminosoa, J. C. Riemann, MO. Rödel, G.
794		M. Rosa, D. R. Vieites, A. Crottini, M. Vences, Describing the smaller majority:

795		Integrative taxonomy reveals twenty-six new species of tiny microhylid frogs (genus
796		Stumpffia) from Madagascar. Vertebrate Zoology 67, 271–398 (2017).
797	15.	M. S. Vorontsova, P. P. Lowry II, S. R. Andriambololonera, L. Wilmé, A. Rasolohery, R.
798		Govaerts, S. Z. Ficinski, A. M. Humphreys, Inequality in plant diversity knowledge and
799		unrecorded plant extinctions: An example from the grasses of Madagascar. PLANTS,
800		PEOPLE, PLANET 3, 45-60 (2021).
801	16.	J. P. Benstead, P. H. De Rham, JL. Gattolliat, FM. Gibon, P. V. Loiselle, M. Sartori, J.
802	10.	S. Sparks, M. L. J. Stiassny, Conserving Madagascar's Freshwater Biodiversity.
802		Bioscience 53, 1101-1111 (2003).
803 804	17.	
	17.	R. D. E. MacPhee, D. A. Burney, N. A. Wells, Early Holocene Chronology and
805		environment of Ampasambazimb, a Malagasy subfossil lemur site. <i>Int. J. Primatol.</i> 6 ,
806	10	463-489 (1985).
807	18.	S. Faurby, W. L. Eiserhardt, JC. Svenning, Strong effects of variation in taxonomic
808		opinion on diversification analyses. <i>Methods Ecol. Evol.</i> 7, 4-13 (2016).
809	19.	IUCN. The IUCN Red List of Threatened Species. Version 2020-3. (2020);
810		https://www.iucnredlist.org.
811	20.	A. Zizka, T. Andermann, D. Silvestro, IUCNN - deep learning approaches to
812		approximate species' extinction risk. Divers. Distrib., DOI:
813		<u>https://doi.org/10.1111/ddi.13450</u> (2021).
814	21.	P. de Villemereuil, A. Rutschmann, K. D. Lee, J. G. Ewen, P. Brekke, A. W. Santure,
815		Little adaptive potential in a threatened passerine bird. Curr. Biol. 29, 889-894.e883
816		(2019).
817	22.	R. Lande, Genetics and demography in biological conservation. <i>Science</i> 241 , 1455-1460
818		(1988).
819	23.	M. C. Rivers, N. A. Brummitt, E. Nic Lughadha, T. R. Meagher, Do species conservation
820		assessments capture genetic diversity? Glob. Ecol. Conserv. 2, 81-87 (2014).
821	24.	B. Charlesworth, D. Charlesworth, The genetic basis of inbreeding depression. <i>Genet</i> .
822		<i>Res.</i> 74, 329-340 (1999).
823	25.	A. J. Helmstetter, S. Cable, F. Rakotonasolo, R. Rabarijaona, M. Rakotoarinivo, W. L.
824		Eiserhardt, W. J. Baker, A. S. T. Papadopulos, The demographic history of Madagascan
825		micro-endemics: Have rare species always been rare? <i>Proc. R. Soc. Lond. B: Biol. Sci.</i> ,
826		20210957 (2021).
827	26.	E. Quéméré, X. Amelot, J. Pierson, B. Crouau-Roy, L. Chikhi, Genetic data suggest a
828	20.	natural prehuman origin of open habitats in northern Madagascar and question the
828 829		deforestation narrative in this region. <i>Proc. Natl. Acad. Sci. USA</i> 109 , 13028-13033
829		(2012).
	77	
831	27.	L. M. Gardiner, M. Rakotoarinivo, L. R. Rajaovelona, C. Clubbe, Population genetics
832		data help to guide the conservation of palm species with small population sizes and $D = 1.5 - 2248$ (2017)
833	20	fragmented habitats in Madagascar. <i>PeerJ</i> 5, e3248 (2017).
834	28.	G. L. Olivieri, V. Sousa, L. Chikhi, U. Radespiel, From genetic diversity and structure to
835		conservation: Genetic signature of recent population declines in three mouse lemur
836	•	species (<i>Microcebus</i> spp.). <i>Biol. Conserv.</i> 141, 1257-1271 (2008).
837	29.	R. C. Williams, M. B. Blanco, J. W. Poelstra, K. E. Hunnicutt, A. A. Comeault, A. D.
838		Yoder, Conservation genomic analysis reveals ancient introgression and declining levels
839		of genetic diversity in Madagascar's hibernating dwarf lemurs. Heredity 124, 236-251
840		(2020).

A. Shapcott, M. Rakotoarinivo, R. J. Smith, G. Lysakova, M. F. Fay, J. Dransfield, Can
we bring Madagascar's critically endangered palms back from the brink? Genetics,
ecology and conservation of the critically endangered palm Beccariophoenix
madagascariensis. *Bot. J. Linn. Soc.* 154, 589-608 (2007).

- P. A. Hagl, R. Gargiulo, M. F. Fay, C. Solofondranohatra, J. Salmona, U. Suescun, N.
 Rakotomalala, C. E. R. Lehmann, G. Besnard, A. S. T. Papadopulos, M. S. Vorontsova,
 Geographical structure of genetic diversity in *Loudetia simplex* (Poaceae) in Madagascar
 and South Africa. *Bot. J. Linn. Soc.* **196**, 81-99 (2020).
- T. van der Valk, D. Díez-del-Molino, T. Marques-Bonet, K. Guschanski, L. Dalén,
 Historical genomes reveal the genomic consequences of recent population decline in
 eastern gorillas. *Curr. Biol.* 29, 165-170.e166 (2019).
- 33. C. R. Peart, S. Tusso, S. D. Pophaly, F. Botero-Castro, C.-C. Wu, D. Aurioles-Gamboa,
 A. B. Baird, J. W. Bickham, J. Forcada, F. Galimberti, N. J. Gemmell, J. I. Hoffman, K.
 M. Kovacs, M. Kunnasranta, C. Lydersen, T. Nyman, L. R. de Oliveira, A. J. Orr, S.
 Sanvito, M. Valtonen, A. B. A. Shafer, J. B. W. Wolf, Determinants of genetic variation
- across eco-evolutionary scales in pinnipeds. *Nat. Ecol. Evol.* 4, 1095-1104 (2020).
 A. Crottini, P. Orozco-terWengel, F. C. E. Rabemananjara, J. S. Hauswaldt, M. Vences,
- Mitochondrial introgression, color pattern variation, and severe demographic bottlenecks in three species of malagasy poison frogs, genus *Mantella*. *Genes* **10**, 317 (2019).
- M. Craul, L. Chikhi, V. Sousa, G. L. Olivieri, A. Rabesandratana, E. Zimmermann, U.
 Radespiel, Influence of forest fragmentation on an endangered large-bodied lemur in
 northwestern Madagascar. *Biol. Conserv.* 142, 2862-2871 (2009).
- 36. IPBES, "Summary for policymakers of the global assessment report on biodiversity and
 ecosystem services of the Intergovernmental Science-Policy Platform on Biodiversity and
 Ecosystem Services," (Bonn, Germany, 2019).
- 866 37. IUCN. Threats Classification Scheme (Version 3.2). (2022);
 867 https://www.iucnredlist.org/resources/threat-classification-scheme.
- 38. G. Vieilledent, C. Grinand, F. A. Rakotomalala, R. Ranaivosoa, J.-R. Rakotoarijaona, T.
 F. Allnutt, F. Achard, Combining global tree cover loss data with historical national
 forest cover maps to look at six decades of deforestation and forest fragmentation in
 Madagascar. *Biol. Conserv.* 222, 189-197 (2018).
- 872 39. GFW. Global Forest Watch Madagascar. (2021); <u>https://gfw.global/3uplmN5</u>).
- 873 40. S. L. Maxwell, R. A. Fuller, T. M. Brooks, J. E. M. Watson, Biodiversity: The ravages of
 874 guns, nets and bulldozers. *Nature* 536, 143–145 (2016).
- 41. G. Vieilledent, M. Nourtier, C. Grinand, M. Pedrono, A. Clausen, T. Rabetrano, J.-R.
 Rakotoarijaona, B. Rakotoarivelo, F. A. Rakotomalala, L. Rakotomalala, A.
- Razafimpahanana, J. M. Ralison, F. Achard, It's not just poverty: unregulated global
 market and bad governance explain unceasing deforestation in Western Madagascar. *bioRxiv*, 2020.2007.2030.229104 (2020).
- 42. D. A. Martin, F. Andrianisaina, T. R. Fulgence, K. Osen, A. A. N. A. Rakotomalala, E.
 Raveloaritiana, M. R. Soazafy, A. Wurz, R. Andriafanomezantsoa, H. Andriamaniraka,
 A. Andrianarimisa, J. Barkmann, S. Dröge, I. Grass, N. Guerrero-Ramirez, H. Hänke, D.
 Hölscher, B. Rakouth, H. L. T. Ranarijaona, R. Randriamanantena, F. M. Ratsoavina, L.
 H. R. Ravaomanarivo, D. Schwab, T. Tscharntke, D. C. Zemp, H. Kreft, Land-use
 trajectories for sustainable land system transformations: Identifying leverage points in a
 global biodiversity hotspot. *Proc. Natl. Acad. Sci. USA* 119, e2107747119 (2022).

- 43. L. N. Phelps, N. Andela, M. Gravey, D. S. Davis, C. A. Kull, K. Douglass, C. E. R.
 Lehmann, Madagascar's fire regimes challenge global assumptions about landscape
 degradation. *Global Change Biol.* 00, 1-17 (2022).
- 44. C. A. Kull, J. Tassin, S. Moreau, H. Rakoto Ramiarantsoa, C. Blanc-Pamard, S. M.
 891 Carrière, The introduced flora of Madagascar. *Biol. Invasions* 14, 875-888 (2012).
- R. Baohanta, J. Thioulouse, H. Ramanankierana, Y. Prin, R. Rasolomampianina, E.
 Baudoin, N. Rakotoarimanga, A. Galiana, H. Randriambanona, M. Lebrun, R.
 Duponnois, Restoring native forest ecosystems after exotic tree plantation in Madagascar:
 combination of the local ectotrophic species *Leptolena bojeriana* and *Uapaca bojeri*mitigates the negative influence of the exotic species *Eucalyptus camaldulensis* and *Pinus patula. Biol. Invasions* 14, 2407-2421 (2012).
- 46. A. Lehavana, Distribution, ecological and economic impacts and competition of the
 invasive alien aquatic weeds (*Pontederia crassipes* Mart., *Pistia stratiotes* L., *Salvinia molesta* D.S. Mitch. and *Azolla filiculoides* Lam.) in Madagascar, Doctoral thesis,
 Rhodes University, South Africa (2020).
- 47. A. Ghulam, I. Porton, K. Freeman, Detecting subcanopy invasive plant species in tropical rainforest by integrating optical and microwave (InSAR/PolInSAR) remote sensing data, and a decision tree algorithm. *ISPRS Journal of Photogrammetry and Remote Sensing* 88, 174-192 (2014).
- 48. A. Gérard, J. U. Ganzhorn, C. A. Kull, S. M. Carrière, Possible roles of introduced plants
 for native vertebrate conservation: the case of Madagascar. *Restor. Ecol.* 23, 768-775
 (2015).
- 49. A. Di Sacco, K. A. Hardwick, D. Blakesley, P. H. S. Brancalion, E. Breman, L. Cecilio
 P10 Rebola, S. Chomba, K. Dixon, S. Elliott, G. Ruyonga, K. Shaw, P. Smith, R. J. Smith, A.
 P11 Antonelli, Ten golden rules for reforestation to optimize carbon sequestration,
- biodiversity recovery and livelihood benefits. *Global Change Biol.* 27, 1328-1348 (2021).
- 50. C. M. M. DeSisto, D. S. Park, C. C. Davis, V. Ramananjato, J. L. Tonos, O. H.
 Razafindratsima, An invasive species spread by threatened diurnal lemurs impacts rainforest structure in Madagascar. *Biol. Invasions* 22, 2845-2858 (2020).
- 51. S. M. Goodman, Soarimalala, Introduction to mammals, in *New Natural History of*Madagascar, S. M. Goodman, Ed. (Princeton University Press, Princeton, 2022), pp.
 1737-1769.
- J. P. Benstead, M. L. J. Stiassny, P. N. Loiselle, K. J. Riseng, N. Raminosoa, River
 conservation in Madagascar, in *Global Perspectives on River Conservation: Science, Policy, and Practice,* P. J. Boon, B. R. Davies, G. E. Petts, Eds. (Wiley, Chichester,
 2000), pp. 205-231.
- 923 53. P. N. Reinthal, M. L. J. Stiassny, The freshwater fishes of Madagascar: A study of an
 924 endangered fauna with recommendations for a conservation strategy. *Conserv. Biol.* 5,
 925 231-243 (1991).
- 54. B. M. Marshall, N. R. Casewell, M. Vences, F. Glaw, F. Andreone, A. Rakotoarison, G.
 27 Zancolli, F. Woog, W. Wüster, Widespread vulnerability of Malagasy predators to the
 b. M. Marshall, N. R. Casewell, M. Vences, F. Glaw, F. Andreone, A. Rakotoarison, G.
 28 Zancolli, F. Woog, W. Wüster, Widespread vulnerability of Malagasy predators to the
 toxins of an introduced toad. *Curr. Biol.* 28, R654-R655 (2018).
- 929 55. M. C. Bletz, G. M. Rosa, F. Andreone, E. A. Courtois, D. S. Schmeller, N. H. C.
- 930 Rabibisoa, F. C. E. Rabemananjara, L. Raharivololoniaina, M. Vences, C. Weldon, D.
- 931 Edmonds, C. J. Raxworthy, R. N. Harris, M. C. Fisher, A. Crottini, Widespread presence
- 932 of the pathogenic fungus *Batrachochytrium dendrobatidis* in wild amphibian
- 933 communities in Madagascar. Sci. Rep. 5, 8633 (2015).

- 93456.J. L. Brown, A. D. Yoder, Shifting ranges and conservation challenges for lemurs in the935face of climate change. *Ecol. Evol.* 5, 1131-1142 (2015).
- 57. T. Spencer, A. S. Laughton, N. C. Flemming, J. C. Ingram, T. P. Dawson, Climate
 change impacts and vegetation response on the island of Madagascar. *Philos. Trans. Roy. Soc. A: Math. Phys. Eng. Sci.* 363, 55-59 (2005).
- J.-N. Wan, N. J. Mbari, S.-W. Wang, B. Liu, B. N. Mwangi, J. R. E. Rasoarahona, H.-P.
 Xin, Y.-D. Zhou, Q.-F. Wang, Modeling impacts of climate change on the potential
 distribution of six endemic baobab species in Madagascar. *Plant Divers.* 43, 117-124
 (2021).
- 94359.S. R. Weiskopf, J. A. Cushing, T. L. Morelli, B. J. E. Myers, Climate change risks and
adaptation options for Madagascar. *Ecol. Soc.* 26, 36 (2021).
- 945 60. J. Busch, R. Dave, L. Hannah, A. Cameron, A. Rasolohery, P. Roehrdanz, G. Schatz,
 946 Climate change and the cost of conserving species in Madagascar. *Conserv. Biol.* 26,
 947 408-419 (2012).
- 61. G. Chomicki, M. Weber, A. Antonelli, J. Bascompte, E. T. Kiers, The impact of mutualisms on species richness. *Trends Ecol. Evol.* 34, 698-711 (2019).
- 62. L. P. Koh, R. R. Dunn, N. S. Sodhi, R. K. Colwell, H. C. Proctor, V. S. Smith, Species coextinctions and the biodiversity crisis. *Science* 305, 1632-1634 (2004).
- M. L. Moir, P. A. Vesk, K. E. Brennan, D. A. Keith, L. Hughes, M. A. McCarthy,
 Current constraints and future directions in estimating coextinction. *Conserv. Biol.* 24,
 682-690 (2010).
- 95564.R. K. Colwell, R. R. Dunn, N. C. Harris, Coextinction and persistence of dependent956species in a changing world. Annu. Rev. Ecol., Evol. Syst. 43, 183-203 (2012).
- 957 65. D. M. Hansen, M. Galetti, The forgotten megafauna. *Science* **324**, 42-43 (2009).
- 958 66. S. Faurby, M. Davis, R. Ø. Pedersen, S. D. Schowanek, A. Antonelli1, J.-C. Svenning,
 959 PHYLACINE 1.2: The Phylogenetic Atlas of Mammal Macroecology. *Ecology* 99, 2626960 2626 (2018).
- 67. C. A. Kull, The roots, persistence, and character of Madagascar's conservation boom, in
 67. C. A. Kull, The roots, persistence, and character of Madagascar's conservation boom, in
 67. C. A. Kull, The roots, persistence, and character of Madagascar's conservation boom, in
 67. C. A. Kull, The roots, persistence, and character of Madagascar's conservation boom, in
 67. C. A. Kull, The roots, persistence, and character of Madagascar's conservation boom, in
 67. C. A. Kull, The roots, persistence, and character of Madagascar's conservation boom, in
 67. Conservation and Environmental Management in Madagascar, I. R. Scales, Ed.
 67. (Routledge, 2014), pp. 146-171.
- 68. C. J. Gardner, M. E. Nicoll, C. Birkinshaw, A. Harris, R. E. Lewis, D. Rakotomalala, A.
 965 N. Ratsifandrihamanana, The rapid expansion of Madagascar's protected area system.
 966 *Biol. Conserv.* 220, 29-36 (2018).
- 967 69. J. P. G. Jones, O. S. Rakotonarivo, J. H. Razafimanahaka, Forest conservation on
 968 Madagascar: past, present, and future, in *The New Natural History of Madagascar*, S. M.
 969 Goodman, Ed. (Princeton University Press, Princeton, 2022), pp. 2130-2140.
- 970 70. S. M. Goodman, H. M. Rakotondratsimba, J. C. Ranivo Rakotoson, Protected areas, in
 971 *The New Natural History of Madagascar*, S. M. Goodman, Ed. (Princeton University
 972 Press, Princeton, 2022), pp. 2091-2107.
- 973 71. M. Virah-Sawmy, Gardner, C.J. & Ratsifandrihamanana, A.N., The Durban Vision in
 974 practice: experiences in the participatory governance of Madagascar's new protected
 975 areas, in *Conservation and Environmental Management in Madagascar*, I. R. Scales, Ed.
 976 (Routledge, 2014).
- 977 72. S. M. Goodman, M. J. Raherilalao, S. Wohlhauser, *The Terrestrial Protected Areas of Madagascar: Their History, Description, and Biota*. (Association Vahatra, Antananarivo, 2018).

980	73.	Protected Planet. The World Database on Protected Areas. (2020);
981		https://www.protectedplanet.net/en/thematic-areas/wdpa?tab=WDPA.
982	74.	Key Biodiversity Areas Partnership. World Database of Key Biodiversity Areas. (2021);
983		http://www.keybiodiversityareas.org/kba-data/request.
984	75.	P. Kullberg, E. Di Minin, A. Moilanen, Using key biodiversity areas to guide effective
985		expansion of the global protected area network. Glob. Ecol. Conserv. 20, e00768 (2019).
986	76.	J. Geldmann, A. Manica, N. D. Burgess, L. Coad, A. Balmford, A global-level
987		assessment of the effectiveness of protected areas at resisting anthropogenic pressures.
988		Proc. Natl. Acad. Sci. USA 116, 23209-23215 (2019).
989	77.	J. Eklund, L. Coad, J. Geldmann, M. Cabeza, What constitutes a useful measure of
990		protected area effectiveness? A case study of management inputs and protected area
991		impacts in Madagascar. Conservation Science and Practice 1, e107 (2019).
992	78.	J. Eklund, F. G. Blanchet, J. Nyman, R. Rocha, T. Virtanen, M. Cabeza, Contrasting
993		spatial and temporal trends of protected area effectiveness in mitigating deforestation in
994		Madagascar. Biol. Conserv. 203, 290-297 (2016).
995	79.	Protected Planet. Management effectiveness (PAME). (2022);
996		https://www.protectedplanet.net/en/thematic-areas/protected-areas-management-
997		effectiveness-pame?tab=METT.
998	80.	Species 360. Zoological Information Management Software. (2021);
999		https://zims.species360.org.
1000	81.	A. Miralles, M. Raymond, G. Lecointre, Empathy and compassion toward other species
1001		decrease with evolutionary divergence time. Sci. Rep. 9, 19555 (2019).
1002	82.	J. R. Ali, M. Huber, Mammalian biodiversity on Madagascar controlled by ocean
1003		currents. <i>Nature</i> 463 , 653-656 (2010).
1004	83.	R. A. Griffiths, L. Pavajeau, Captive breeding, reintroduction, and the conservation of
1005		amphibians. Conserv. Biol. 22, 852-861 (2008).
1006	84.	T. Ziegler, Frank-Klein, N., Ommer, S., Hürche, R. Loiselle, P.V. & Vences, M, Keeping
1007		and breeding of threatened endemic Malagasy freshwater fishes at Cologne Zoo
1008		(Germany): a contribution towards the advancement of a conservation breeding network.
1009		Der Zoologische Garten N.F. 88, 123-155 (2020).
1010	85.	L. Leiss, A. Rauhaus, A. Rakotoarison, C. Fusari, M. Vences, T. Ziegler, Review of
1011		threatened Malagasy freshwater fishes in zoos and aquaria: The necessity of an ex situ
1012		conservation network—A call for action. Zoo Biol., 10.1002/zoo.21661 (2021).
1013	86.	P. V. Loiselle, Captive breeding for the freshwater fishes of Madagascar, in <i>The Natural</i>
1014		History of Madagascar, S. M. Goodman, Benstead, J. P., Ed. (University of Chicago
1015		Press, Chicago, 2003), pp. 1569-1574.
1016	87.	K. Traylor-Holzer, K. Leus, O. Byers, Integrating ex situ management options as part of a
1017		One Plan Approach to species conservation, in The Ark and Beyond: The Evolution of
1018		Zoo and Aquarium Conservation., B. A. Minteer, J. Maienschein, J. P. Collins, Eds.
1019		(University of Chicago Press, Chicago, 2018), pp. 129-141.
1020	88.	A. Britt, B. R. Iambana, C. R. Welch, A. S. Katz, Project Betampona: Re-stocking of
1021		Varecia variegata variegata into the Betampona Reserve, in The Natural History of
1022		Madagascar, S. M. Goodman, J. Benstead, Eds. (University of Chicago Press, Chicago,
1023	_	USA, 2001).
1024	89.	Secretariat of the Convention on Biological Diversity, "Global Biodiversity Outlook 5,"
1025		(Montreal, 2020); <u>www.cbd.int/GBO5</u> .

1026 90. M. D. Barnes, L. Glew, C. Wyborn, I. D. Craigie, Prevent perverse outcomes from global 1027 protected area policy. Nat. Ecol. Evol. 2, 759-762 (2018). 1028 R. L. Pressey, P. Visconti, M. C. McKinnon, G. G. Gurney, M. D. Barnes, L. Glew, M. 91. 1029 Maron, The mismeasure of conservation. Trends Ecol. Evol. 36, 808-821 (2021). 1030 Critical Ecosystem Partnership Fund. Indian House Crow Eradication and Invasive 92. 1031 Species Surveillance in Madagascar - Madagascar Fauna and Flora Group. (2021); 1032 https://www.cepf.net/grants/grantee-projects/indian-house-crow-eradication-and-1033 invasive-species-surveillance-madagascar. 1034 93. INSTAT. instat Madagascar. (2022); https://www.instat.mg/. 1035 94. J. P. G. Jones, J. Ratsimbazafy, A. N. Ratsifandrihamanana, J. E. M. Watson, H. T. 1036 Andrianandrasana, M. Cabeza, J. E. Cinner, S. M. Goodman, F. Hawkins, R. A. 1037 Mittermeier, A. L. Rabearisoa, O. S. Rakotonarivo, J. H. Razafimanahaka, A. R. 1038 Razafimpahanana, L. Wilmé, P. C. Wright, Madagascar: Crime threatens biodiversity. 1039 Science 363, 825-825 (2019). 1040 95. J. P. G. Jones, J. Ratsimbazafy, A. N. Ratsifandrihamanana, J. E. M. Watson, H. T. 1041 Andrianandrasana, M. Cabeza, J. E. Cinner, S. M. Goodman, F. Hawkins, R. A. 1042 Mittermeier, A. L. Rabearisoa, O. S. Rakotonarivo, J. H. Razafimanahaka, A. R. 1043 Razafimpahanana, L. Wilmé, P. C. Wright, Last chance for Madagascar's biodiversity. 1044 Nat. Sustain. 2, 350-352 (2019). 1045 96. United Nations World Food Programme. Southern Madagascar faces drought-driven 1046 hunger, threatening millions. (30 November 2020,); https://www.wfp.org/news/southern-1047 madagascar-faces-drought-driven-hunger-threatening-millions. 1048 S. E. Vollset, E. Goren, C.-W. Yuan, J. Cao, A. E. Smith, T. Hsiao, C. Bisignano, G. S. 97. 1049 Azhar, E. Castro, J. Chalek, A. J. Dolgert, T. Frank, K. Fukutaki, S. I. Hay, R. Lozano, A. 1050 H. Mokdad, V. Nandakumar, M. Pierce, M. Pletcher, T. Robalik, K. M. Steuben, H. Y. 1051 Wunrow, B. S. Zlavog, C. J. L. Murray, Fertility, mortality, migration, and population scenarios for 195 countries and territories from 2017 to 2100: a forecasting analysis for 1052 1053 the Global Burden of Disease Study. The Lancet 396, 1285-1306 (2020). 1054 T. T. Gatiso, L. Kulik, M. Bachmann, A. Bonn, L. Bösch, D. Eirdosh, A. Freytag, S. 98. 1055 Hanisch, M. Heurich, T. Sop, K. Wesche, M. Winter, H. S. Kühl, Effectiveness of 1056 protected areas influenced by socio-economic context. Nat. Sustain., (2022). 1057 99. N. Dudley, *Guidelines for applying protected area management categories including* 1058 IUCN WCPA best practice guidance on recognising protected areas and assigning 1059 management categories and governance types., (IUCN, Gland, 2013), pp. 86. 1060 C. Amante, B. W. Eakins, "ETOPO1 1 Arc-minute global relief model: Procedures, data 100. sources and analysis," NOAA Technical Memorandum NESDIS NGDC-24 (National 1061 1062 Oceanic and Atmospheric Administration, 2009); 1063 https://www.ngdc.noaa.gov/mgg/global/relief/ETOPO1/docs/ETOPO1.pdf. 1064 101. UNEP-WCMC: WorldFish Centre; WRI; TNC. Global distribution of warm-water coral 1065 reefs, compiled from multiple sources including the Millennium Coral Reef Mapping 1066 Project. Version 4.1. Includes contributions from IMaRS-USF and IRD (2005), IMaRS-1067 USF (2005) and Spalding et al. (2001). (2021); https://doi.org/10.34892/t2wk-5t34. 1068 102. Center for International Earth Science Information Network - CIESIN - Columbia 1069 University. Gridded Population of the World, Version 4 (GPWv4): Population Density, 1070 Revision 11. (2018); https://doi.org/10.7927/H49C6VHW.

1071	103.	L. Giglio, C. Justice, L. Boschetti, D. Roy. MCD64A1 v006, MODIS/Terra+Aqua
1072		Burned Area Monthly L3 Global 500 m SIN Grid. (2015);
1073		https://doi.org/10.5067/MODIS/MCD64A1.006.
1074	104.	G. J. Huffman, D. T. Bolvin, E. J. Nelkin, D. B. Wolff, R. F. Adler, G. Gu, Y. Hong, K.
1075		P. Bowman, E. F. Stocker, The TRMM Multisatellite Precipitation Analysis (TMPA):
1076		Quasi-Global, Multiyear, Combined-Sensor Precipitation Estimates at Fine Scales.
1077		Journal of Hydrometeorology 8, 38-55 (2007).
1078	105.	G. Vieilledent, C. Grinand, F. A. Rakotomalala, R. Ranaivosoa, JR. Rakotoarijaona, T.
1079		F. Allnutt, F. Achard. Output data from: Combining global tree cover loss data with
1080		historical national forest-cover maps to look at six decades of deforestation and forest
1081		fragmentation in Madagascar. (2018); <u>https://doi.org/10.18167/DVN1/AUBRRC</u> .
1082	106.	J. Moat, P. Smith, Atlas of the Vegetation of Madagascar (Atlas de La Vegetation de
1083		Madagascar). (Royal Botanic Gardens, Kew, 2007).
1084	107.	World Bank, "Madagascar—Third Environment Program Support Project. Independent
1085		Evaluation Group, Project Performance Assessment Report 158221," (World Bank,
1086		Washington DC, USA, 2021).
1087	108.	I. R. Scales, The future of conservation and development in Madagascar: time for a new
1088		paradigm? Madagascar Conservation & Development 9, 5-12 (2014).
1089	109.	S. Díaz, J. Settele, E. S. Brondízio, H. T. Ngo, J. Agard, A. Arneth, P. Balvanera, K. A.
1090		Brauman, S. H. M. Butchart, K. M. A. Chan, L. A. Garibaldi, K. Ichii, J. Liu, S. M.
1091		Subramanian, G. F. Midgley, P. Miloslavich, Z. Molnár, D. Obura, A. Pfaff, S. Polasky,
1092		A. Purvis, J. Razzaque, B. Reyers, R. R. Chowdhury, YJ. Shin, I. Visseren-Hamakers,
1093		K. J. Willis, C. N. Zayas, Pervasive human-driven decline of life on Earth points to the
1094		need for transformative change. Science 366, eaax3100 (2019).
1095	110.	F. C. Bolam, L. Mair, M. Angelico, T. M. Brooks, M. Burgman, C. Hermes, M.
1096		Hoffmann, R. W. Martin, P. J. K. McGowan, A. S. L. Rodrigues, C. Rondinini, J. R. S.
1097		Westrip, H. Wheatley, Y. Bedolla-Guzmán, J. Calzada, M. F. Child, P. A. Cranswick, C.
1098		R. Dickman, B. Fessl, D. O. Fisher, S. T. Garnett, J. J. Groombridge, C. N. Johnson, R. J.
1099		Kennerley, S. R. B. King, J. F. Lamoreux, A. C. Lees, L. Lens, S. P. Mahood, D. P.
1100		Mallon, E. Meijaard, F. Méndez-Sánchez, A. R. Percequillo, T. J. Regan, L. M. Renjifo,
1101		M. C. Rivers, N. S. Roach, L. Roxburgh, R. J. Safford, P. Salaman, T. Squires, E.
1102		Vázquez-Domínguez, P. Visconti, J. C. Z. Woinarski, R. P. Young, S. H. M. Butchart,
1103		How many bird and mammal extinctions has recent conservation action prevented?
1104		Conserv. Lett. 14, e12762 (2021).
1105	111.	L. M. Gardiner, D. Rabehevitra, R. Letsara, A. Shapcott, <i>Tahina spectabilis</i> : an exciting
1106		new discovery in Madagascar ten years on. Palms 61, 69-82 (2017).
1107	112.	Durrell Wildlife Conservation Trust. Durrell Index: Ploughshare tortoise. (2022);
1108		https://www.durrell.org/wildlife/species-index/ploughshare-tortoise/.
1109	113.	Ministere de l'Enseignement Supérieur et de la Recherche Scientifique à Madagascar,
1110		"Stratégie Nationale de la Recherche Scientifique à Madagascar," (2013);
1111		http://www.recherches.gov.mg/IMG/pdf/strategie_nationale_de_la_recherche.pdf.
1112	114.	E. Razanatsoa, S. Andriantsaralaza, S. M. Holmes, O. S. Rakotonarivo, A. N.
1113		Ratsifandrihamanana, L. Randriamiharisoa, M. Ravaloharimanitra, N. Ramahefamanana,
1114		D. Tahirinirainy, J. Raharimampionona, Fostering local involvement for biodiversity
1115		conservation in tropical regions: Lessons from Madagascar during the COVID-19
1116		pandemic. Biotropica 53, 994-1003 (2021).

1117	115.	Convention on Biological Diversity and United Nations Environment Program, "First
1118		draft of the post-2020 global biodiversity framework," (2020);
1119		https://www.cbd.int/doc/c/abb5/591f/2e46096d3f0330b08ce87a45/wg2020-03-03-en.pdf.
1120	116.	P. O. Waeber, L. Wilmé, JR. Mercier, C. Camara, P. P. Lowry, II, How effective have
1121		thirty years of internationally driven conservation and development efforts been in
1122		Madagascar? PLOS ONE 11, e0161115 (2016).
1123	117.	J. Börner, D. Schulz, S. Wunder, A. Pfaff, The effectiveness of forest conservation
1124		policies and programs. Annu. Rev. Resour. 12, 45-64 (2020).
1125	118.	N. Seddon, A. Smith, P. Smith, I. Key, A. Chausson, C. Girardin, J. House, S. Srivastava,
1126		B. Turner, Getting the message right on nature-based solutions to climate change. <i>Global</i>
1127		<i>Change Biol.</i> 27 , 1518-1546 (2021).
1128	119.	O. M. Grace, J. C. Lovett, C. J. N. Gore, J. Moat, I. Ondo, S. Pironon, M. K. Langat, O.
1129		A. Pérez-Escobar, A. Ross, M. Suzan Abbo, K. K. Shrestha, B. Gowda, K. Farrar, J.
1130		Adams, R. Cámara-Leret, M. Diazgranados, T. Ulian, S. Sagala, E. Rianawati, A. Hazra,
1131		O. R. Masera, A. Antonelli, P. Wilkin, Plant Power: Opportunities and challenges for
1132		meeting sustainable energy needs from the plant and fungal kingdoms. PLANTS,
1133		PEOPLE, PLANET 2, 446-462 (2020).
1134	120.	C. Funk, M. D. Dettinger, J. C. Michaelsen, J. P. Verdin, M. E. Brown, M. Barlow, A.
1135		Hoell, Warming of the Indian Ocean threatens eastern and southern African food security
1136		but could be mitigated by agricultural development. Proc. Natl. Acad. Sci. USA 105,
1137		11081-11086 (2008).
1138	121.	J. Eklund, J. P. G. Jones, M. Räsänen, J. Geldmann, AP. Jokinen, A. Pellegrini, D.
1139		Rakotobe, O. S. Rakotonarivo, T. Toivonen, A. Balmford, Elevated fires during COVID-
1140		19 lockdown and the vulnerability of protected areas. Nat. Sustain. 5, 603-609 (2022).
1141	122.	H. S. Grantham, A. Moilanen, K. A. Wilson, R. L. Pressey, T. G. Rebelo, H. P.
1142		Possingham, Diminishing return on investment for biodiversity data in conservation
1143		planning. Conserv. Lett. 1, 190-198 (2008).
1144	123.	J. Liu, F. Slik, S. Zheng, D. B. Lindenmayer, Undescribed species have higher extinction
1145		risk than known species. Conserv. Lett., e12876 (2022).
1146	124.	IUCN. Motion 116 - Building Madagascar's capacity to counter the threat from invasive
1147		species. Motion passed at IUCN World Conservation Congress, Marseille, 3-11
1148		September, 2021. (2020); https://www.iucncongress2020.org/motion/116.
1149	125.	Madagascar Protected Areas. Protected Areas of Madagascar. (2022);
1150		https://protectedareas.mg/.
1151	126.	L. P. Koh, S. A. Wich, Dawn of drone ecology: low-cost autonomous aerial vehicles for
1152		conservation. Tropical Conservation Science 5, 121-132 (2012).
1153	127.	S. L. Maxwell, V. Cazalis, N. Dudley, M. Hoffmann, A. S. L. Rodrigues, S. Stolton, P.
1154		Visconti, S. Woodley, N. Kingston, E. Lewis, M. Maron, B. B. N. Strassburg, A.
1155		Wenger, H. D. Jonas, O. Venter, J. E. M. Watson, Area-based conservation in the twenty-
1156		first century. Nature 586, 217-227 (2020).
1157	128.	R. E. Golden Kroner, S. Qin, C. N. Cook, R. Krithivasan, S. M. Pack, O. D. Bonilla, K.
1158		A. Cort-Kansinally, B. Coutinho, M. Feng, M. I. Martínez Garcia, Y. He, C. J. Kennedy,
1159		C. Lebreton, J. C. Ledezma, T. E. Lovejoy, D. A. Luther, Y. Parmanand, C. A. Ruíz-
1160		Agudelo, E. Yerena, V. Morón Zambrano, M. B. Mascia, The uncertain future of
1161		protected lands and waters. Science 364, 881-886 (2019).
1162	129.	I. J. Bateman, G. M. Mace, The natural capital framework for sustainably efficient and
1163		equitable decision making. Nat. Sustain. 3, 776-783 (2020).

1164	130.	C. Birkinshaw, P. P. Lowry II, J. Raharimampionona, J. Aronson, Supporting Target 4 of
1165		the Global Strategy for Plant Conservation by integrating ecological restoration into
1166		Missouri Botanical Garden's conservation program in Madagascar. Annals of the
1167		Missouri Botanical Garden 99, 139-146 (2013).
1168	131.	J. Aronson, A. F. Clewell, J. N. Blignaut, S. J. Milton, Ecological restoration: A new
1169		frontier for nature conservation and economics. J. Nat. Conserv. 14, 135-139 (2006).
1170	132.	L. Robson, "The history of PHE in Madagascar: looking back over the last 25 years and
1171		forward to the next chapter," (Blue Ventures for the Madagascar PHE Network, London,
1172		2014); phemadagascar.org.
1173	133.	S. Naeem, R. Chazdon, J. E. Duffy, C. Prager, B. Worm, Biodiversity and human well-
1174		being: an essential link for sustainable development. Proc. R. Soc. Lond. B: Biol. Sci.
1175		283 , 20162091 (2016).
1176	134.	M. Poudyal, J. P. G. Jones, O. S. Rakotonarivo, N. Hockley, J. M. Gibbons, R.
1177		Mandimbiniaina, A. Rasoamanana, N. S. Andrianantenaina, B. S. Ramamonjisoa, Who
1178		bears the cost of forest conservation? <i>PeerJ</i> 6, e5106 (2018).
1179	135.	H. Ralimanana, A. L. Perrigo, R. J. Smith, J. S. Borrell, A. Crottini, S. Faurby, J. Hackel,
1180		M. T. Rajaonah, T. Randriamboavonjy, W. Testo, M. S. Vorontsova, N. Andela, T.
1181		Andermann, A. M. Andriamanohera, S. Andriambololonera, S. P. Bachman, C. D.
1182		Bacon, W. J. Baker, F. Belluardo, C. Birkinshaw, S. Cable, N. A. Canales, J. D. Carrillo,
1183		R. Clegg, C. Clubbe, R. S. C. Cooke, G. Damasco, S. Dhanda, D. Edler, H. Farooq, P. d.
1184		L. Ferreira, F. Forest, B. L. Fisher, L. M. Gardiner, S. M. Goodman, O. M. Grace, T. B.
1185		Guedes, M. C. Henniges, R. Hill, C. E. R. Lehmann, P. P. L. II, L. Marline, P. Matos-
1186		Maraví, J. Moat, B. Neves, M. G. C. Nogueira, R. E. Onstein, A. S. T. Papadopulos, O.
1187		A. Perez, L. N. Phelps, P. B. Phillipson, S. Pironon, N. A. S. Przelomska, M.
1188		Rabarimanarivo, D. Rabehevitra, J. Raharimampionona, F. Rajaonary, L. R. Rajaovelona,
1189		M. Rakotoarinivo, A. A. Rakotoarisoa, S. E. Rakotoarisoa, H. N. Rakotomalala, F.
1190		Rakotonasolo, B. A. Ralaiveloarisoa, M. Ramirez-Herranz, J. E. N. Randriamamonjy, V.
1191		Randrianasolo, A. Rasolohery, A. N. Ratsifandrihamanana, N. Ravololomanana, V.
1192		Razafiniary, H. Razanajatovo, E. Razanatsoa, M. Rivers, F. Sayol, D. Silvestro, M. F. T.
1193		Jiménez, K. Walker, B. E. Walker, P. Wilkin, J. Williams, T. Ziegler, A. Zizka, A.
1194		Antonelli. Madagascar's extraordinary biodiversity: a data repository [Data set]. (2021);
1195		https://doi.org/10.5281/zenodo.6586742.
1196	136.	A. Zizka, D. Silvestro, P. Vitt, T. M. Knight, Automated conservation assessment of the
1197		orchid family with deep learning. Conserv. Biol. 35, 897-908 (2021).
1198	137.	Madagascar Catalogue. Catalogue of the Vascular Plants of Madagascar. (2021);
1199		http://www.efloras.org/madagascar. [Accessed March 2021].
1200	138.	C. Maldonado, C. I. Molina, A. Zizka, C. Persson, C. M. Taylor, J. Albán, E. Chilquillo,
1201		N. Rønsted, A. Antonelli, Estimating species diversity and distribution in the era of Big
1202		Data: to what extent can we trust public databases? Global Ecol. Biogeogr. 24, 973-984
1203		(2015).
1204	139.	A. Zizka, C. F. Antunes, A. Calvente, M. Rocio Baez-Lizarazo, A. Cabral, J. F. R.
1205		Coelho, M. Colli-Silva, M. R. Fantinati, M. F. Fernandes, T. Ferreira-Araújo, F. Gondim
1206		Lambert Moreira, N. M. C. Santos, T. A. B. Santos, R. C. dos Santos-Costa, F. C.
1207		Serrano, A. P. Alves da Silva, A. de Souza Soares, P. G. Cavalcante de Souza, E. Calisto
1208		Tomaz, V. F. Vale, T. L. Vieira, A. Antonelli, No one-size-fits-all solution to clean
1209		GBIF. <i>PeerJ</i> , 8:e9916 (2020).

1210	140.	GBIF.org. GBIF Occurrence Download. Tracheophyta, iNaturalist. (2020);
1211		https://doi.org/10.15468/dl.jbh5dk.
1212	141.	GBIF.org. GBIF Occurrence Download. Tracheophyta, Missouri. (2020);
1213		https://doi.org/10.15468/dl.7skt3j.
1214	142.	A. Zizka, D. Silvestro, T. Andermann, J. Azevedo, C. Duarte Ritter, D. Edler, H. Farooq,
1215		A. Herdean, M. Ariza, R. Scharn, S. Svantesson, N. Wengström, V. Zizka, A. Antonelli,
1216		CoordinateCleaner: Standardized cleaning of occurrence records from biological
1217		collection databases. Methods Ecol. Evol. 10, 744-751 (2019).
1218	143.	B. H. Daru, D. S. Park, R. B. Primack, C. G. Willis, D. S. Barrington, T. J. S. Whitfeld,
1219		T. G. Seidler, P. W. Sweeney, D. R. Foster, A. M. Ellison, C. C. Davis, Widespread
1220		sampling biases in herbaria revealed from large-scale digitization. New Phytol. 217, 939-
1221		955 (2018).
1222	144.	C. Meyer, P. Weigelt, H. Kreft, Multidimensional biases, gaps and uncertainties in global
1223		plant occurrence information. Ecol. Lett. 19, 992-1006 (2016).
1224	145.	A. Zizka, A. Antonelli, D. Silvestro, sampbias, a method for quantifying geographic
1225		sampling biases in species distribution data. <i>Ecography</i> 44, 25-32 (2021).
1226	146.	S. P. Bachman, J. Moat, A. Hill, J. de la Torre, B. Scott, Supporting Red List threat
1227		assessments with GeoCAT: geospatial conservation assessment tool. ZooKeys 150,
1228		(2011).
1229	147.	J. Moat. rCAT: Conservation Assessment Tools. R package version 0.1.5. (2017);
1230		https://cran.r-project.org/package=rCAT.
1231	148.	S. E. Fick, R. J. Hijmans, WorldClim 2: new 1-km spatial resolution climate surfaces for
1232		global land areas. Int. J. Climatol. 37, 4302-4315 (2017).
1233	149.	D. M. Olson, E. Dinerstein, E. D. Wikramanayake, N. D. Burgess, G. V. N. Powell, E. C.
1234		Underwood, J. A. D'amico, I. Itoua, H. E. Strand, J. C. Morrison, C. J. Loucks, T. F.
1235		Allnutt, T. H. Ricketts, Y. Kura, J. F. Lamoreux, W. W. Wettengel, P. Hedao, K. R.
1236		Kassem, Terrestrial ecoregions of the world: a new map of life on Earth: A new global
1237		map of terrestrial ecoregions provides an innovative tool for conserving biodiversity.
1238		<i>Bioscience</i> 51 , 933-938 (2001).
1239	150.	A. Antonelli, A. Zizka, F. A. Carvalho, R. Scharn, C. D. Bacon, D. Silvestro, F. L.
1240		Condamine, Amazonia is the primary source of Neotropical biodiversity. Proc. Natl.
1241		Acad. Sci. USA 115, 6034-6039 (2018).
1242	151.	O. Venter, E. W. Sanderson, A. Magrach, J. R. Allan, J. Beher, K. R. Jones, H. P.
1243		Possingham, W. F. Laurance, P. Wood, B. M. Fekete, M. A. Levy, J. E. M. Watson,
1244		Global terrestrial Human Footprint maps for 1993 and 2009. Scientific Data 3, 160067
1245		(2016).
1246	152.	M. Diazgranados, Allkin, B., Black N., Cámara-Leret, R., Canteiro C., Carretero J.,
1247		Eastwood R., Hargreaves S., Hudson A., Milliken W., Nesbitt, M., Ondo, I., Patmore, K.,
1248		Pironon, S., Turner, R., Ulian, T. World Checklist of Useful Plant Species. (2020);
1249		doi:10.5063/F1CV4G34.
1250	153.	D. Silvestro, T. Andermann, Prior choice affects ability of Bayesian neural networks to
1251	1 5 4	identify unknowns. <i>ArXiv:2005.04987 [Cs, Stat]</i> , (2020).
1252	154.	K. He, X. Zhang, S. Ren, J. Sun, in 2015 IEEE International Conference on Computer
1253	1 5 5	<i>Vision (ICCV).</i> (2015), pp. 1026-1034.
1254	155.	R. Webportal. Rebioma. (2019); <u>http://data.rebioma.net/</u> .
1255	156.	UNEP-WCMC. Alliance for Zero Extinction sites. (2020); <u>https://www.biodiversitya-</u>
1256		z.org/content/alliance-for-zero-extinction-sites-aze.

1257	157.	H. Wickham. rvest. (2021); <u>https://rvest.tidyverse.org/</u> .
1258	158.	S. M. Goodman, J. R. Rakotoson, P. M. Razafimahatratra, M. J. Raherilalao, Introduction
1259		to part I, in The terrestrial protected areas of Madagascar: Their history, description,
1260		and biota, S. M. Goodman, M. J. Raherilalao, S. Wohlhauser, Eds. (Association Vahatra,
1261		Antananarivo, 2018), pp. 33–78.
1262	159.	GADM. GADM database of Global Administrative Areas v 3.6. (2021);
1263		https://gadm.org/data.html.
1264	160.	Madagascar Catalogue. Catalogue of the Vascular Plants of Madagascar. (2022);
1265		http://www.efloras.org/madagascar. [Accessed May 2022].
1266	161.	L. Giglio, L. Boschetti, D. P. Roy, M. L. Humber, C. O. Justice, The Collection 6
1267		MODIS burned area mapping algorithm and product. Remote Sens. Environ. 217, 72-85
1268		(2018).
1269	162.	S. Archibald, C. E. R. Lehmann, C. M. Belcher, W. J. Bond, R. A. Bradstock, A. L.
1270		Daniau, K. G. Dexter, E. J. Forrestel, M. Greve, T. He, S. I. Higgins, W. A. Hoffmann, B.
1271		B. Lamont, D. J. McGlinn, G. R. Moncrieff, C. P. Osborne, J. G. Pausas, O. Price, B. S.
1272		Ripley, B. M. Rogers, D. W. Schwilk, M. F. Simon, M. R. Turetsky, G. R. Van der Werf,
1273		A. E. Zanne, Biological and geophysical feedbacks with fire in the Earth system.
1274		Environmental Research Letters 13, 033003 (2018).
1275	163.	S. Archibald, C. E. R. Lehmann, J. L. Gómez-Dans, R. A. Bradstock, Defining pyromes
1276		and global syndromes of fire regimes. Proc. Natl. Acad. Sci. USA 110, 6442-6447 (2013).
1277	164.	S. T. Alvarado, N. Andela, T. S. F. Silva, S. Archibald, Thresholds of fire response to
1278		moisture and fuel load differ between tropical savannas and grasslands across continents.
1279		<i>Global Ecol. Biogeogr.</i> 29 , 331-344 (2020).
1280	165.	R. A. Bradstock, A biogeographic model of fire regimes in Australia: current and future
1281	1	implications. Global Ecol. Biogeogr. 19, 145-158 (2010).
1282	166.	N. Andela, D. C. Morton, L. Giglio, Y. Chen, G. R. van der Werf, P. S. Kasibhatla, R. S.
1283		DeFries, G. J. Collatz, S. Hantson, S. Kloster, D. Bachelet, M. Forrest, G. Lasslop, F. Li,
1284		S. Mangeon, J. R. Melton, C. Yue, J. T. Randerson, A human-driven decline in global
1285	1.67	burned area. Science 356 , 1356-1362 (2017).
1286	167.	M. J. Andrade-Núñez, T. M. Aide, Using nighttime lights to assess infrastructure
1287		expansion within and around protected areas in South America. <i>Environmental Research</i>
1288	160	Communications 2, 021002 (2020).
1289	168.	X. Li, Y. Zhou, M. Zhao, X. Zhao, A harmonized global nighttime light dataset 1992–
1290 1291	169.	2018. <i>Scientific Data</i> 7 , 168 (2020). T. F. Allnutt, S. Ferrier, G. Manion, G. V. N. Powell, T. H. Ricketts, B. L. Fisher, G. J.
1291	109.	Harper, M. E. Irwin, C. Kremen, JN. Labat, D. C. Lees, T. A. Pearce, F.
1292		Rakotondrainibe, A method for quantifying biodiversity loss and its application to a 50-
1293		year record of deforestation across Madagascar. <i>Conserv. Lett.</i> 1 , 173-181 (2008).
1295	170.	R Core Team, <i>R: A language and environment for statistical computing</i> . (R Foundation
1295	170.	for Statistical Computing, Vienna, Austria, 2020).
1297	171.	H. Wickham, M. Averick, J. Bryan, W. Chang, L. D. A. McGowan, R. François, G.
1298	1,11	Grolemund, A. Hayes, L. Henry, J. Hester, M. Kuhn, T. L. Pedersen, E. Miller, S. M.
1299		Bache, K. Müller, J. Ooms, D. Robinson, D. P. Seidel, V. Spinu, K. Takahashi, D.
1300		Vaughan, C. Wilke, K. Woo, H. Yutani, Welcome to the Tidyverse. <i>Journal of Open</i>
1301		Source Software 4, 1686 (2019).
1302	172.	K. Müller, H. Wickham. tibble: Simple Data Frames. (2021); <u>https://CRAN.R-</u>
1303		project.org/package=tibble.

1304	173.	H. Wickham, François, R., Henry, L., Müller, K. dplyr: A Grammar of Data
1305		Manipulation. (2021); <u>https://CRAN.R-project.org/package=dplyr</u> .
1306	174.	H. Wickham. tidyr: Tidy Messy Data. (2020); https://CRAN.R-
1307		project.org/package=tidyr.
1308	175.	H. Wickham, J. Hester. readr: Read Rectangular Text Data. (2020); https://CRAN.R-
1309		project.org/package=readr.
1310	176.	H. Wickham, Chang, W., Henry, L., Pedersen, T. L., Takahashi, K., Wilke, C., Woo, K.,
1311		Yutani, H., Dunnington, D. ggplot2: Create Elegant Data Visualisations Using the
1312		Grammar of Graphics. (2020); <u>https://CRAN.R-project.org/package=ggplot2</u> .
1313	177.	D. Pierce. ncdf4: Interface to Unidata netCDF (Version 4 or Earlier) Format Data Files.
1314		(2019); http://cirrus.ucsd.edu/pierce/ncdf.
1315	178.	R. S. Bivand, E. J. Pebesma, V. Gomez-Rubio, Applied spatial data analysis with R,
1316		Second edition., (Springer, 2013).
1317	179.	E. Pebesma. sf: Simple Features for R. (2021); <u>https://CRAN.R-project.org/package=sf</u> .
1318	180.	R. J. Hijmans. raster: Geographic Data Analysis and Modeling. R package version 3.4-5.
1319		(2020); https://CRAN.R-project.org/package=raster.
1320	181.	A. South. rnaturalearth: World Map Data from Natural Earth. (2017);
1321		https://github.com/ropenscilabs/rnaturalearth.
1322	182.	A. South. rnaturalearthdata: World Vector Map Data from Natural Earth Used in
1323		rnaturalearth. (2017); https://github.com/ropenscilabs/rnaturalearthdata.
1324	183.	E. Pebesma. stars: Spatiotemporal Arrays, Raster and Vector Data Cubes. (2020); https://
1325		cloud.r-project.org/package=stars.
1326	184.	S. Chamberlain, E. Szoecs, Z. Foster, Z. Arendsee. taxize: Taxonomic Information from
1327		Around the Web. (2020); <u>https://CRAN.R-project.org/package=taxize</u> .
1328	185.	M. Freiberg, M. Winter, A. Gentile, A. Zizka, A. N. Muellner-Riehl, A. Weigelt, C.
1329		Wirth, LCVP, The Leipzig catalogue of vascular plants, a new taxonomic reference list
1330		for all known vascular plants. Scientific Data 7, 416 (2020).
1331	186.	C. R. Harris, K. J. Millman, S. J. van der Walt, R. Gommers, P. Virtanen, D. Cournapeau,
1332		E. Wieser, J. Taylor, S. Berg, N. J. Smith, R. Kern, M. Picus, S. Hoyer, M. H. Van
1333		Kerkwijk, M. Brett, A. Haldane, J. Fernández del Río, M. Wiebe, P. Peterson, P. Gérard-
1334		Marchant, K. Sheppard, T. Reddy, W. Weckesser, H. Abbasi, C. Gohlke, T. E. Oliphant,
1335		Array programming with NumPy. Nature 585, 357-362 (2020).
1336	187.	J. Reback, jbrockmendel, W. McKinney, J. V. d. Bossche, T. Augspurger, P. Cloud, S.
1337		Hawkins, g. Sinhrks, M. Roeschke, A. Klein, T. Petersen, J. Tratner, C. She, W. Ayd, P.
1338		Hoefler, S. Naveh, M. Garcia, J. Schendel, A. Hayden, D. Saxton, R. Shadrach, M. E.
1339		Gorelli, V. Jancauskas, F. Li, attack68, A. McMaster, P. Battiston, S. Seabold, K. Dong.
1340		pandas-dev/pandas: Pandas 1.3.0. (2021);
1341		https://zenodo.org/record/5060318#.YRWfgIhKhPY.
1342	188.	K. Jordahl, J. V. d. Bossche, M. Fleischmann, J. Wasserman, J. McBride, J. Gerard, J.
1343		Tratner, M. Perry, A. G. Badaracco, C. Farmer, G. A. Hjelle, A. D. Snow, M. Cochran, S.
1344		Gillies, L. Culbertson, M. Bartos, N. Eubank, maxalbert, A. Bilogur, S. Rey, C. Ren, D.
1345		Arribas-Bel, L. Wasser, L. J. Wolf, M. Journois, J. Wilson, A. Greenhall, C. H. Filipe, F.
1346		Leblanc. geopandas/geopandas: v0.9.0. (2020);
1347		https://zenodo.org/record/4569086#.YRWgdYhKhPY.
1348	189.	S. Gillies. Rasterio: access to geospatial raster data. (2021);
1349		https://pypi.org/project/rasterio/1.2.6/.

 M. Hauser, crusaderky, S. Clark, A. Kleeman, T. Kluyver, J. Munroe, A. Amici, T. Nicholas, A. Barghini, A. Banihirwe, gimperiale, Z. Hatfield-Dodds, R. Abernathey, Illviljan, R. Bell, johnomotani, M. Roszko, P. J. Wolfram, J. Signell, K. Mühlbauer, Y. Sinai, B. Bovy. pydata/xarray: v0.18.2. (2021); https://zenodo.org/record/4774304#.YRWi4YhKhPY. A. D. Snow, D. Brochart, T. Chegini, A. Amici, D. Hoese, J. Hamman, R. Bell, RichardScottOZ, S. Henderson, T. G. Badger, T. Augspurger, pmallas, remi-braun. corteva/rioxarray: 0.4.3 Release. (2021); https://zenodo.org/record/5032168#.YRWj54hKhPY. GDAL/OGR contributors. GDAL/OGR Geospatial Data Abstraction software Library (2021); https://gdal.org. T. A. Caswell, M. Droettboom, A. Lee, E. S. d. Andrade, J. Hunter, T. Hoffmann, E. Firing, J. Klymak, D. Stansby, N. Varoquaux, J. H. Nielsen, B. Root, R. May, P. Elso K. Seppänen, D. Dale, JJ. Lee, D. McDougall, A. Straw, P. Hobson, C. Gohlke, ham T. S. Yu, E. Ma, A. F. Vincent, S. Silvester, C. Moad, N. Kniazev, E. Ernest, P. Ivano 	on,
 Illviljan, R. Bell, johnomotani, M. Roszko, P. J. Wolfram, J. Signell, K. Mühlbauer, Y. Sinai, B. Bovy. pydata/xarray: v0.18.2. (2021); https://zenodo.org/record/4774304#.YRWi4YhKhPY. A. D. Snow, D. Brochart, T. Chegini, A. Amici, D. Hoese, J. Hamman, R. Bell, RichardScottOZ, S. Henderson, T. G. Badger, T. Augspurger, pmallas, remi-braun. corteva/rioxarray: 0.4.3 Release. (2021); https://zenodo.org/record/5032168#.YRWj54hKhPY. GDAL/OGR contributors. GDAL/OGR Geospatial Data Abstraction software Library (2021); https://gdal.org. T. A. Caswell, M. Droettboom, A. Lee, E. S. d. Andrade, J. Hunter, T. Hoffmann, E. Firing, J. Klymak, D. Stansby, N. Varoquaux, J. H. Nielsen, B. Root, R. May, P. Elso K. Seppänen, D. Dale, JJ. Lee, D. McDougall, A. Straw, P. Hobson, C. Gohlke, ham T. S. Yu, E. Ma, A. F. Vincent, S. Silvester, C. Moad, N. Kniazev, E. Ernest, P. Ivano 	
 Sinai, B. Bovy. pydata/xarray: v0.18.2. (2021); <u>https://zenodo.org/record/4774304#.YRWi4YhKhPY</u>. A. D. Snow, D. Brochart, T. Chegini, A. Amici, D. Hoese, J. Hamman, R. Bell, RichardScottOZ, S. Henderson, T. G. Badger, T. Augspurger, pmallas, remi-braun. corteva/rioxarray: 0.4.3 Release. (2021); <u>https://zenodo.org/record/5032168#.YRWj54hKhPY</u>. GDAL/OGR contributors. GDAL/OGR Geospatial Data Abstraction software Library (2021); <u>https://gdal.org</u>. T. A. Caswell, M. Droettboom, A. Lee, E. S. d. Andrade, J. Hunter, T. Hoffmann, E. Firing, J. Klymak, D. Stansby, N. Varoquaux, J. H. Nielsen, B. Root, R. May, P. Elso K. Seppänen, D. Dale, JJ. Lee, D. McDougall, A. Straw, P. Hobson, C. Gohlke, ham T. S. Yu, E. Ma, A. F. Vincent, S. Silvester, C. Moad, N. Kniazev, E. Ernest, P. Ivano 	
 https://zenodo.org/record/4774304#.YRWi4YhKhPY. A. D. Snow, D. Brochart, T. Chegini, A. Amici, D. Hoese, J. Hamman, R. Bell, RichardScottOZ, S. Henderson, T. G. Badger, T. Augspurger, pmallas, remi-braun. corteva/rioxarray: 0.4.3 Release. (2021); https://zenodo.org/record/5032168#.YRWj54hKhPY. 1360 192. GDAL/OGR contributors. GDAL/OGR Geospatial Data Abstraction software Library (2021); https://gdal.org. 1362 193. T. A. Caswell, M. Droettboom, A. Lee, E. S. d. Andrade, J. Hunter, T. Hoffmann, E. Firing, J. Klymak, D. Stansby, N. Varoquaux, J. H. Nielsen, B. Root, R. May, P. Elso K. Seppänen, D. Dale, JJ. Lee, D. McDougall, A. Straw, P. Hobson, C. Gohlke, ham T. S. Yu, E. Ma, A. F. Vincent, S. Silvester, C. Moad, N. Kniazev, E. Ernest, P. Ivano 	. B.
 1356 191. A. D. Snow, D. Brochart, T. Chegini, A. Amici, D. Hoese, J. Hamman, R. Bell, RichardScottOZ, S. Henderson, T. G. Badger, T. Augspurger, pmallas, remi-braun. corteva/rioxarray: 0.4.3 Release. (2021); https://zenodo.org/record/5032168#.YRWj54hKhPY. 1360 192. GDAL/OGR contributors. GDAL/OGR Geospatial Data Abstraction software Library (2021); https://gdal.org. 1362 193. T. A. Caswell, M. Droettboom, A. Lee, E. S. d. Andrade, J. Hunter, T. Hoffmann, E. Firing, J. Klymak, D. Stansby, N. Varoquaux, J. H. Nielsen, B. Root, R. May, P. Elso K. Seppänen, D. Dale, JJ. Lee, D. McDougall, A. Straw, P. Hobson, C. Gohlke, ham T. S. Yu, E. Ma, A. F. Vincent, S. Silvester, C. Moad, N. Kniazev, E. Ernest, P. Ivano 	
 RichardScottOZ, S. Henderson, T. G. Badger, T. Augspurger, pmallas, remi-braun. corteva/rioxarray: 0.4.3 Release. (2021); https://zenodo.org/record/5032168#.YRWj54hKhPY. GDAL/OGR contributors. GDAL/OGR Geospatial Data Abstraction software Library (2021); https://gdal.org. T. A. Caswell, M. Droettboom, A. Lee, E. S. d. Andrade, J. Hunter, T. Hoffmann, E. Firing, J. Klymak, D. Stansby, N. Varoquaux, J. H. Nielsen, B. Root, R. May, P. Elso K. Seppänen, D. Dale, JJ. Lee, D. McDougall, A. Straw, P. Hobson, C. Gohlke, hand T. S. Yu, E. Ma, A. F. Vincent, S. Silvester, C. Moad, N. Kniazev, E. Ernest, P. Ivano 	
 1358 corteva/rioxarray: 0.4.3 Release. (2021); 1359 <u>https://zenodo.org/record/5032168#.YRWj54hKhPY</u>. 1360 192. GDAL/OGR contributors. GDAL/OGR Geospatial Data Abstraction software Library (2021); <u>https://gdal.org</u>. 1362 193. T. A. Caswell, M. Droettboom, A. Lee, E. S. d. Andrade, J. Hunter, T. Hoffmann, E. 1363 Firing, J. Klymak, D. Stansby, N. Varoquaux, J. H. Nielsen, B. Root, R. May, P. Elso 1364 K. Seppänen, D. Dale, JJ. Lee, D. McDougall, A. Straw, P. Hobson, C. Gohlke, hand 1365 T. S. Yu, E. Ma, A. F. Vincent, S. Silvester, C. Moad, N. Kniazev, E. Ernest, P. Ivano 	
 https://zenodo.org/record/5032168#.YRWj54hKhPY. GDAL/OGR contributors. GDAL/OGR Geospatial Data Abstraction software Library (2021); https://gdal.org. T. A. Caswell, M. Droettboom, A. Lee, E. S. d. Andrade, J. Hunter, T. Hoffmann, E. Firing, J. Klymak, D. Stansby, N. Varoquaux, J. H. Nielsen, B. Root, R. May, P. Elso K. Seppänen, D. Dale, JJ. Lee, D. McDougall, A. Straw, P. Hobson, C. Gohlke, hand T. S. Yu, E. Ma, A. F. Vincent, S. Silvester, C. Moad, N. Kniazev, E. Ernest, P. Ivano 	
 1360 192. GDAL/OGR contributors. GDAL/OGR Geospatial Data Abstraction software Library (2021); https://gdal.org. 1362 193. T. A. Caswell, M. Droettboom, A. Lee, E. S. d. Andrade, J. Hunter, T. Hoffmann, E. 1363 Firing, J. Klymak, D. Stansby, N. Varoquaux, J. H. Nielsen, B. Root, R. May, P. Elson 1364 K. Seppänen, D. Dale, JJ. Lee, D. McDougall, A. Straw, P. Hobson, C. Gohlke, hand 1365 T. S. Yu, E. Ma, A. F. Vincent, S. Silvester, C. Moad, N. Kniazev, E. Ernest, P. Ivano 	
 (2021); <u>https://gdal.org</u>. T. A. Caswell, M. Droettboom, A. Lee, E. S. d. Andrade, J. Hunter, T. Hoffmann, E. Firing, J. Klymak, D. Stansby, N. Varoquaux, J. H. Nielsen, B. Root, R. May, P. Elso K. Seppänen, D. Dale, JJ. Lee, D. McDougall, A. Straw, P. Hobson, C. Gohlke, hand T. S. Yu, E. Ma, A. F. Vincent, S. Silvester, C. Moad, N. Kniazev, E. Ernest, P. Ivano 	
 1362 193. T. A. Caswell, M. Droettboom, A. Lee, E. S. d. Andrade, J. Hunter, T. Hoffmann, E. 1363 1364 1364 1365 1365 1364 1365 1364<td></td>	
 Firing, J. Klymak, D. Stansby, N. Varoquaux, J. H. Nielsen, B. Root, R. May, P. Elso K. Seppänen, D. Dale, JJ. Lee, D. McDougall, A. Straw, P. Hobson, C. Gohlke, hand T. S. Yu, E. Ma, A. F. Vincent, S. Silvester, C. Moad, N. Kniazev, E. Ernest, P. Ivano 	
 K. Seppänen, D. Dale, JJ. Lee, D. McDougall, A. Straw, P. Hobson, C. Gohlke, hand T. S. Yu, E. Ma, A. F. Vincent, S. Silvester, C. Moad, N. Kniazev, E. Ernest, P. Ivano 	
1365 T. S. Yu, E. Ma, A. F. Vincent, S. Silvester, C. Moad, N. Kniazev, E. Ernest, P. Ivano	ı, J.
	ah,
1266 (2001)	v.
1366 matplotlib/matplotlib: REL: v3.4.2. (2021);	
1367 <u>https://zenodo.org/record/4743323#.YRWk64hKhPY</u> .	
1368 194. M. L. Waskom. seaborn: statistical data visualization. (2021);	
1369 <u>https://doi.org/10.21105/joss.03021</u> .	
1370	

1371 Acknowledgments:

1372 Carly Cowell (RBG Kew) provided information on METT assessments and monitoring and Karen 1373 Freeman (Madagascar Fauna and Flora Group) provided information on invasive vertebrates. 1374 Anna Rauhaus (Cologne Zoo), Joel Kamphausen, and Laura Leiss (both of University of Cologne) 1375 supported the zoo database analyses. Inessa Voet illustrated the graphical abstract. Julia P.G. Jones 1376 (Bangor University) contributed to discussions that shaped and improved the analyses and text. 1377 We thank James Aronson (Missouri Botanical Garden), David Ashley (UK Ambassador to 1378 Madagascar and Comoros), Adolphe Lehavana (Missouri Botanical Garden), Jonah Ratsimbazafy 1379 (Houston Zoo and the Groupe d'Etude et de Recherche sur les Primates de Madagascar), Serge 1380 Ratsirahonana (Fondation pour les Aires Protégées et la Biodiversité de Madagascar), and George 1381 E. Schatz (Missouri Botanical Garden) for their insightful feedback on the first full draft of the 1382 manuscript, and three anonymous reviewers and the editors for valuable feedback. We stress that

Madagascar's extraordinary biodiversity: Threats and opportunities

- 1383 all views expressed in this article are only those of the authors. **Data and materials availability**:
- 1384 All data is available in the manuscript or the supplementary materials.

1385 Funding: AA acknowledges financial support from the Swedish Research Council (2019-05191), 1386 the Swedish Foundation for Strategic Research (FFL15-0196) and a grant from the Kew 1387 Foundation. TA was supported by the SciLifeLab & Wallenberg Data Driven Life Science 1388 Program, grant no. KAW 2020.0239. CDB and MFTJ were supported by a grant from the Swedish 1389 Research Council to CDB, grant no. 2017-04980. FB was supported by Fundação para a Ciência 1390 e a Tecnologia, grant no. PD/BD/128493/2017. JB, JH, SP, and BEW were supported by a Future 1391 Leader Fellowship from RBG Kew. NAC was financed by H2020 MSCA-ITN-ETN Plant.ID, a 1392 European Union's Horizon 2020 research and innovation programme under grant agreement no. 1393 765000. JDC was supported by the Swiss National Science Foundation, grant no. P400PB 186733 1394 and P4P4PB_199187. AC was supported by Portuguese National Funds through the Foundation 1395 for Science and Technology, FCT, grant no. 2020.00823.CEECIND and project PTDC/BIA-1396 EVL/31254/2017. GD was supported by Vinnova, grant no. 2019-02717. DE was supported by 1397 the Swedish Research Council, grant no. 2016-00796. SF was supported by the Swedish Research 1398 Council, grant no. 2017-03862. DE was supported by the Swedish Research Council, grant no. 1399 2016-00796, and the Swedish Foundation for Strategic Research, grant no. FFL15-0196. BLF was 1400 supported by National Science Foundation, grant no. DEB- 1655076. PLF was supported by the 1401 MEMOVA project, EU Operational Programme Research, Development and Education, grant no. 1402 CZ.02.2.69/0.0/0.0/18_053/0016982. TBG is supported by a young researcher grant from São 1403 Paulo Research Foundation (FAPESP, #2021/07161-6, #2022/09428-2), Brazil. MCH and RH are 1404 Natural Environment Research Council funded Ph.D. students with the London NERC DTP 1405 (NERC Ref: NE/L002485/1). PMM was funded by the Czech Science Foundation, grant no. GJ201406 18566Y. BN was supported by the Coordenação de Aperfeiçoamento de Pessoal de Nível Superior, 1407 Brasil (CAPES) – (PDSE 88881.132750/2016-01). REO acknowledges the support of iDiv funded 1408 by the German Research Foundation (DFG-FZT 118, 202548816). ASTP was supported by the 1409 Natural Environment Research Council (NERC), grant no. NE/R001081/1. LNP was supported by 1410 a Swiss National Science Foundation Early Postdoc Mobility Grant, grant no. P2LAP2_187745. 1411 MRH was supported by a beca de doctorado del Instituto de Ecología y Biodiversidad, Chile; 1412 Programa de Doctorado en Biología y Ecología Aplicada, Universidad Católica del Norte, 1413 Universidad de La Serena, La Serena, Chile and a ANID National Scholarship (grant no. 1414 21181931); Institute of Ecology and Biodiversity (Project ANID FB210006). ER was supported 1415 by the NRF / SASSCAL (Southern African Science Service Centre), grant no. 118589, and the 1416 NRF / African Origins Platform, grant no. 117666. FS was supported by European Union's 1417 Horizon 2020 research and innovation program under the Marie Skłodowska-Curie grant 1418 agreement, grant no. 838998. DS received funding from the Swiss National Science Foundation 1419 (PCEFP3_187012; FN-1749) and from the Swedish Research Council (VR: 2019-04739). MSV 1420 was supported by a GBIF: Biodiversity Information for Development grant. KW was supported 1421 by a Techne Arts and Humanities Research Council Doctoral Training Partnership. PW was 1422 supported by the Darwin Initiative, grant nos 22-005 and EIDPO049.

Author contributions: The paper was project-led, with overall writing responsibility, by AA,
ALP, HRal, and RJS. The content was divided into three sections, with corresponding working
groups, each making full use of the expertise and direct in-country experience of the 25 Malagasy
co-authors. The sections were organized, written, and led by ALP, HRal, JSB, MSV, MTR, RJS,
SF, and TR. Formal analyses were carried out by ARas, AZ, DE, DS, HF, JSB, LNP, MCH, MRi,
MSV, RSCC, SF, TA, and WT. Visualizations and figures were done by DE, FS, HF, HRaz, JSB,

Madagascar's extraordinary biodiversity: Threats and opportunities

1429 LNP, and RSCC. This paper and its sister manuscript on evolution, distribution and use (1) were 1430 based on the outputs of a consortium focusing on Madagascar's biodiversity. The data curation, 1431 investigation and resources therefore formed the foundation for the project as a whole and we 1432 therefore list all co-authors involved in these activities across both papers. Data curation was 1433 carried out by AC, AMA, ARak, ARas, AZ, BAR, BLF, BN, CDB, DE, GD, DR, ER, FRaj, FRak, 1434 FS, HNR, HRal, HRaz, JDC, JENR, JH, JM, KW, LM, LNP, LRR, MFTJ, MGCN, MRab, MRH, 1435 MRI, MSV, MTR, NA, NAC, NASP, NR, OAP, PLF, PMM, PBP, PW, RC, REO, RH, SA, SC, 1436 SD, SER, SMG, SP, TBG, TR, TZ, VRan, VRaz, and WT. Investigation was carried out by AC, 1437 AMA, ARak, ARas, ASTP, BAR, BN, FB, FRak, HNR, HRaz, MGCN, OAP, OMG, PLF, PMM, 1438 PW, RA, RH, RSCC, SER, and TBG. Methodology was developed by AC, AZ, BEW, CERL, DS, 1439 JH, JM, JSB, LNP, MSV, SPB, and TA. Resources were provided by AC, DR, ER, JR, LM, MRak, 1440 MSV, MTR, NASP, and TR. Software was designed by AZ, BEW, DE, DS, and HF. Validations 1441 were carried out by AC, DE, JM, and WJB. All co-authors were involved in the writing, revision 1442 and editing of the text.

1443 **Competing interests:** Authors declare no competing interests.

1444 Data and materials availability: All data is available in the main text or the Supplementary
1445 Materials available on the *Science* website.

1446

- 1447 Supplementary Materials
- 1448 Materials and Methods
- 1449 Figure S1
- 1450 Tables S1–S8

1451 References 135-194

1452

1453