1 Lipid storage patterns in marine copepods: environmental, ecological

2 and intrinsic drivers

- 3 Alessandro Cavallo^{1,2} & Lloyd S. Peck^{1,*}
- 4 ¹ British Antarctic Survey, High Cross, Madingley road, Cambridge CB3 0ET, UK
- ² Present address: Department of Biochemistry, University of Oxford, South Parks road, Oxford OX1 3QU,
- 6 UK
- 7 * Corresponding author: lspe@bas.ac.uk / +44 (0) 1223221603
- 8 ORCiD IDs 0000-0002-0135-0032 (A. C.); 0000-0003-3479-6791 (L. S. P.)

9 ABSTRACT

10 Seasonality of food supply is a major driver of physiological and ecological adaptations of marine 11 zooplankton. High latitude marine copepods accumulate lipids for maintenance and reproductive maturation 12 during the food-depleted winter period. The relationship between latitude and lipid storage in copepods is 13 well established, but it is influenced by many factors, such as trophic position, sex and depth distribution. In 14 this study, the influence of latitude and collection depth, trophic level, sex and the presence or absence of 15 dormancy on the relative amount and composition of lipids stored was assessed by analysing published data. Our analyses confirmed higher lipid contents (expressed as % dry weight) in high latitude species, and in 16 17 deep-dwelling tropical copepods compared to shallow-living ones. Contrary to our original hypothesis, 18 carnivorous and herbivorous copepods had similar lipid levels. Copepod species that undergo dormancy had 19 higher levels of wax ester, and were more common at polar and temperate latitudes. Lastly, adult male and 20 female copepods did not significantly differ in the amount of lipids they store, suggesting that the portion of 21 male reproductive investment which may depend on lipid stores has been underestimated. Taken together, 22 these results both confirm some previously reported trends, and refute others.

23 INTRODUCTION

24 Copepods are among the most abundant animals on Earth, with some estimates in the order of trillions 25 globally (Humes, 1994). Their ecological importance is due to their trophic position, where they provide a link 26 between their microplanktonic prey species and higher consumers. Copepods make up a major fraction of 27 the diet of fish larvae (Helle, 1994; Turner, 2004; Buckley and Durbin, 2006; Llopiz, 2013; Robert et al., 2014) 28 and planktivorous fish (Dommasnes et al., 2004). In this sense, their role is analogous to that of planktonic 29 protozoans, which link bacterioplankton to metazoan micro- and mesoplankton through "trophic 30 repackaging" (Gifford, 1991). Other copepod predators include chaetognaths (Oresland, 1987), jellyfish 31 (Graham and Kroutil, 2001), baleen whales (Pendleton et al., 2009; Baumgartner et al., 2013) and seabirds 32 (Springer and Roseneau, 1985). Indeed, copepod abundance is a good predictor of the endangered North 33 Atlantic right whale's distribution (Pendleton et al., 2009; Baumgartner et al., 2013). Copepods also 34 contribute to the biological carbon pump, by both active and passive processes, namely vertical migration 35 and faecal pellet production, respectively (reviewed in Turner, 2015). Copepods' input to the biological pump 36 is realised by the utilisation of storage lipids at depth, during periods of diapause (Jónasdóttir et al., 2015). 37 Jónasdóttir et al. (2015) quantified the contribution of lipid-replete, diapausing Calanus finmarchicus CV 38 copepodids to carbon export in the North Atlantic ("lipid pump"), showing that it is of a similar magnitude to 39 passive sinking processes. This contribution is primarily dependent on copepod stocks at depth, respiration 40 rate and mortality (Jónasdóttir et al., 2015). Therefore, knowledge of the annual lipid accumulation patterns, 41 life cycle and physiology (in particular, metabolic rate at depth) of seasonally migrating copepods is important 42 for assessing their contribution to the biological pump through active carbon transport. In turn, this could be 43 estimated by integrating information on the intrinsic and extrinsic drivers of lipid storage patterns in marine 44 copepod species other than C. finmarchicus.

45 Seasonality of food supply is a major factor affecting biological processes in polar marine species (Clarke, 46 1988; Arntz *et al.*, 1994; Peck *et al.*, 2006; Peck, 2018). It is considered a major ecological driver of lipid 47 accumulation in high-latitude herbivorous copepods (Conover and Huntley, 1991; Lee *et al.*, 2006). 48 Furthermore, it has been proposed as the main factor limiting growth in polar waters, not just in copepods 49 (Clarke, 1988; Peck, 2018). Seasonality of predation risk has also been proposed as an underappreciated 50 factor potentially shaping high-latitude copepod life cycles (Kaartvedt, 2000; Varpe, 2012), however its 51 influence on lipid storage has not been investigated. At high latitudes, phytoplankton blooms provide a 52 relatively short window of opportunity for foraging, during which early developmental stages of copepods 53 typically grow at fast rates (Clarke and Peck, 1991; Søreide et al., 2016). At the onset of autumn/winter, late 54 copepodid stages of herbivorous species typically migrate to the deep layers, where they undergo post-55 embryonic dormancy (or diapause) until the following spring (Lee et al., 2006). Dormancy is characterised by 56 a termination of feeding activity and a marked decrease in metabolic and growth rates (Baumgartner and 57 Tarrant, 2017). There can be substantial deviation from this generalised life cycle, with some species 58 reproducing multiple times a year during the warmer months (multigeneration life cycle), others only 59 reproducing once per life cycle (annual life cycle) and others needing two or more years to complete their 60 life cycle (multiyear cycle, characteristic of some polar herbivorous species), following Conover (1988)'s 61 categorisation. Species with a broad geographical distribution also display considerable intraspecific variation 62 in their life cycles and lipid accumulation patterns. For instance, the life cycle duration of the arctic and 63 subarctic copepod Calanus hyperboreus lasts between one and four years, depending on the location (Hirche, 1997 and references therein). 64

65 Lipids are used up over the winter period for maintenance and reproductive maturation (Hirche, 1996; Evanson et al., 2000), and copepods start migrating from shallow depths only when they have stored 66 67 sufficient lipid reserves (the lipid accumulation window hypothesis: Schmid et al. (2018)). Mobilised storage 68 lipids also fuel the activity of lecithotrophic early larval stages (nauplii) (Lee et al., 2006). A distinction should 69 be made between species whose life history is characterised by capital breeding on one end of the continuum, where reproduction is fuelled by stored "capital" (Stephens et al., 2009), such as energetic 70 71 reserves in the form of lipids, and income breeding on the other end, where reproductive costs are met by 72 day-to-day foraging during the reproductive season (Jönsson, 1997; Stephens et al., 2009). Mathematical 73 modelling evidence predicts that for capital breeders, the "sufficiency" of lipid reserves is dependent on the 74 trade-off between predation risk during the foraging season and the benefit of continued feeding for

75 reproductive maturation and/or maintenance during dormancy, while income breeders would store just 76 enough lipids for maintenance (Varpe and Ejsmond, 2018). For omnivorous and carnivorous species, the 77 adaptive significance of lipid storage is less clear, as their food supplies are expected to be less seasonally 78 variable (Clarke, 1988). Nonetheless, some omnivorous and carnivorous copepods have been shown to store 79 large amounts of lipids (Auel and Hagen, 2005), despite not undergoing dormancy and actively feeding 80 throughout winter. For some opportunistic omnivores, such as Metridia longa, the phytoplankton bloom still 81 represents the period of maximal prey quality and quantity (Båmstedt and Ervik, 1984). Thus, they are 82 believed to store lipid, albeit to a lesser extent than their herbivorous counterparts, to cope with suboptimal 83 foraging conditions during the winter (Båmstedt and Ervik, 1984). It has been hypothesised that seasonality 84 should contribute less to the life cycle of omnivorous and carnivorous species (Clarke, 1988). However, 85 annual variation in the availability of herbivorous copepods in surface waters may in turn impose a resource 86 limitation for carnivorous species preying on them. This is the case for the planktivorous Atlantic herring 87 Clupea harengus, which rapidly increases in body mass (Varpe et al., 2005) and relative lipid content 88 (Stoddard, 1967; McGurk et al., 1980) after a short intensive feeding period in the spring and summer 89 months, when its main prey C. finmarchicus is in surface waters.

90 The two main storage lipid classes in marine copepods are wax ester (WE) and triacylglycerol (TAG). Wax 91 esters are long-chain esters (C₂₈-C₄₂) of diet-derived fatty acids and *de novo* synthesised fatty alcohols 92 (Sargent, 1978), while triacylglycerols are triesters of glycerol and three fatty acid chains. Because dietary 93 fatty acids are generally unmodified, they provide a chemical signature of the different prey taxa consumed 94 by copepods (Graeve et al., 1994; Kattner and Hagen, 1995). Wax esters are the main long-term storage lipids 95 of deep sea and polar marine copepods, while triacylglycerols make up a lesser proportion of the total storage 96 lipids and fuel short-term metabolic needs (Lee and Barnes, 1975; Lee et al., 2006). The Antarctic calanoid C. 97 propinguus represents an exception to this, as it stores mainly high-energy triacylglycerols, containing de 98 novo elongated fatty acids (Hagen et al., 1993; Kattner et al., 1994). The adaptive significance of wax ester 99 synthesis and storage in most copepod species, as opposed to triacylglycerols, is unclear. According to one 100 hypothesis, wax esters could be synthesised more quickly than triacylglycerols (Bauermeister and Sargent, 101 1979), however there is no evidence supporting this. Triacylglycerols, on the other hand, are utilised 102 preferentially during short-term starvation, however it is not clear whether this is because they can be 103 catabolised more quickly, as it has been suggested (Lee *et al.*, 2006). Because they are less dense than TAGs 104 (Bauermeister and Sargent, 1979), WEs have been suggested to be important for buoyancy regulation, 105 however several studies have provided evidence against this hypothesis (see Discussion).

The hypothesised key role of seasonality of food supply in shaping polar organisms' life cycles and growth
 dynamics (Clarke, 1988) allows the following predictions to be made, concerning lipid accumulation in marine
 copepods.

P1. Total lipid and wax ester contents will be higher with increasing latitude (Lee *et al.*, 1971; Clarke and
Peck, 1991).

P2. Upwelling systems at lower latitudes are also highly seasonal (García-Reyes and Largier, 2012; Vidal *et al.*, 2017; Walter *et al.*, 2018; Pinochet *et al.*, 2019), and several copepod species inhabiting them
undergo ontogenetic vertical migration and/or dormancy in winter (Peterson, 1998). These species
store lipids to an extent comparable to that of their high-latitude counterparts (Verheye *et al.*, 1992;
Lee *et al.*, 2006). For this reason, we predict that copepods sampled from areas characterised by
upwelling will have a higher lipid and wax ester content than copepods sampled at similar latitudes,
but from areas not affected by upwelling.

118 P3. Lipid and wax ester contents will increase with depth of occurrence, particularly in tropical species 119 (Lee and Hirota, 1973). This is driven not only by seasonality of food supply (i.e. seasonal migrators 120 to the deep sea), but also by the general food limitation of deep sea habitats (Harding, 1974; Smith 121 et al., 2008), which would make lipid storage beneficial for deep-sea copepods (Lee et al., 1971). 122 Although metabolic rate decreases with depth in several taxa (Childress, 1975; Seibel and Drazen, 2007), this does not seem to be the case for copepods (Thuesen and Miller, 1998). Within-species, 123 124 however, dormant stages typically have a reduced metabolic rate compared to non-dormant ones 125 (Baumgartner and Tarrant, 2017), allowing a slow utilisation of the stored lipids.

P4. Lipid content will be highest in herbivorous species and lowest in omnivorous and carnivorous
 species, as food supplies for herbivorous species are predominantly restricted to the short summer
 productive season at high latitudes (Clarke, 1988; Clarke and Peck, 1991) or during upwelling events
 at lower latitudes (Verheye *et al.*, 1992).

P5. A) In species which undergo dormancy, lipid content will be higher than in non-dormant species, due
 to the adaptive significance of lipid depots to many polar and temperate species for maintenance
 during dormancy and reproduction during or after dormancy (Hagen and Auel, 2001). Moreover,
 wax ester content will also be higher in species undergoing dormancy, given that many of these
 species are found in high latitude environments and store large amounts of wax esters (Lee *et al.*,
 1971). B) Dormancy will be most prevalent at higher latitudes because of the progressively stronger
 environmental seasonality.

P6. Lipid content may be the same in adult females and males, due to the underappreciated magnitude
of spermatophore production costs (Bjærke *et al.*, 2016). Previous laboratory experiments showed
that in some species spermatophore production is dependent on food availability (Bjærke *et al.*,
2016), which would suggest a limited dependence on stored lipids. However this is not the case for
other species (Burris and Dam, 2015). Studies comparing energetic investment into gametes of male
and female copepods are lacking, however male gametogenic investment is known to be equal to or
higher than females' in some other marine invertebrates (Tyler *et al.*, 2003; Grange *et al.*, 2004).

144 Zooplankton lipid dynamics literature is characterised by a multitude of standalone reports, focussed on 145 single or selected few species (see Supplementary Table 1), with some notable exceptions (e.g. Lee, Hirota 146 and Barnett, 1971; Lee and Hirota, 1973). Despite this, some authors have comprehensively reviewed 147 zooplankton lipid accumulation drivers and features (e.g. Hagen and Auel, 2001; Lee, Hagen and Kattner, 148 2006). The present review aims to expand their work by quantitatively analysing published lipid content data 149 for marine copepods, including almost 100 species. We specifically aim to assess whether lipid content data 150 support the aforementioned predictions, and to explore how various environmental, ecological and intrinsic 151 drivers may shape lipid storage and accumulation strategies in marine copepods.

152 MATERIALS AND METHODS

153 Data selection

On July, 31st 2018, a literature search in Web of Science (All Databases) was performed, with the following queries: "copepod* AND (lipid storage OR storage lipid*)" and "zooplankton* AND (lipid storage OR storage lipid*)" (i.e. copepod/zooplankton lipid storage/storage lipids). The results were screened for relevant primary sources, and other references were retrieved from the literature cited in the primary articles.

Three copepod lipid content measures were compiled from the published literature: total lipid (TL) as % dry 158 159 weight, triglyceride/triacylglycerol (TAG) and wax ester (WE), both expressed as % TL. Additionally, absolute 160 TL content (expressed as μ g/individual) was also retrieved from the sources reporting it, however it was not 161 used in the analysis, as it would be expected to change with body size. Where necessary, data were extracted 162 from plots using WebPlotDigitizer 4.1 (Rohatgi, 2018). Only studies where lipids were extracted by chemical 163 methods (i.e. chloroform/dichloromethane:methanol extraction and chromatography-based lipid class 164 analysis) were included in the analysis, therefore excluding lipid sac area/volume-based estimations of lipid 165 content. A list of lipid isolation and lipid class analysis methods used in the selected primary sources is 166 available in Supplementary Table 6. Furthermore, sources which did not report the developmental stage of 167 the sampled copepods were excluded from the dataset.

The following data, when available, were also recorded: collection period, location, depth and sex of the sampled copepods. Species included were further classified into different "feeding guilds" (herbivorous, omnivorous or carnivorous), based on published accounts of their feeding behaviour (from gut content analyses, mouth-part morphology-based assessments, feeding experiments, isotope and marker fatty acids/alcohols analyses). Similarly, information on seasonal (post-embryonic) dormancy (i.e. presence or absence of dormancy in the life cycle) was compiled. For the purpose of this review, dormancy was defined as a period spent at depth below the photic zone without feeding.

175 Data analysis

176 For the comparisons among latitudinal zones (P1, see Introduction), feeding guilds (P4), between species 177 undergoing dormancy and those which do not (P5), and between sexes (P6), lipid content measurements of 178 adult females were averaged across studies for each species, without first averaging multiple measurements 179 obtained from the same study (Supplementary Table 2). For species where data were derived from a single 180 source, multiple measurements were averaged for that source where applicable. For the comparison 181 between copepods sampled from upwelling and non-upwelling areas (P2), lipid content measurements of 182 adult females were averaged for each species, but the distinction between upwelling and non-upwelling 183 areas was maintained. Thus, for some species two average values were present, one for samples collected 184 from upwelling areas, one for samples collected from non-upwelling areas (Supplementary Table 3). Similarly, 185 for the comparison among depth classes (P3), lipid content measurements of adult females were averaged 186 for each species, but the distinction between depth classes was maintained. Thus, some species presented 187 more than one average value, e.g. one for samples collected from epipelagic depths and another for samples 188 collected from mesopelagic depths (Supplementary Table 4; see below for definitions of each depth class). 189 Data were not partitioned based on the collection period (i.e. season), so average values include all available 190 data for any one species, regardless of the time sampling. In all instances, the average measure was either 191 the mean or the median TL/TAG/WE content, depending on whether the distribution of the data was normal 192 or not normal, respectively. Data distribution was assessed by inspection of normal Q-Q plots in R (R Core 193 Team, 2018).

The following broad latitudinal categorisations were made: Polar (66.5-90° N or S), Temperate (23.5-66.5° N or S) and Tropical (23.5° N – 23.5° S). Collection depth data in published articles were often reported as ranges. For the purpose of this analysis, depths were therefore categorised as either epipelagic (0-200 m), mesopelagic (201-1000 m) or bathypelagic (1000-4000 m).

Because TAG and WE contents were expected to be negatively correlated, a Spearman's correlation test was performed on the subset of species where data were available for both measures. Adult female lipid content (TL, TAG and WE) was compared among latitudinal classes, feeding guilds and between species that undergo dormancy and those that do not. Lipid content (TL, TAG and WE) of adult female copepods from tropical 202 latitudes was also compared between upwelling vs non-upwelling areas, and among depth classes. The 203 datasets were restricted to adult females for consistency, mainly because data for adult males were relatively 204 scarce in the literature. Moreover, lipid content was compared between sexes, restricting the analysis to 205 adult stages of species where data for both sexes were available. Lastly, lipid content measures (TL, TAG and 206 WE) of copepodid V (CV) stages were compared among latitudinal zones, feeding guilds and between species 207 that undergo dormancy and those that do not. One-way ANOVAs or two-sample t tests were performed if 208 the assumptions of normal distribution and homoscedasticity were met, whereas Kruskal-Wallis or Wilcoxon 209 signed-rank/rank sum tests were performed when they were not. Such assumptions were assessed by 210 Shapiro and Levene's tests respectively, and in some instances the data were transformed (loge or square 211 root) to achieve normal distribution and/or homoscedasticity. Posthoc tests (Tukey's test or Dunn's test with 212 Benjamini-Hochberg correction) were performed where applicable, following ANOVA and Kruskal-Wallis 213 tests respectively. The relationship between dormancy and latitude (P5 B) was investigated by performing a 214 two-way Chi-square test, scoring each species as either dormant or not, and assigning it to its respective 215 latitudinal zone. A summary of the analyses performed is presented in Table 1.

All analyses were performed in R, version 3.5.0 (R Core Team, 2018).

217 **RESULTS**

A dataset of TL, TAG and WE content measures of 99 species of marine copepods (Supplementary Table 1) was collated from published literature. The data was obtained through database searches yielding a total of 433 sources, of which 40 were selected according to the criteria outlined in the Materials and methods section (Supplementary Table 1). Adult female WE and TAG contents were inversely correlated (Table 1), therefore only the analyses on TL and WE contents are reported. Whilst WE and TAG contents were not correlated in CV stages (Table 1), the analyses were also limited to TL and WE contents for consistency and ease of comparison. TAG content data is available in Supplementary Tables 1-4.

225 Copepod lipid content changes with latitude, but not between upwelling and non-upwelling areas

Average lipid content values for each species were compared among latitudinal classes representative of where they were collected. Significant differences in total lipid content of adult females were identified among latitudinal zones (Table 1). In particular, polar copepods had significantly higher TL content than temperate and polar ones (Figure 1A). On the other hand, there were no significant differences in WE contents of adult females among latitudinal zones (Table 1), however polar copepods also appeared to have the highest WE content (Figure 1B). TL and WE contents of CVs were not significantly different among latitudinal zones (Table 1; Supplementary Figure 1).

Lipid content measures were also compared between copepods collected from upwelling vs non-upwelling areas at tropical latitudes. There was no significant difference in TL or WE contents of adult female tropical copepods collected from upwelling areas compared to those collected from non-upwelling areas (Table 1; Supplementary Figure 2).

237 <u>Tropical deep-sea copepods have higher lipid content than shallow-living ones</u>

The influence of collection depth on tropical copepods' lipid content was investigated. TL content of adult females was significantly different among depth classes (Table 1), with copepods sampled from the bathypelagic zone having a significantly higher TL content than those sampled from the epipelagic zone (Figure 2A). This was not the case for WEs (Table 1; Figure 2B). The analysis was repeated including only tropical copepods sampled from non-upwelling areas, to minimise the effect of dormancy and ontogenetic
vertical migration on copepod lipid storage in upwelling areas. In this subset, there were no significant
differences in TL or WE contents among depth classes (Table 1; Supplementary Figure 3).

245 <u>Carnivorous copepods store more lipids than omnivorous ones</u>

In order to determine whether diet may affect the amount of stored lipid in copepods, lipid content measures were compared among herbivorous, omnivorous and carnivorous species. TL and WE contents were significantly higher in carnivorous species compared to omnivorous ones (adult female subset, Table 1; Figure 3). The same did not hold true for CVs (Table 1; Supplementary Figure 4).

250 Copepods undergoing dormancy store more wax esters than those which do not

251 Lastly, the effect of dormancy on copepod lipid storage strategies was assessed, by comparing species which 252 undergo dormancy with those that do not. Moreover, the relationship between the occurrence of dormancy 253 and latitude was investigated. While there was no significant difference in TL content between species 254 exhibiting and not exhibiting dormancy (Table 1; Figure 4A), the difference was clearly significant for WE 255 content (Table 1; Figure 4B), which was higher in the former group (Figure 4B). On the other hand, CV 256 copepod TL and WE contents did not vary significantly between species exhibiting or not exhibiting dormancy 257 (Table 1; Supplementary Figure 5). There was a significant relationship between the occurrence of dormancy 258 and latitudinal zone (Table 1). Species exhibiting dormancy were almost entirely restricted to polar and 259 temperate latitudes, with only one tropical species out of 61 undergoing dormancy in its life cycle (Figure 260 4C).

261 Female and male copepods do not differ in the amount of stored lipids

Lipid content measures were also compared between sexes, in species where data were available for both sexes. Adult male and female copepods did not differ significantly in their TL or WE contents (Table 1; Supplementary Figure 6). 265 **DISCUSSION**

The present study aimed to quantitatively assess the influence of environmental, life cycle and biological factors on lipid accumulation patterns in marine copepods. In particular, six predictions (P1-6, see Introduction), were tested by analysing copepod lipid content data retrieved from the primary literature.

269 Our analyses demonstrated that TL content in copepods increased with latitude (Figure 1) in an expected 270 fashion (P1), however tropical species sampled from upwelling areas did not store more TL or WE than those 271 from non-upwelling areas, as hypothesised (P2). The results confirmed our initial prediction (P3) that tropical 272 deeper-living copepods would have higher lipid content than shallow-living species (Figure 2A). This was not 273 the case, however, for WEs (Figure 2B). Contrary to expectations (P4), carnivores had higher TL and WE 274 contents than omnivorous species, and their TL and WE levels were similar to herbivores' (Figure 3B). Species 275 exhibiting dormancy had higher WE contents than those that did not (Figure 4B), as expected (P5). Lastly, 276 male and female copepods did not store significantly different amounts of lipids (Supplementary Figure 6), 277 as was expected from P6. These points are dealt with in more detail below. CV stages broadly showed the 278 same lipid accumulation trends as adult females (Supplementary Figures 1, 4 and 5), however none of the 279 factors analysed (latitude, depth and life cycles including dormancy) had a significant effect on TL or WE 280 contents (Table 1). Given the considerably smaller sample sizes of the CV analyses (Table 1), this is likely a 281 result of lower statistical power compared to the analyses restricted to adult females.

282 Lipid storage data compiled in the present study were uneven across latitudinal regions: north temperate 283 and tropical copepods comprised 72 out of 94 species where data were available (adult females subset, see 284 Supplementary Table 1). Of these, 44 were tropical and 28 were north temperate, which aligns with the trend 285 of relatively high diversity of copepods in tropical regions, that gradually decreases in north temperate and 286 north polar regions, reported by Rombouts et al. (2009). South temperate copepods however, despite being 287 relatively diverse (Rombouts et al., 2009), only comprised 6 out of 94 species in the present dataset 288 (Supplementary Table 2). This suggests that a sampling bias may be, at least partially, responsible for the 289 latitudinal imbalance of lipid content data available in the literature, and highlights a paucity of data and 290 research in the southern hemisphere.

292 Polar and temperate copepod species have previously been reported to have higher TL and WE contents than 293 tropical species (Lee et al., 1971; Lee and Hirota, 1973). Hence, TL and WE contents were expected to increase 294 with latitude (P1, see Introduction). The present analysis broadly confirmed this prediction for adult females 295 (Figure 1), but not for CVs (Supplementary Figure 1). Copepods store lipids primarily for overwintering and/or 296 reproduction in seasonal environments (Hagen and Schnack-Schiel, 1996; Varpe et al., 2009; Maps et al., 297 2014). Indeed, seasonality shapes many aspects of polar and temperate species' life cycles (Arntz et al., 1994; 298 Peck et al., 2006; Peck, 2018), as exemplified by the high incidence and adaptive value of capital breeding at 299 these latitudes (Varpe et al., 2009). Wax esters followed the same trend (Figure 1B), which is not surprising, 300 considering that most species primarily use WEs for storage (Supplementary Table 2). In fact, of the species 301 where data were available for TAG and WE contents, only 27 out of 67 primarily stored TAGs, of which 16 302 were tropical and with low TL levels (mostly < 20 % of dry mass). Nevenzel (1970) proposed two hypotheses 303 to explain the function of wax ester accumulation: to aid buoyancy and as an energy reserve. The role of WEs 304 in buoyancy regulation has been the subject of ongoing debate in the scientific literature since then. Evidence 305 from theoretical models and empirical data suggests that accumulation of WEs alone cannot be responsible 306 for prolonged periods of neutral buoyancy at depth (Campbell, 2003). Instead, Campbell (2003) proposed 307 that ionic buoyancy regulation may be employed by vertically migrating copepods, as is the case for many 308 other pelagic marine invertebrates (Barnes et al., 2001). Although high haemolymph ammonium 309 concentrations have been recorded in Antarctic copepod species, these do not appear to change with depth 310 (Sartoris et al., 2010) or season (Schründer et al., 2013), suggesting that other factors may be at play. More 311 recently, copepods have been hypothesised to control their buoyancy by modulating WE fatty alcohol 312 saturation level, which would in turn affect the depth at which neutral buoyancy is achieved (Pond, 2012). If 313 this was the case, there would be a clear advantage in storing WEs over TAGs, perhaps explaining the high 314 incidence of WE as the main storage lipid in copepods (Pond, 2012), and the prevalence of WEs at high 315 latitudes (Figure 1B). However, WEs are also major constituents of many non-diapausing tropical copepods' 316 storage lipids (e.g. Paraeuchaeta spp., Gaussia princeps, Megacalanus princeps, Gaetanus pileatus, etc., see

Supplementary Table 2), raising questions on whether the adaptive significance of this lipid class in thesespecies is in fact related to buoyancy.

319 In contrast to WEs, triacylglycerols (TAGs) are believed to provide for short-term energy needs in most 320 copepods, and they are preferentially utilised during starvation (Lee and Barnes, 1975; Mauchline, 1998; Lee 321 et al., 2006). However, there are exceptions, i.e. species which use TAGs as storage lipids (e.g. Calanus 322 propinquus, Euchirella rostromagna, Paralabidocera antarctica, etc., see Supplementary Table 2). In 323 particular, Calanus simillimus, Eucalanus bungii and E. californicus not only primarily store TAGs, but also 324 undergo dormancy at depth (Supplementary Table 2). Considering the relatively minor contribution of WEs 325 to their TL content, it is likely that these species do not rely on WEs for buoyancy regulation (see above). The 326 molecular and physiological mechanisms underpinning preferential TAG utilisation during short-term 327 starvation are largely unknown. The evolutionarily conserved 3-hydroxyacyl-CoA dehydrogenase enzyme is 328 central to fatty acid β -oxidation, and its activity is often used as a general biomarker for lipid catabolism 329 (Hassett, 2006; Freese et al., 2016). However, it is unclear how lipid catabolic pathways are regulated in short-330 term TAG breakdown as opposed to long-term WE utilisation.

331 Tropical copepods in upwelling regions such as the Benguela and Humboldt upwelling systems are 332 characterised by high relative lipid content, comparable to high latitude species (Lee et al., 2006). Despite 333 this, our analysis showed that copepods sampled in upwelling areas at tropical latitudes did not significantly 334 differ in the amount of TL or WE they accumulated compared to ones sampled in non-upwelling areas 335 (Supplementary Figure 2). It should be noted, however, that this analysis was based on a limited number of 336 sources (Table 1), which presented lipid content data for only a small number of geographical regions, and 337 thus these data should be interpreted with care. The timing of dormancy and stage succession dynamics of 338 tropical copepods in upwelling areas are not well understood, and the life-cycle information available has been described as "rudimentary" (Peterson, 1998). Lipid content data from a wider range of locations and 339 340 with a higher temporal resolution will be needed in order to definitively rule out a difference in lipid 341 accumulation strategies between copepods found in upwelling vs non-upwelling areas at tropical latitudes.

342 Influence of depth on lipid storage in tropical copepods

343 The intraspecific differences in lipid content between depth zones are well established in ontogenetic 344 migrants (Lee et al., 2006), reflecting a need to store lipids for overwintering at depth. Interspecific 345 differences in lipid content between shallow- and deep-dwelling species have been observed in copepods 346 (Lee et al., 1971) and zooplankton in general (Clarke and Peck, 1991), especially from tropical and subtropical 347 latitudes. These observations are supported by our analysis, as there was a trend of increasing TL and WE 348 contents from the epipelagic to the bathypelagic zone (Figure 2), and a significantly higher TL content in 349 copepods collected from bathypelagic vs epipelagic depths (Figure 2A). There was a large variability in WE 350 content (Figure 2B), with values ranging from 0.1 to 91 % of TL (Supplementary Figure 4). In an attempt to 351 reduce this variability, an additional analysis restricted to tropical species collected from non-upwelling areas 352 was performed (Table 1). The differences seen between depth zones were less clear in this subset 353 (Supplementary Figure 3), likely due to the much smaller sample size. It should be noted that, in the vast 354 majority of studies compiled, copepods were collected by vertical hauls to the surface, thus making depth 355 comparisons difficult. Future studies should use higher resolution stratified sampling to facilitate wider scale 356 interspecific comparisons of lipid storage patterns and other traits that may vary with depth of occurrence 357 in copepods.

358 The effect of diet on lipid content and composition

359 Herbivorous copepods from high latitudes rely on a highly seasonal food supply, especially in polar zones, 360 while omnivorous species often stay active during the winter (Graeve et al., 1994; Hagen and Auel, 2001). 361 Likewise, carnivorous species tend to feed all year round (Øresland and Ward, 1993). Winter feeding in 362 omnivorous and carnivorous species not only translates to lower lipid reserves than in herbivorous species 363 (Clarke and Peck, 1991; Graeve et al., 1994; Mauchline, 1998), but also to slower lipid turnover in conditions 364 of high prey abundance (Boissonnot et al., 2016). Whether the slower incorporation of diet-derived lipids into storage depots in omnivorous/carnivorous copepods is caused by fundamentally different physiological 365 366 mechanisms of lipid utilisation between omnivorous/carnivorous species and herbivorous ones is not known. 367 Because omnivorous and carnivorous copepods continue feeding during the winter, it was predicted that they would have lower lipid content than herbivorous species (P4, see Introduction). Surprisingly, in the 368

369 present analysis TL and WE contents were not significantly different between herbivorous and carnivorous 370 copepods (Figure 3). On the other hand, carnivorous copepods had significantly higher TL and WE contents 371 than omnivorous species (Figure 3). Lipid-rich carnivorous species are well known, and lipid storage patterns 372 are particularly well documented in Paraeuchaeta spp. (Auel and Hagen, 2005). Despite the fact that 373 Paraeuchaeta spp. seem to continue feeding throughout the winter (Øresland and Ward, 1993), TL levels 374 change seasonally and peak in the summer/autumn in epi-mesopelagic species (Auel and Hagen, 2005) such 375 as P. antarctica (Figure 5). However, this seasonal trend is considerably less pronounced than in some 376 herbivorous species (e.g. Calanoides acutus, see Figure 5). The seasonal trend in TL levels may be driven by 377 sub-optimal feeding conditions during the winter, however the stark ontogenetic pattern of TL accumulation 378 suggests that a large fraction of the stored lipids is invested into eggs and early developmental stages, which 379 do not start feeding until CIII-IV (Auel and Hagen, 2005). If other carnivorous copepods were characterised 380 by a comparably high reproductive investment, this could explain their relatively high TL and WE contents 381 (Figure 3). High lipid content in carnivorous copepods may also be explained by the potential limitation 382 imposed by the seasonal fluctuations in prey abundance, e.g. herbivorous copepod "standing crop" (Clarke, 383 1988). Nonetheless, the adaptive significance of a high lipid content in carnivorous copepods remains 384 unresolved. Most seasonal studies have focussed on diapausing herbivorous species, while carnivorous 385 copepods have been assumed to stay active during the winter and to feed throughout. Future investigations 386 should assess the seasonal patterns of lipid storage, feeding patterns and depth distribution of carnivorous 387 copepods, with a particular focus on reproductive investment and energy use during winter.

A higher lipid content in carnivorous zooplankton would have potential implications for bioaccumulation (and possibly biomagnification) of lipophilic pollutants. Indeed, bioaccumulation potential increases with lipid content (LeBlanc, 1995), which in turn, as shown here, increases with trophic level in copepods. Moreover, bioaccumulation has been shown to be greater for pollutants taken up via feeding than passively through the surrounding water (Magnusson and Tiselius, 2010), although this was not the case for less recalcitrant pollutants such as polycyclic aromatic hydrocarbons (Arias *et al.*, 2016). This suggests that the trophic link between herbivorous and carnivorous copepods would potentially be a prime route for the bioaccumulation of lipophilic compounds. Indeed, field evidence supports this hypothesis, as organic pollutant concentrations
 in carnivorous zooplankton and ice-associated fauna are higher than in herbivorous species in the Arctic
 (Borgå *et al.*, 2002; Hallanger *et al.*, 2011). However, laboratory experiments taking into account lipid content
 and composition of zooplankton are needed to identify the exact mechanisms of bioaccumulation between
 different trophic levels.

400 <u>The relationship between lipid storage and the occurrence of dormancy in copepods from different</u> 401 <u>latitudinal zones</u>

402 It was predicted that species undergoing dormancy in their life cycles would have a higher lipid content than 403 ones not exhibiting dormancy (P5 A, see Introduction). Our data did not have sufficient temporal resolution 404 to allow differentiation between seasons, but time of sampling is expected to influence lipid content 405 measures, e.g. in the pre- vs post-dormancy periods. Nonetheless, the present analysis supported our 406 prediction, especially when considering WE content (Figure 4B). Only one tropical species undergoing 407 dormancy was identified: Rhincalanus nasutus in the Red Sea (Schnack-Schiel et al., 2008). Because of vertical 408 mixing effects this species has a highly seasonal food supply (Farstey, 2001). All other species exhibiting 409 dormancy were from polar or temperate latitudes (Figure 4C), and species from these latitudes were 410 significantly more likely to exhibit dormancy in their life cycle (Table 1). In support of our result, a recent 411 modelling study determined food availability (i.e. phytoplankton bloom dynamics) and temperature to be 412 two major factors influencing seasonal vertical migration timing in high latitude environments (Bandara et al., 2018). In the North Atlantic, phytoplankton blooms initiate later and are shorter with increasing latitude 413 414 (Friedland et al., 2016). However, a recent analysis of satellite-obtained chlorophyll concentration data 415 collected between 1997 and 2007 reported that the relationship between bloom duration and latitude was 416 not linear (Sapiano et al., 2012). On the contrary, bloom duration was demonstrated to vary zonally rather 417 than latitudinally on a global scale (Sapiano et al., 2012). This could potentially explain the higher number of 418 temperate species undergoing dormancy compared to polar ones (Figure 4C). The relationship between 419 dormancy duration, lipid storage and latitude (or phytoplankton bloom duration) remains to be determined,

especially when comparing temperate and polar species (Figure 4C). Modelling approaches (e.g. Maps *et al.*,
2014; Bandara *et al.*, 2018), coupled with high quality field and satellite data, hold great promise.

422 Lipid storage and reproductive cycles

423 There is a wealth of studies highlighting the relationship between lipid storage and gonad maturation in 424 female copepods (e.g. Hirche and Kattner, 1993; Hagen and Schnack-Schiel, 1996; Hirche, 1996), which have 425 traditionally been thought to invest more energy than males in sexual maturation (Gatten et al., 1980). Male 426 copepods generally have a higher mortality rate than females (Kiørboe, 2006), serving the "brief function" of 427 reproduction (Conover, 1988). In some species, this is due to males having a naturally shorter lifespan than 428 females. For instance, virgin Oithona davisae males live almost half as long as virgin females (Ceballos and 429 Kiørboe, 2011). Many studies investigating changes in gonad mass upon spawning in other marine 430 invertebrates show little or no difference between males and females (Grange et al., 2004, 2007) and some 431 studies reported higher reproductive investment by males than females, for example in the Antarctic scallop 432 Adamussium colbecki (Tyler et al., 2003). Male reproductive investment in copepods is not well-characterised 433 (Titelman et al., 2007), and recent studies suggest that it could be higher than previously thought (Bjærke et 434 al., 2016). In Calanus glacialis and C. finmarchicus, males develop earlier than females and before the 435 phytoplankton bloom, suggesting that their gonad maturation is entirely reliant on lipid stores (Tande and 436 Hopkins, 1981; Kosobokova, 1999). Kosobokova (1999) argued that the production of spermatozoa may be 437 relatively more expensive in energy terms than ova on a unit mass basis, as they contain more energetically-438 costly proteinaceous material. There were no significant differences in lipid content between adults of the 439 two sexes in the present analysis (Supplementary Figure 6), indicating that overall energy cycles are very 440 likely similar, and that male reproductive investment, if dependent on lipid stores, could bear a similar 441 energetic cost to females. However, making general conclusions should only be done with great care, 442 considering that lipid content information for adult males was only available for 22 out of 99 species 443 (Supplementary Table 2).

444 Summary and outlook

445 The present analysis provides support for the well-established trend for higher lipid content with increasing 446 latitude in copepods, confirming Clarke and Peck (1991)'s observed trend for zooplankton in general. This is 447 likely due to the larger effect of seasonality, as lipid-rich diapausing species tend to inhabit polar and 448 temperate basins (Figure 4C). However, the effect of seasonality is modulated by the life cycle and feeding 449 habits of copepods, as exemplified by the seasonal lipid dynamics of four sympatric Antarctic copepods 450 (Figure 5). Carnivorous copepods, unexpectedly, had higher lipid content than omnivorous species, and some 451 species were influenced by seasonality, though to a lesser extent than herbivorous species (see Figure 5). 452 Lipid content was not statistically different between male and female copepods, suggesting that the portion 453 of male reproductive investment which may depend on lipid stores has been underestimated (Bjærke et al., 454 2016). The results presented here highlight a need for further research in several areas. Firstly, annual field 455 surveys should be conducted to elucidate carnivorous species' life cycles: their high lipid content cannot be 456 assumed to be constant throughout the year (see Figure 5). In general, field surveys should include depth-457 stratified sampling, in order to pinpoint the role of depth in shaping copepods' lipid storage patterns. 458 Secondly, male reproductive investment and lipid storage patterns, which have also been neglected in the 459 literature, need to be quantified by field and experimental studies. Thirdly, exact sample sizes (n) for each 460 sample used to determine lipid content or composition should be clearly reported instead of ranges, as this 461 will allow more rigorous analyses of available data. Lastly, our dataset revealed a striking sampling imbalance 462 against south temperate species, despite copepods being very diverse in this region (Rombouts et al., 2009). 463 Thus, there is a compelling need for more field surveys south of the Equator.

464 SUPPLEMENTARY MATERIAL

The following supplementary material is available at *ICESJMS* online: ICES_Supplementary_Tables (Excel file). 465 466 Supplementary Table 1 contains the raw lipid content data, as extracted from the literature. Supplementary Table 2 contains the average lipid content data used for the latitudinal, feeding guild, dormancy and sex 467 468 analyses (P1, P4, P5, P6, see Introduction). Supplementary Table 3 contains average lipid content data used 469 for the comparison between copepods sampled from upwelling vs non-upwelling areas (P2). Supplementary 470 Table 4 contains average lipid content data used for the depth analysis (P3). Supplementary Table 5 contains 471 high temporal resolution lipid content data of four sympatric species (see Figure 5). Supplementary Table 6 472 contains a breakdown of the lipid extraction methods used.

473 **ACKNOWLEDGEMENTS**

The authors would like to thank Joseph White for collating some lipid content data from the literature in the early stages of the project. We would also like to thank Dr Øystein Varpe and two anonymous reviewers for their comments and suggestions on how to improve the manuscript. A. C. and L. S. P. were financed by the UKRI Natural Environment Research Council (NERC) core funds to the British Antarctic Survey.

478 AUTHOR CONTRIBUTIONS

A. C. collated and analysed the data. L. S. P. conceived the study and obtained the funding. A. C. and L. S. P.
interpreted the results and co-wrote the original draft.

481 **REFERENCES**

- Arias, A. H., Souissi, A., Roussin, M., Ouddane, B., and Souissi, S. 2016. Bioaccumulation of PAHs in marine
 zooplankton: an experimental study in the copepod *Pseudodiaptomus marinus*. Environmental Earth
 Sciences, 75: 691.
- 485 Arntz, W., Brey, T., and Gallardo, V. A. 1994. Antarctic zoobenthos. Oceanography and marine biology, 32:
 486 241–304.
- 487 Auel, H., and Hagen, W. 2005. Body mass and lipid dynamics of Arctic and Antarctic deep-sea copepods
- 488 (Calanoida, Paraeuchaeta): ontogenetic and seasonal trends. Deep Sea Research Part I: Oceanographic
- 489 Research Papers, 52: 1272–1283.
- 490 Båmstedt, U., and Ervik, A. 1984. Local variations in size and activity among Calanus finmarchicus an
- 491 *Metridia longa* (Copepoda, Calanoida) overwintering on the west coast of Norway. Journal of Plankton
 492 Research, 6: 843–857.
- Bandara, K., Varpe, Ø., Ji, R., and Eiane, K. 2018. A high-resolution modeling study on diel and seasonal
 vertical migrations of high-latitude copepods. Ecological Modelling, 368: 357–376.
- 495 Barnes, R. S. K., Calow, P. P., Olive, P. J. W., Golding, D. W., and Spicer, J. I. 2001. The invertebrates: a
- 496 synthesis. Blackwell Science, Malden, MA.
- Bauermeister, A., and Sargent, J. R. 1979. Wax esters: major metabolites in the marine environment. Trends
 in Biochemical Sciences, 4: 209–211.
- Baumgartner, M. F., Lysiak, N. S. J., Carter Esch, H., Zerbini, A. N., Berchok, C. L., and Clapham, P. J. 2013.
- 500 Associations between North Pacific right whales and their zooplanktonic prey in the southeastern
- 501 Bering Sea. Marine Ecology Progress Series, 490: 267–284.
- Baumgartner, M. F., and Tarrant, A. M. 2017. The Physiology and Ecology of Diapause in Marine Copepods.
 Annual Review of Marine Science, 9: 387–411.
- 504 Bjærke, O., Andersen, T., Bækkedal, K. S., Nordbotten, M., Skau, L. F., and Titelman, J. 2016. Paternal

505

energetic investments in copepods. Limnology and Oceanography, 61: 508–517.

506 Boissonnot, L., Niehoff, B., Hagen, W., Søreide, J. E., and Graeve, M. 2016. Lipid turnover reflects life-cycle 507 strategies of small-sized Arctic copepods. Journal of Plankton Research, 38: 1420–1432.

508 Borgå, K., Gabrielsen, G. W., and Skaare, J. U. 2002. Differences in contamination load between pelagic and

- 509 sympagic invertebrates in the Arctic marginal ice zone: influence of habitat, diet and geography.
- 510 Marine Ecology Progress Series, 235: 157–169.
- 511 Buckley, L. J., and Durbin, E. G. 2006. Seasonal and inter-annual trends in the zooplankton prey and growth
- 512 rate of Atlantic cod (Gadus morhua) and haddock (Melanogrammus aeglefinus) larvae on Georges
- 513 Bank. Deep Sea Research Part II: Topical Studies in Oceanography, 53: 2758–2770.
- 514 Burris, Z. P., and Dam, H. G. 2015. Spermatophore production as a function of food abundance and age in
- 515 the calanoid copepods, *Acartia tonsa* and *Acartia hudsonica*. Marine Biology, 162: 841–853.
- Campbell, R. W. 2003. Role of lipids in the maintenance of neutral buoyancy by zooplankton. Marine
 Ecology Progress Series, 263: 93–99.
- 518 Ceballos, S., and Kiørboe, T. 2011. Senescence and Sexual Selection in a Pelagic Copepod. PLOS ONE, 6:
 519 e18870.
- 520 Childress, J. J. 1975. The respiratory rates of midwater crustaceans as a function of depth of occurrence and
- 521 relation to the oxygen minimum layer off Southern California. Comparative Biochemistry and
- 522 Physiology Part A: Physiology, 50: 787–799.
- 523 Clarke, A. 1988. Seasonality in the antarctic marine environment. Comparative Biochemistry and Physiology
 524 Part B: Comparative Biochemistry, 90: 461–473.
- 525 Clarke, A., and Peck, L. S. 1991. The physiology of polar marine zooplankton. Polar Research, 10: 355–369.
- 526 Conover, R. J. 1988. Comparative life histories in the genera *Calanus* and *Neocalanus* in high latitudes of the
- 527 northern hemisphere. Hydrobiologia, 167: 127–142.

Conover, R. J., and Huntley, M. 1991. Copepods in ice-covered seas—Distribution, adaptations to seasonally
 limited food, metabolism, growth patterns and life cycle strategies in polar seas. Journal of Marine
 Systems, 2: 1–41.

Dommasnes, A., Melle, W., Dalpadado, P., and Ellertsen, B. 2004. Herring as a major consumer in the
 Norwegian Sea. ICES Journal of Marine Science, 61: 739–751.

533 Evanson, M., Bornhold, E. A., Goldblatt, R. H., Harrison, P. J., and Lewis, A. G. 2000. Temporal variation in

body composition and lipid storage of the overwintering, subarctic copepod Neocalanus plumchrus in

535 the Strait of Georgia, British Columbia (Canada). Marine Ecology Progress Series, 192: 239–247.

536 Farstey, V. 2001. Feeding and vertical distribution of the calanoid copepods Rhincalanus nasutus Giesbrecht

and Pleuromamma indica Wolfenden in the seasonally mixed water column in the northern part of

538 the Gulf of Aquaba. Hebrew University of Jerusalem, Jerusalem.

Freese, D., Søreide, J. E., Graeve, M., and Niehoff, B. 2016. A year-round study on metabolic enzymes and
body composition of the Arctic copepod *Calanus glacialis*: implications for the timing and intensity of
diapause. Marine Biology, 164: 3.

542 Friedland, K. D., Record, N. R., Asch, R. G., Kristiansen, T., Saba, V. S., Drinkwater, K. F., Henson, S., et al.

543 2016. Seasonal phytoplankton blooms in the North Atlantic linked to the overwintering strategies of
544 copepods. Elementa: Science of the Anthropocene, 4: 99.

García-Reyes, M., and Largier, J. L. 2012. Seasonality of coastal upwelling off central and northern
California: New insights, including temporal and spatial variability. Journal of Geophysical Research:
Oceans, 117: C03028.

Gatten, R. R., Sargent, J. R., Forsberg, T. E. V., O'Hara, S. C. M., and Corner, E. D. S. 1980. On the Nutrition
 and Metabolism of Zooplankton XIV. Utilization of Lipid by Calanus helgolandicus During Maturation
 and Reproduction. Journal of the Marine Biological Association of the United Kingdom, 60: 391.

551 Gifford, D. J. 1991. The Protozoan-Metazoan Trophic Link In Pelagic Ecosystems. The Journal of

552 Protozoology, 38: 81–86.

- Graeve, M., Hagen, W., and Kattner, G. 1994. Herbivorous or omnivorous? On the significance of lipid
 compositions as trophic markers in Antarctic copepods. Deep Sea Research Part I: Oceanographic
 Research Papers, 41: 915–924.
- Graham, W. M., and Kroutil, R. M. 2001. Size-based Prey Selectivity and Dietary Shifts in the Jellyfish,
 Aurelia aurita. Journal of Plankton Research, 23: 67–74.
- 558 Grange, L. J., Tyler, P. A., Peck, L. S., and Cornelius, N. 2004. Long-term interannual cycles of the
- 559 gametogenic ecology of the Antarctic brittle star *Ophionotus victoriae*. Marine Ecology Progress
 560 Series, 278: 141–155.
- Grange, L. J., Tyler, P. A., and Peck, L. S. 2007. Multi-year observations on the gametogenic ecology of the
 Antarctic seastar *Odontaster validus*. Marine Biology, 153: 15–23.
- 563 Hagen, W., Kattner, G., and Graeve, M. 1993. Calanoides acutus and Calanus propinquus, Antarctic
- 564 copepods with different lipid storage modes via wax esters or triacylglycerols. Marine Ecology
 565 Progress Series, 97: 135–142.
- - for overwintering or reproduction? Deep Sea Research Part I: Oceanographic Research Papers, 43:
 139–158.

Hagen, W., and Schnack-Schiel, S. B. 1996. Seasonal lipid dynamics in dominant Antarctic copepods: Energy

- Hagen, W., and Auel, H. 2001. Seasonal adaptations and the role of lipids in oceanic zooplankton. Zoology,
- 570 104: 313–326.

566

- Hallanger, I. G., Ruus, A., Herzke, D., Warner, N. A., Evenset, A., Heimstad, E. S., Gabrielsen, G. W., et al.
- 572 2011. Influence of season, location, and feeding strategy on bioaccumulation of halogenated organic
- 573 contaminants in Arctic marine zooplankton. Environmental Toxicology and Chemistry, 30: 77–87.
- Harding, G. C. H. 1974. The Food of Deep-Sea Copepods. Journal of the Marine Biological Association of the
 United Kingdom, 54: 141.

576	Hassett, R. P. 2006. Physiological characteristics of lipid-rich 'fat' and lipid-poor 'thin' morphotypes of
577	individual Calanus finmarchicus C5 copepodites in nearshore Gulf of Maine. Limnology and
578	Oceanography, 51: 997–1003.

- 579 Helle, K. 1994. Distribution of early juvenile Arcto-Norwegian cod (Gadus morhua L.) in relation to food
- abundance and watermass properties. *In* Cod and climate change Proceedings of a symposium, pp.
- 581 440–448. Ed. by S. Jakobsson, J and Atthorsson, OS and Beverton, RJH and Bjornsson, B and Daan, N
- and Frank, KT and Meincke, J and Rothschild, B and Sundby, S and Tilseth.
- 583 Hirche, H.-J., and Kattner, G. 1993. Egg production and lipid content of *Calanus glacialis* in spring: indication
- 584 of a food-dependent and food-independent reproductive mode. Marine Biology, 117: 615–622.
- 585 Hirche, H.-J. 1996. Diapause in the marine copepod, Calanus finmarchicus A review. Ophelia, 44: 129–
 586 143.
- 587 Hirche, H.-J. 1997. Life cycle of the copepod *Calanus hyperboreus* in the Greenland Sea. Marine Biology,
 588 128: 607–618.
- 589 Humes, A. G. 1994. How many copepods? Hydrobiologia, 292: 1–7.
- Jónasdóttir, S. H., Visser, A. W., Richardson, K., and Heath, M. R. 2015. Seasonal copepod lipid pump
- 591 promotes carbon sequestration in the deep North Atlantic. Proceedings of the National Academy of
 592 Sciences, 112: 12122–12126.
- Jönsson, K. I. 1997. Capital and Income Breeding as Alternative Tactics of Resource Use in Reproduction.
 Oikos, 78: 57–66.
- Kaartvedt, S. 2000. Life history of *Calanus finmarchicus* in the Norwegian Sea in relation to planktivorous
 fish. ICES Journal of Marine Science, 57: 1819–1824.
- 597 Kattner, G., Graeve, M., and Hagen, W. 1994. Ontogenetic and seasonal changes in lipid and fatty
- 598 acid/alcohol compositions of the dominant Antarctic copepods *Calanus propinquus, Calanoides acutus*
- and *Rhincalanus gigas*. Marine Biology, 118: 637–644.

600 Kattner, G., and Hagen, W. 1995. Polar herbivorous copepods – different pathways in lipid biosynthesis.

```
601 ICES Journal of Marine Science, 52: 329–335.
```

- 602 Kiørboe, T. 2006. Sex, Sex-Ratios, and the Dynamics of Pelagic Copepod Populations. Oecologia, 148: 40–50.
- 603 Kosobokova, K. N. 1999. The reproductive cycle and life history of the Arctic copepod Calanus glacialis in
- the White Sea. Polar Biology, 22: 254–263.
- 605 LeBlanc, G. A. 1995. Trophic-Level Differences in the Bioconcentration of Chemicals: Implications in
- Assessing Environmental Biomagnification. Environmental Science & Technology, 29: 154–160.
- 607 Lee, R. F., Hirota, J., and Barnett, A. M. 1971. Distribution and importance of wax esters in marine copepods
- and other zooplankton. Deep Sea Research and Oceanographic Abstracts, 18: 1147–1165.
- 609 Lee, R. F., and Hirota, J. 1973. Wax esters in tropical zooplankton and nekton and the geographical
- 610 distribution of was esters in marine copepods. Limnology and Oceanography, 18: 227–239.
- Lee, R. F., and Barnes, A. T. 1975. Lipids in the mesopelagic copepod, Gaussia princeps. Wax ester utilization
- during starvation. Comparative Biochemistry and Physiology Part B: Comparative Biochemistry, 52:
- 613 265–268.
- Lee, R. F., Hagen, W., and Kattner, G. 2006. Lipid storage in marine zooplankton. Marine Ecology Progress
 Series, 307: 273–306.
- Llopiz, J. K. 2013. Latitudinal and taxonomic patterns in the feeding ecologies of fish larvae: A literature
 synthesis. Journal of Marine Systems, 109–110: 69–77.
- Magnusson, K., and Tiselius, P. 2010. The importance of uptake from food for the bioaccumulation of PCB
 and PBDE in the marine planktonic copepod Acartia clausi. Aquatic Toxicology, 98: 374–380.
- 620 Maps, F., Record, N. R., and Pershing, A. J. 2014. A metabolic approach to dormancy in pelagic copepods
- 621 helps explaining inter- and intra-specific variability in life-history strategies. Journal of Plankton
- 622 Research, 36: 18–30.

- Mauchline, J. 1998. Chemical Composition. *In* The Biology of Calanoid Copepods, pp. 220–252. Academic
 Press.
- 625 McGurk, M. D., Green, J. M., McKone, W. D., Spencer, K., and Canada. 1980. Condition indices, energy
- 626 density and water and lipid content of Atlantic herring (Clupea harengus harengus) of southeastern
- 627 Newfoundland. Dept. of Fisheries and Oceans, Ottawa.
- Nevenzel, J. C. 1970. Occurrence, function and biosynthesis of wax esters in marine organisms. Lipids, 5:
 308–319.
- 630 Oresland, V. 1987. Feeding of the chaetognaths *Sagitta elegans* and *S. setosa* at different seasons in
- 631 Gullmarsfjorden, Sweden. Marine Ecology Progress Series, 39: 69–79.
- Øresland, V., and Ward, P. 1993. Summer and winter diet of four carnivorous copepod species around
 South Georgia. Marine Ecology Progress Series, 98: 73–78.
- 634 Peck, L. 2018. Antarctic marine biodiversity: adaptations, environments and responses to change. In
- 635 Oceanography and Marine Biology: an annual review, pp. 105–236. Ed. by S. J. Hawkins, A. J. Evans, A.
- 636 C. Dale, L. B. Firth, and I. P. Smith. Taylor and Francis.
- 637 Peck, L. S., Convey, P., and Barnes, D. K. A. 2006. Environmental constraints on life histories in Antarctic
- 638 ecosystems: tempos, timings and predictability. Biological Reviews, 81: 75–109.
- 639 Pendleton, D. E., Pershing, A. J., Brown, M. W., Mayo, C. A., Kenney, R. D., Record, N. R., and Cole, T. V. N.
- 640 2009. Regional-scale mean copepod concentration indicates relative abundance of North Atlantic right
- 641 whales. Marine Ecology Progress Series, 378: 211–225.
- Peterson, W. 1998. Life cycle strategies of copepods in coastal upwelling zones. Journal of Marine Systems,
 15: 313–326.
- Pinochet, A., Garcés-Vargas, J., Lara, C., and Olguín, F. 2019. Seasonal Variability of Upwelling off CentralSouthern Chile. Remote Sensing, 11: 1737.
- Pond, D. W. 2012. The physical properties of lipids and their role in controlling the distribution of

- 647 zooplankton in the oceans. Journal of Plankton Research, 34: 443–453.
- 648 R Core Team. 2018. R: A Language and Environment for Statistical Computing. Vienna, Austria.
- 649 Robert, D., Murphy, H. M., Jenkins, G. P., and Fortier, L. 2014. Poor taxonomical knowledge of larval fish
- 650 prey preference is impeding our ability to assess the existence of a "critical period" driving year-class
- 651 strength. ICES Journal of Marine Science, 71: 2042–2052.
- 652 Rohatgi, A. 2018. WebPlotDigitizer. Austin, TX.
- 653 Rombouts, I., Beaugrand, G., Ibaňez, F., Gasparini, S., Chiba, S., and Legendre, L. 2009. Global latitudinal
- variations in marine copepod diversity and environmental factors. Proceedings of the Royal Society B:
 Biological Sciences.
- Sapiano, M. R. P., Brown, C. W., Schollaert Uz, S., and Vargas, M. 2012. Establishing a global climatology of
 marine phytoplankton phenological characteristics. Journal of Geophysical Research: Oceans, 117:
 C08026.
- 659 Sargent, J. R. 1978. Marine wax esters. Science Progress, 65: 437–458.
- 660 Sartoris, F. J., Thomas, D. N., Cornils, A., and Schiela, S. B. S. 2010. Buoyancy and diapause in Antarctic
- 661 copepods: The role of ammonium accumulation. Limnology and Oceanography, 55: 1860–1864.
- 662 Schmid, M. S., Maps, F., and Fortier, L. 2018. Lipid load triggers migration to diapause in Arctic *Calanus*
- 663 copepods—insights from underwater imaging. Journal of Plankton Research, 40: 311–325.
- 664 Schnack-Schiel, S. B., Niehoff, B., Hagen, W., Böttger-Schnack, R., Cornils, A., Dowidar, M. M., Pasternak, A.,
- 665 *et al.* 2008. Population dynamics and life strategies of *Rhincalanus nasutus* (Copepoda) at the onset of
- the spring bloom in the Gulf of Aqaba (Red Sea). Journal of Plankton Research, 30: 655–672.
- Schründer, S., Schnack-Schiel, S. B., Auel, H., and Sartoris, F. J. 2013. Control of Diapause by Acidic pH and
 Ammonium Accumulation in the Hemolymph of Antarctic Copepods. PLOS ONE, 8: e77498.
- 669 Seibel, B. A., and Drazen, J. C. 2007. The rate of metabolism in marine animals: environmental constraints,

- 670 ecological demands and energetic opportunities. Philosophical Transactions of the Royal Society B:
- 671 Biological Sciences, 362: 2061–2078.
- 672 Smith, C. R., De Leo, F. C., Bernardino, A. F., Sweetman, A. K., and Arbizu, P. M. 2008. Abyssal food
- 673 limitation, ecosystem structure and climate change. Trends in Ecology & Evolution, 23: 518–528.
- 674 Søreide, J. E., Leu, E., Berge, J., Graeve, M., and Falk-Petersen, S. 2016. Timing of blooms, algal food quality
- and Calanus glacialis reproduction and growth in a changing Arctic. Global Change Biology, 16: 3154–
 3163.
- Springer, A., and Roseneau, D. 1985. Copepod-based food webs: Auklets and oceanography in the Bering
 Sea. Marine Ecology Progress Series, 21: 229–237.
- Stephens, P. A., Boyd, I. L., McNamara, J. M., and Houston, A. I. 2009. Capital breeding and income
 breeding: their meaning, measurement, and worth. Ecology, 90: 2057–2067.
- Stoddard, J. H. 1967. Studies of the condition (fatness) of herring. Biological Station, Fisheries Research
 Board of Canada, St. Andrews, N.B.
- Tande, K. S., and Hopkins, C. C. E. 1981. Ecological investigations of the zooplankton community of
- Balsfjorden, northern Norway: The genital system in *Calanus finmarchicus* and the role of gonad
- 685 development in overwintering strategy. Marine Biology, 63: 159–164.
- Thuesen, E. V, and Miller, C. B. 1998. Ecophysiological interpretation of oxygen consumption rates and
 enzymatic activities of deep-sea copepods . Marine Ecology Progress Series, 168: 95–107.
- Titelman, J., Varpe, Ø., Eliassen, S., and Fiksen, Ø. 2007. Copepod mating: chance or choice? Journal of
 Plankton Research, 29: 1023–1030.
- Turner, J. T. 2004. The importance of small planktonic copepods and their roles in pelagic marine food
 webs. Zoological Studies, 43: 255–266.
- 692 Turner, J. T. 2015. Zooplankton fecal pellets, marine snow, phytodetritus and the ocean's biological pump.
- 693 Progress in Oceanography, 130: 205–248.

- Tyler, P. A., Reeves, S., Peck, L., Clarke, A., and Powell, D. 2003. Seasonal variation in the gametogenic
- 695 ecology of the Antarctic scallop *Adamussium colbecki*. Polar Biology, 26: 727–733.
- Varpe, Ø., Fiksen, Ø., and Slotte, A. 2005. Meta-ecosystems and biological energy transport from ocean to
 coast: the ecological importance of herring migration. Oecologia, 146: 443.
- Varpe, Ø., Jørgensen, C., Tarling, G. A., and Fiksen, Ø. 2009. The adaptive value of energy storage and
 capital breeding in seasonal environments. Oikos, 118: 363–370.
- Varpe, Ø. 2012. Fitness and phenology: annual routines and zooplankton adaptations to seasonal cycles.
 Journal of Plankton Research, 34: 267–276.
- Varpe, Ø., and Ejsmond, M. J. 2018. Trade-offs between storage and survival affect diapause timing in
 capital breeders. Evolutionary Ecology, 32: 623–641.
- Verheye, H. M., Hutchings, L., Huggett, J. A., and Painting, S. J. 1992. Mesozooplankton dynamics in the
 Benguela ecosystem, with emphasis on the herbivorous copepods. South African Journal of Marine
 Science, 12: 561–584.
- Vidal, T., Calado, A. J., Moita, M. T., and Cunha, M. R. 2017. Phytoplankton dynamics in relation to seasonal
 variability and upwelling and relaxation patterns at the mouth of Ria de Aveiro (West Iberian Margin)
 over a four-year period. PLoS ONE, 12: 1–25.
- 710 Walter, R. K., Armenta, K. J., Shearer, B., Robbins, I., and Steinbeck, J. 2018. Coastal upwelling seasonality
- and variability of temperature and chlorophyll in a small coastal embayment. Continental Shelf
- 712 Research, 154: 9–18.

713

714 **FIGURE LEGENDS**

715 Figure 1. Total lipid content (A) and wax ester content (B) of adult female copepods across latitudinal

716 **zones**. The boxplots show the medians and interguartile ranges, while the open circle represents an outlier.

717 Significant differences between latitudinal zones (p < 0.05) are denoted with an asterisk, and sample sizes

are reported below latitudinal zone names. Data were derived from primary literature listed in

719 Supplementary Table 2.

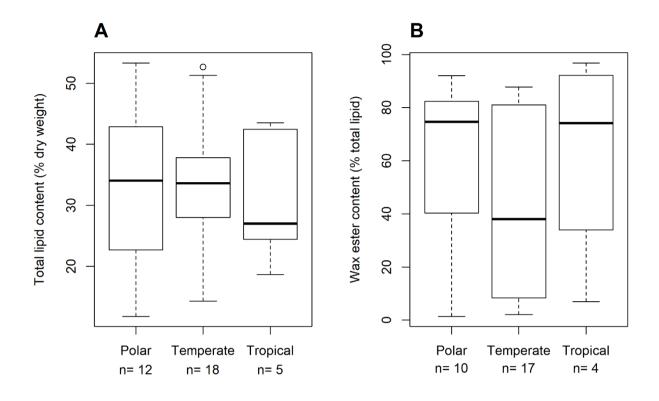
Figure 2. Total lipid content (A) and wax ester content (B) of tropical copepods sampled from epipelagic, mesopelagic and bathypelagic depths. The boxplots show the medians and interquartile ranges, while the open circles represent outliers. Significant differences between feeding guilds (p < 0.05) are denoted with an asterisk, and sample sizes are reported below latitudinal zone names. Abbreviations: E = epipelagic, M = mesopelagic, B = bathypelagic. Data were derived from primary literature listed in Supplementary Table 4.

Figure 3. Total lipid content (A) and wax ester content (B) of herbivorous, omnivorous and carnivorous
 adult female copepods. The boxplots show the medians and interquartile ranges, while the open circles
 represent outliers. Significant differences between feeding guilds are denoted with one (p < 0.05) or two (p
 < 0.01) asterisk(s), and sample sizes are reported below feeding guild names. Data were derived from
 primary literature listed in Supplementary Table 2.

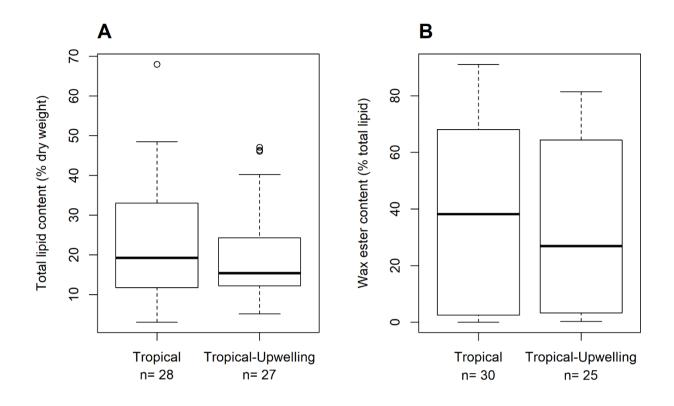
Figure 4. Total lipid content (A) and wax ester content (B) of adult female copepods undergoing
dormancy in their life cycle vs non-dormant ones. Number of copepod species undergoing and not
undergoing dormancy across latitudinal zones (C). The boxplots show the medians and interquartile
ranges, while the open circle represents an outlier. Significant differences (p < 0.05) between non-dormant
and dormant species are denoted with an asterisk, and sample sizes are reported below the group names.
Data were derived from primary literature listed in Supplementary Table 2.

Figure 5. Seasonal changes in total lipid content of four representative copepod species belonging to
 different feeding guilds, sampled from the Weddell Sea. Data were derived from primary literature listed
 in Supplementary Table 5. Jan-Feb months correspond to the summer period, while Apr-May, Jul-Aug and

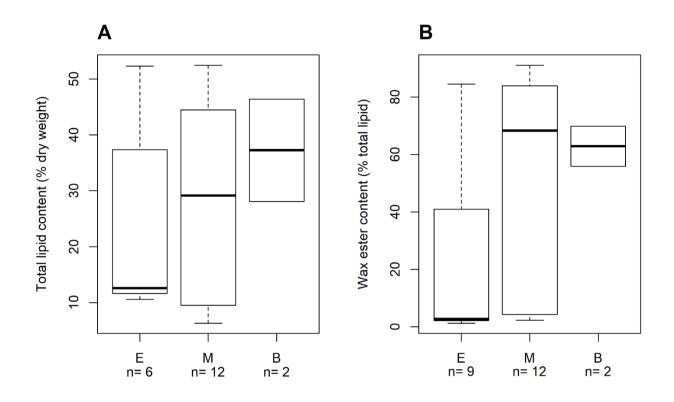
- 740 interquartile ranges, while the open circles represent outliers. A line connecting the medians was added to
- highlight seasonal changes. For *Calanoides acutus*, the dormancy period is denoted by the dashed line.



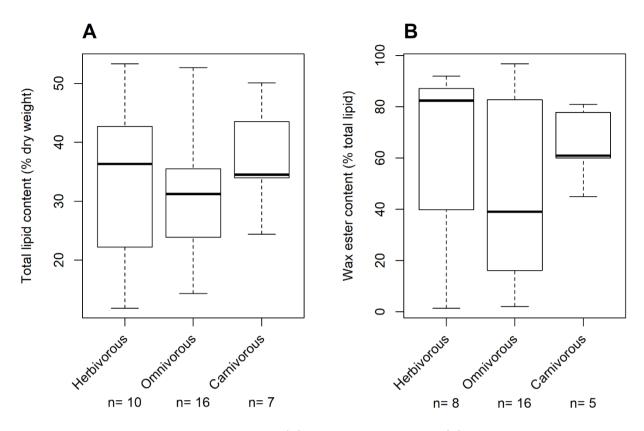
Supplementary Figure 1. Total lipid content (A) and wax ester content (B) of copepodid V (CV) copepods across latitudinal zones. The boxplots show the medians and interquartile ranges, while the open circle represents an outlier. Sample sizes are reported below latitudinal zone names. Data were derived from primary literature listed in Supplementary Table 2.



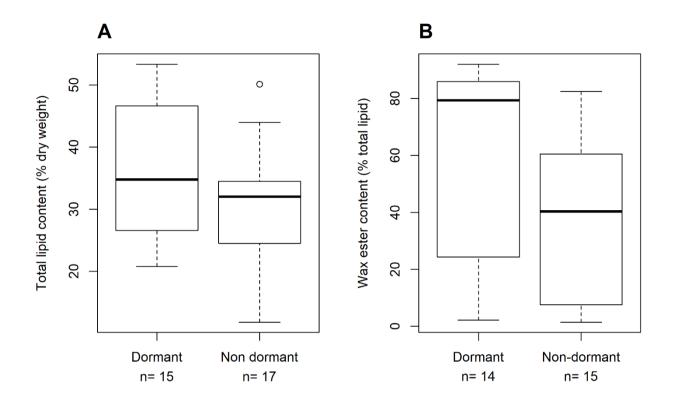
Supplementary Figure 2. Total lipid content (A) and wax ester content (B) of tropical copepods (adult females only) sampled from upwelling ("Tropical-Upwelling") and non-upwelling ("Tropical") areas. The boxplots show the medians and interquartile ranges, while the open circles represent outliers. Sample sizes are reported below the plots. Data were derived from primary literature listed in Supplementary Table 3.



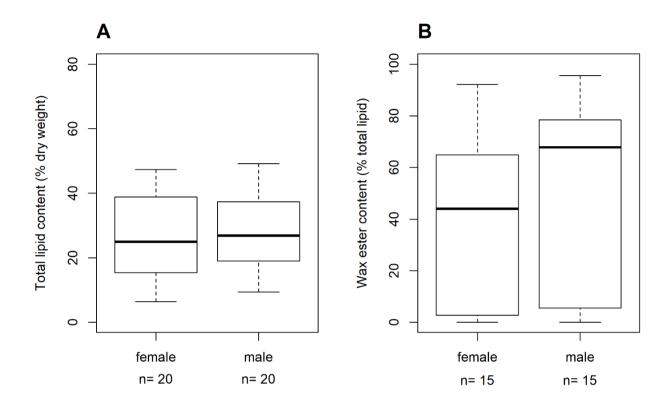
Supplementary Figure 3. Total lipid content (A) and wax ester content (B) of tropical copepods (adult females collected from non-upwelling areas only) sampled from different depth classes. The boxplots show the medians and interquartile ranges. Sample sizes are reported below the plots. Abbreviations: E = epipelagic, M = mesopelagic, B = bathypelagic. Data were derived from primary literature listed in Supplementary Table 4.



Supplementary Figure 4. Total lipid content (A) and wax ester content (B) of herbivorous, omnivorous and carnivorous CV stage copepods. The boxplots show the medians and interquartile ranges. Sample sizes are reported below feeding guild names. Data were derived from primary literature listed in Supplementary Table 2.



Supplementary Figure 5. Total lipid content (A) and wax ester content (B) of CV stage copepods undergoing dormancy in their life cycle vs non-dormant ones. The boxplots show the medians and interquartile ranges, while the open circle represents an outlier. Sample sizes are reported below the plots. Data were derived from primary literature listed in Supplementary Table 2.



Supplementary Figure 6. Total lipid content (A) and wax ester content (B) of adult female and male copepod species where data was available for both sexes. The boxplots show the medians and interquartile ranges. Sample sizes are reported below the plots. Data were derived from primary literature listed in Supplementary Table 2. **Table 1** Summary of the analyses performed. Sample sizes (n) refer to the number of species in each factor level, except for the upwelling vs non-upwelling and depth comparisons, where some species had more than one average lipid content measure (e.g. one for samples collected from epipelagic depths and one for samples collected from mesopelagic depths), see Methods section.

Analysis	Subset	Number of data sources	Lipid content measure	Sample sizes	Effect
WE and TAG correlation	Adult females, species where both WE and TAG data were available	25	TAG and WE (% TL)	n = 66	Spearman's correlation r _s = -0.508, p = 1.314 x 10 ⁻⁵
	CV, species where both WE and TAG data were available	17	TAG and WE (% TL)	n = 21	Spearman's correlation $r_s = -0.407$, p = 0.067
Latitude	Adult females	39	TL (% DW)	Polar: n = 16 Temperate: n = 32 Tropical: n = 41	Kruskal-Wallis test X ² = 8.661, df = 2, p = 0.013
		32	WE (% TL)	Polar: n = 13 Temperate: n = 29 Tropical: n = 40	Kruskal-Wallis test $X^2 = 5.531$, df = 2, p = 0.063
	CV	31	TL (% DW)	Polar: n = 12 Temperate: n = 18 Tropical: n = 5	ANOVA F _{2,32} = 0.108, p = 0.898
		25	WE (% TL)	Polar: n = 10 Temperate: n = 17 Tropical: n = 4	Kruskal-Wallis test $X^2 = 1.514$, df = 2, p = 0.469
Upwelling vs non- upwelling	Tropical species, adult females	6	TL (% DW)	Upwelling: n = 27 Non-upwelling: n = 28	ANOVA $F_{1,53} = 0.368,$ p = 0.547
		7	WE (% TL)	Upwelling: n = 30 Non-upwelling: n = 25	Kruskal-Wallis test $X^2 = 0.064$, df = 1, p = 0.800
Depth	Tropical species, adult females	4	TL (% DW)	Epipelagic: n = 17 Mesopelagic: n = 28 Bathypelagic: n = 4	ANOVA F _{2,46} = 3.666, p = 0.033
		5	WE (% TL)	Epipelagic: n = 18 Mesopelagic: n = 27 Bathypelagic: n = 4	Kruskal-Wallis test X ² = 4.833, df = 2, p = 0.089
	Tropical species from non- upwelling areas, adult females	2	TL (% DW)	Epipelagic: n = 6 Mesopelagic: n = 12 Bathypelagic: n = 2	ANOVA F _{2,17} = 0.583, p = 0.569
		3	WE (% TL)	Epipelagic: n = 9 Mesopelagic: n = 12 Bathypelagic: n = 2	ANOVA $F_{2,20} = 1.589,$ p = 0.229
Feeding guild	Adult females	40	TL (% DW)	Herbivorous: n = 13 Omnivorous: n = 42 Carnivorous: n = 27	ANOVA F _{2,79} = 4.201, p = 0.018
		33	WE (% TL)	Herbivorous: n = 10 Omnivorous: n = 40	ANOVA

				Carnivorous: n = 24	F _{2,71} = 4.800, p = 0.011
	CV	32	TL (% DW)	Herbivorous: n = 10 Omnivorous: n = 16 Carnivorous: n = 7	ANOVA F _{2,30} = 0.660, p = 0.524
		25	WE (% TL)	Herbivorous: n = 7 Omnivorous: n = 16 Carnivorous: n = 5	p = 0.324 ANOVA $F_{2,26} = 0.973,$ p = 0.391
Sex	Adults, species with data for both sexes	23	TL (% DW)	Females: n = 20 Males: n = 20	Paired two-sample t- test $t_{19} = -0.849,$ p = 0.406
		16	WE (% TL)	Females: n = 15 Males: n = 15	Wilcoxon singed- rank test V = 25, p = 0.090
Dormancy	Adult females	40	TL (% DW)	Dormancy present: n = 14 Dormancy absent: n = 49	Two sample t-test $t_{23.39} = 2.057,$ p = 0.051
		32	WE (% TL)	Dormancy present: n = 14 Dormancy absent: n = 42	Wilcoxon rank sum test W = 421.5, p = 0.016
	CV	30	TL (% DW)	Dormancy present: n = 15 Dormancy absent: n = 17	Two sample t-test T _{27.68} = 1.271, p = 0.214
		23	WE (% TL)	Dormancy present: n = 14 Dormancy absent: n = 15	Wilcoxon rank sum test W = 147, p = 0.070
Relationship between dormancy and latitude	Species with information about both dormancy and collection zone	41	N/A	Dormancy present: n = 14 Dormancy absent: n = 47 Polar: n = 15 Temperate: n = 24 Tropical: n = 22	Chi-squared test X ² ₂ = 6.592, p = 0.037