Earth Syst. Sci. Data, 5, 295–304, 2013 www.earth-syst-sci-data.net/5/295/2013/doi:10.5194/essd-5-295-2013 © Author(s) 2013. CC Attribution 3.0 License.





Global database of surface ocean particulate organic carbon export fluxes diagnosed from the ²³⁴Th technique

F. A. C. Le Moigne¹, S. A. Henson¹, R. J. Sanders¹, and E. Madsen^{*}

¹Ocean Biogeochemistry and Ecosystems, National Oceanography Centre, Southampton, UK *formerly at: School of Applied Sciences, Cranfield University, Cranfield, UK

Correspondence to: F. A. C. Le Moigne (f.lemoigne@noc.ac.uk)

Received: 15 March 2013 – Published in Earth Syst. Sci. Data Discuss.: 27 May 2013 Revised: 23 July 2013 – Accepted: 6 August 2013 – Published: 12 August 2013

Abstract. The oceanic biological carbon pump is an important factor in the global carbon cycle. Organic carbon is exported from the surface ocean mainly in the form of settling particles derived from plankton production in the upper layers of the ocean. The large variability in current estimates of the global strength of the biological carbon pump emphasises that our knowledge of a major planetary carbon flux remains poorly constrained. We present a database of 723 estimates of organic carbon export from the surface ocean derived from the ²³⁴Th technique. The dataset is archived on the data repository PANGEA® (www.pangea.de) under doi:10.1594/PANGAEA.809717. Data were collected from tables in papers published between 1985 and early 2013. We also present sampling dates, publication dates and sampling areas. Most of the open ocean provinces are represented by multiple measurements. However, the western Pacific, the Atlantic Arctic, South Pacific and the southern Indian Ocean are not well represented. There is a variety of integration depths ranging from surface to 300 m. Globally the fluxes ranged from 0 to 1500 mg C m⁻² d⁻¹.

1 Introduction

The concept of the biological carbon pump, dating from the late 1970s (Eppley and Peterson, 1979), quantifies the importance of oceanic primary production in the global carbon cycle. The biological carbon pump can be divided into three stages: the production of organic matter (and biominerals) in surface waters, the sinking of these particles into the deep ocean, and the subsequent decomposition of the settling (or settled) particles in the water column or the seabed. In this way the coupling of production and export processes allows the ocean to store CO2 away from the atmosphere and contributes to the buffering of the global climate system. Without the oceanic biological carbon pump, atmospheric CO₂ concentrations would be almost twice their current levels (Sarmiento and Toggweiler, 1984). Recent studies have highlighted the challenge of quantifying the magnitude of the biological carbon pump with estimates ranging from 5 to $20 \,\mathrm{GtC} \,\mathrm{yr}^{-1}$ (Henson et al., 2011).

There are several ways by which downward export fluxes can be estimated. We can divide the techniques into two groups: (1) indirect estimates based on nutrient uptake (Sanders et al., 2005; Henson et al., 2006; Pondaven et al., 2000), oxygen utilization (Jenkins, 1982), radioisotopes (Buesseler et al., 1998; Cochran and Masque, 2003; Rutgers Van Der Loeff et al., 1997b; Le Moigne et al., 2012, 2013) or by synthesising numerous biological rate processes (Boyd and Newton, 1999), and (2) direct measurements from sediments traps (Lampitt et al., 2008).

Here we focus on the ²³⁴Th technique, which has the advantage that its fundamental operation allows a downward flux rate to be determined from a single water column profile of thorium coupled to an estimate of the POC/²³⁴Th ratio in sinking matter (POC is particulate organic carbon; Buesseler et al., 1992). This is highly advantageous in that it removes the complications associated with sediment trap deployments and provides an integrated estimate of export (over a timescale of weeks) rather than a snapshot of export rates (Lampitt et al., 2008).

Although several comprehensive worldwide datasets of POC flux from sediment traps have been published (e.g.

Honjo et al., 2008), to date only one thorium derived export dataset has been published (Henson et al., 2011). As part of the Seas FX project (Seasonal Variability in the Efficiency of Upper Carbon Export, http://www.seasfx.info, funded by the UK National Environment Research Council), we compiled a global database of ²³⁴Th-derived POC export from the surface ocean (0–300 m). It comprises 723 data points from 1985 to 2013 covering most oceanic provinces. The dataset is archived on the data repository PANGEA® (www.pangea.de) under doi:10.1594/PANGAEA.809717.

2 Data

2.1 The crux of the ²³⁴Th technique

The radioactive short-lived thorium-234 (234 Th, $t_{1/2} = 24.1$ d) has been used as a tracer of several transport processes and particle cycling in aquatic systems by different techniques (Van der Loeff et al., 2006). The most widespread application of the 234 Th approach is to estimate how much POC is exported into the deep ocean (Waples et al., 2006). 234 Th is the daughter isotope of naturally occurring Uranium-238 (238 U, $t_{1/2} = 4.47 \times 10^9$ yr) that is conservative in seawater and proportional to salinity in well-oxygenated environments (Ku et al., 1977; Chen et al., 1986). Unlike 238 U, 234 Th is insoluble in seawater and is particle reactive in the water column (i.e. 234 Th adheres to particles as they form). As particles with 234 Th sink through the water column, a radioactive disequilibrium is formed between 238 U and 234 Th that can be used to quantify the rate of particle export from the surface ocean.

Export rates of ²³⁴Th from the surface ocean can be calculated using a one-box model (Coale and Bruland, 1987; Buesseler et al., 1992, 1998; Cochran et al., 2000; Cochran and Masque, 2003; Savoye et al., 2006; Benitez-Nelson et al., 2001a; Verdeny et al., 2008). Assuming steady state (SS) conditions, $\frac{\partial A_2}{\partial t} = 0$ where the total ²³⁴Th activity does not change with time, and no supply of ²³⁴Th from physical processes (e.g. advection), the ²³⁴Th flux (dpm m⁻² d⁻¹), P, is calculated through the water column as

$$P = \gamma \sum_{z=0}^{z=h} (A_2 - A_1) \cdot dz.$$
 (1)

 A_1 is the total parent activity concentration (dpm m⁻³) for 238 U; A_2 is the total 234 Th activity concentration (dpm m⁻³); λ is the decay constant of the daughter (d⁻¹); h is the sample depth; and P is the loss of the daughter due to sinking particles (dpm m⁻² d⁻¹). In 234 Th studies generally advection effects are neglected, as shown in Morris et al. (2007), with the exception of upwelling regions or areas of strong advection (Murray et al., 1992; Buesseler et al., 1998). Using the SS model from a single profile of 234 Th activity needs to be justified as we assume that the initial activity does not change with time (Savoye et al., 2006). If several profiles of 234 Th activities are measured at the same site over a certain period of

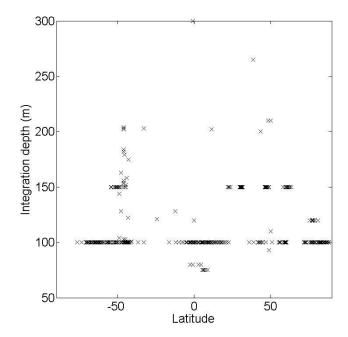


Figure 1. Integration depth of the ²³⁴Th fluxes versus latitude.

time (weeks or months), a non-steady-state (NSS) model has to be applied. The NSS model may also be used during temporally variable periods with high particle flux events, such as the onset of a bloom (Buesseler et al., 1998). The NSS model factors in the term $\frac{\partial A_2}{\partial t}$ that is set to zero in the SS model (Eq. 2 below).

$$P = \lambda \sum_{z=0}^{z=h} \left[(A_2 - A_1) \right] - \frac{\partial A_2}{\partial t} dz$$
 (2)

We report ²³⁴Th fluxes from both SS and NSS models in our database. Reported ²³⁴Th fluxes were integrated from depths ranging from the surface down to 300 m (Fig. 1 and Table 1). The vast majority of fluxes are integrated to between 100 and 150 m. A few studies report ²³⁴Th integrated over greater depths, but not more than 300 m depth (Table 1). In the final stage of the thorium methodology, the estimated ²³⁴Th flux is converted to POC export by applying the ratio of POC to particulate ²³⁴Th activity.

2.2 Determination of POC: ²³⁴Th ratio of sinking particles

The accuracy of the Th method relies critically on estimating the POC/ 234 Th ratio of material sinking from the upper ocean (Buesseler et al., 2006). This estimate is most frequently achieved by assuming that sinking carbon is contained within large particles, often greater than 50 μ m in size (or 53 μ m, depending on the mesh supplier), whereas organic carbon within small particles is suspended in the water column, and is therefore assumed to be insufficiently large and/or dense to sink (Bishop et al., 1977; Fowler and Knauer, 1986). Size

Table 1. Sampling year, area, number of samples (*N*), model used (see text, Sect. 2.1), C: Th size fraction ("Part." refers to the entire particulate fraction) and reference of studies used in the database. "Traps" is indicated when C: Th ratio were measured in sediment traps and "Equ." refers to equilibrium depth.

Date	Area	N	Model SS	Integration depth (m)	C: Th ratio size fraction (μm)	Reference/investigator	
1987	Equatorial Pacific	4			Traps	Murray et al. (1989)	
1992	Equatorial Pacific	65		100	> 53	Buesseler et al. (1995)	
1992	Equatorial Pacific	24	SS	100	> 53	Murray et al. (1996)	
1992	Southern Ocean	1	SS	100	Part.	Shimmield and Ritchie (1995)	
1992	Equatorial Pacific	2	SS	120	> 53	Bacon et al. (1996)	
1992	Southern Ocean	10	NSS	100	Part.	Rutgers van der Loeff et al. (1997a)	
1992	Equatorial Pacific	16	SS	100	> 53	Buesseler (1998)	
1993–1994	Middle Atlantic Bight	7	SS	200	Traps	Santschi et al. (1999)	
1995	Arabian Sea	56	NSS	100	> 53	Buesseler et al. (1998)	
1996	Equatorial Atlantic	12	NSS	100	> 53	Charette and Moran (1999)	
1996	Subartic Pacific	3	SS	110-210	> 53	Charette et al. (1999)	
1996	Southern Ocean	6	NSS	100	Part.	Friedrich and van der Loeff (2002)	
1997	Gulf of Maine	7	SS	150	> 53	Charette et al. (2001)	
1997	Southern Ocean	25	NSS/SS	100	> 70	Cochran et al. (2000)	
1997	China Sea	1	SS	100	Part.	Cai et al. (2001)	
1997–1998	Southern Ocean	41	NSS/SS	100	> 70	Buesseler et al. (2001)	
1997–1998	Southern Ocean	28	NSS	100	> 70	Buesseler et al. (2003)	
1998–1999	Arctic	15	SS	100	> 70	Amiel et al. (2002)	
1999	North Pacific	4	SS	100	Part.	Chen et al. (2003)	
1999	Southern Ocean	8	SS	100	> 60	Coppola et al. (2005)	
1999	Labrador Sea	3	SS	100	> 53	Moran et al. (2003)	
2003	North Pacific	22	SS	100	Part.	Kawakami et al. (2007)	
2003–2005	Arctic	8	SS	60-120	> 53	Lalande et al. (2008)	
2003	Antarctic	6	NSS/SS	100	> 70	Rodriguez y Baena et al. (2008)	
2004	Arctic	8	SS	100	> 53	Lalande et al. (2007)	
2004	Atlantic gyres	10	SS	Equ. depth	> 53	Thomalla et al. (2008)	
2004	China Sea	36	SS	100	> 1	Cai et al. (2008)	
2004	Mediteranean Sea	4	SS	200	> 70	Stewart et al. (2007)	
2004–2005	Southern Ocean	20	SS	Equ. depth	> 53	Morris et al. (2007)	
2004–2005	Atlantic	64	SS	150	> 53	Buesseler et al. (2008a)	
2004–2005	Pacific	45	SS	150	> 53	Buesseler et al. (2009)	
2005	Southern Ocean	5	SS	100	< 210	Savoye et al. (2008)	
2007	Arctic	36	SS	100	Part.	Cai et al. (2010)	
2007	North Atlantic	10	SS	Euphotic zone depth	> 53	Sanders et al. (2010)	
2007	Southern Ocean	14	NSS/SS	60–120	> 54	Jacquet et al. (2011)	
2008	Southern Ocean	27	SS	100	> 50	Rutgers van der Loeff et al. (2011)	
2008	South-west Pacific	25	SS	100	Part.	Zhou et al. (2012)	
2008	Southern Ocean	11	SS	100	> 53	Planchon et al. (2013)	
2009	PAP site	10	SS	150	> 53	Le Moigne et al. (2013)	
2010	North Atlantic	20	SS	150	> 53	Le Moigne et al. (2012)	

fractions for the $POC/^{234}Th$ ratios used in the database are given in Table 1.

There is a considerable body of literature on how and why POC/²³⁴Th ratios vary with particle size and depth (see review in Buesseler et al., 2006); however, there is little consensus on the most appropriate ratio to use. Numerous processes can impact POC/²³⁴Th ratios in the ocean including particle surface-area-to-volume ratios (Santschi et al., 2006), solution chemistry issues (Guo et al., 2002; Hung et al.,

2004), the chemical composition of particles and their affinity for $^{234}{\rm Th}$ (Szlosek et al., 2009), POC assimilation by food webs (Buesseler and Boyd, 2009), particle aggregation (Burd et al., 2000) and fragmentation (Maiti et al., 2010) and Th decay (Cai et al., 2006).

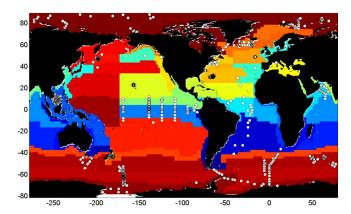


Figure 2. Map showing the distribution of sampling stations. Longhurst oceanic (Longhurst, 2006) provinces are represented in different colours.

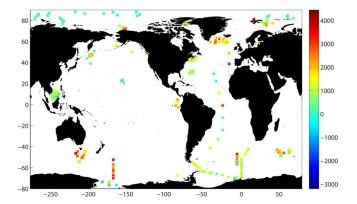


Figure 3. Global distribution of 234 Th export fluxes (in dpm m $^{-2}$ d $^{-1}$). SS model (see text) derived fluxes are squares and NSS model derived fluxes are circles.

3 Results and discussion

3.1 Data sources

The dataset is archived on the data repository PANGEA® (www.pangea.de) under doi:10.1594/PANGAEA.809717. Latitude, longitude, date, POC flux, primary production (when available), integration depth and references are given as metadata. All fluxes were converted to mgC m⁻² d⁻¹ if not already reported in these units. Th-derived POC export has been reported at 723 stations globally (Fig. 2). Some stations were part of transect cruises whereas others were part of small-scale surveys or reoccupation at different seasons and years. Sampling date, sampling area and reference investigator are given in Table 1 in addition to the literature reference. The ²³⁴Th fluxes derived from both SS and NSS model are presented in Fig. 3. Because of the uncertainties associated with POC/234Th ratios, examining the Th fluxes prior to conversion to POC fluxes provides a robust picture of the variability in particle flux on the global scale. The lowest and highest ²³⁴Th flux are both measured in the Arctic Ocean.

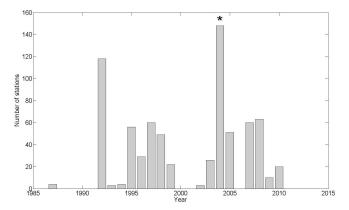


Figure 4. Histogram of datapoints presented in Table 1 and published since 1987. The star indicates the year 2004 when the VERTIGO study was undertaken.

Also, it is worth mentioning that on small scales the ²³⁴Th flux can be quite variable, e.g. in the Iceland and Irminger basins (Fig. 3). Generally, the patchiness of export, which can affect the robustness of point observations, is greater in region of high eddy kinetic energy (Resplandy et al., 2012).

Our database covers measurements published between 1985 and 2013. We do not include unpublished data here and therefore assume that the originating authors and editors have undertaken steps necessary to control data quality. Fig. 4 shows the number of thorium-derived export data per year published from 1985 to 2013. In years 1992, 1998 and 2002, the number of ²³⁴Th measurements increased. This is likely due to significant improvements in the ²³⁴Th methodology such as the introduction of the small volume technique (Benitez-Nelson et al., 2001b), and it also highlights dedicated carbon export programmes such as the VERTIGO voyages in the Pacific Ocean (Buesseler et al., 2008b, 2009). It is important to mention that our database only references papers where Th-derived export data are presented in tables, rather than only graphically.

More POC fluxes are reported in the Northern Hemisphere ($\sim 60\,\%$ of the database) than in the Southern Hemisphere (Fig. 5). In the Northern Hemisphere, each month of the year has been sampled (Fig. 5). Springtime (May) and summertime have been most frequently sampled. In the Southern Hemisphere, although stations are more evenly distributed in time, no 234 Th-derived POC export numbers are reported for winter months (July and August, Fig. 5).

3.2 Global POC export and ocean provinces

²³⁴Th-derived POC export estimates are reported in 32 out of 56 Longhurst provinces (Longhurst, 2006) that are based on the prevailing role of physical forcing as a regulator of phytoplankton distribution, with measurements in most of the large open ocean biomes (Fig. 2). Figure 6 shows the mean ²³⁴Th-derived POC export (mg m⁻² d⁻¹) in each

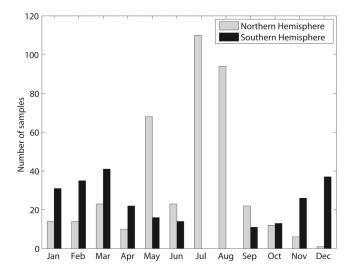


Figure 5. Number of samples collected in each month, separated into Northern Hemisphere and Southern Hemisphere.

Longhurst province that has been sampled at least once. Only four provinces are represented with one measurement (NASE, CCAL, CHIL and NECS; see Table 2 for details and provinces names).

Our dataset exhibits similar global patterns of POC export as those estimated with other methods (e.g. Laws et al., 2000; Schlitzer, 2004), with highest daily POC export rate occurring in the high-latitude North Atlantic, the Arctic and the Southern Ocean. NASE and WTRA provinces located in the subtropical and equatorial Atlantic (Fig. 6 and Table 2) are exceptions to this trend with POC export of 450 (but note that n = 1) and $250 \pm 200 \,\mathrm{mg}\,\mathrm{m}^{-2}\,\mathrm{d}^{-1}$ reported in Thomalla et al. (2008) and Charette and Moran (1999), respectively. Some regions are relatively well sampled, such as the Arctic Ocean (Longhurst's BPLR), which is represented by 72 stations which display high spatial variability. For instance, POC flux associated with Arctic shelf regions is large while the POC flux in the central Arctic is very low (Cai et al., 2010). This implies that the magnitude of export is not necessarily a simple function of temperature in high-latitude re-

Some regions show unexpectedly high POC flux, such as the NASE, where Thomalla et al. (2008) suggest that the occurrence of a short-lived bloom triggered by nutrient injection into the surface from a local upwelling event resulted in very high POC flux (however, note that n = 1 in this region). Alternatively, Charette and Moran (1999) propose that scavenging of ²³⁴Th by inorganic particles may have overestimated the POC flux in the WTRA region, as also observed by Le Moigne et al. (2013); Brew et al. (2009).

A comparison of Th-derived export with direct measurements of surface export (from free drifting sediment traps to avoid any problem due to overcollection of horizontally advected material) would be useful at this stage. However, surface POC fluxes from direct measurements are scarce. The few studies that have examined the discrepancy between ²³⁴Th-derived estimates and direct measurements of POC export (e.g. Le Moigne et al., 2013; Stewart et al., 2007) suggest that ²³⁴Th-derived estimates in most cases overestimate the direct POC flux. This may be due to a mismatch in timescales over which different methods estimate export. ²³⁴Th deficits persist after an export event, whereas free-drifting sediment traps capture only the instantaneous export flux.

3.3 Towards better understanding of the ocean's biological carbon pump

A portion of this database has already been used to extrapolate the local measurements to a global scale by correlation with satellite sea surface temperature fields (Henson et al., 2011). The resulting estimates of global integrated carbon export were significantly lower than those derived from new production measurements, at just ~ 5 GtC yr⁻¹ compared to 12 Gt C yr⁻¹ (Laws et al., 2000). However, the parameterisation of the export ratio presented in Henson et al. (2011) has relatively large uncertainty at cold sea surface temperature (SST) (see their Fig. 2). As the type of phytoplankton present in the upper ocean may also influence the export ratio (because large, dense phytoplankton cells sink rapidly and export more efficiently than smaller plankton), the variability in export ratio at low temperatures could be due to large seasonal shifts in phytoplankton community structure at high latitudes.

In high-latitude regions, simultaneous measurements of upper ocean particulate organic carbon flux and phytoplankton community structure could help to assess how seasonal variability of the phytoplankton bloom alters the export ratio. The knowledge gained from this approach could then be applied to our global dataset, combining satellite-derived data on SST, bloom stage and phytoplankton community structure. Ultimately, a revised parameterisation of the export ratio, including relevant seasonal information, could be used to calculate a new global estimate of the magnitude of the biological carbon pump.

3.4 Significant gaps in the global dataset

Globally the Th-derived POC fluxes ranged from 0 to 1500 mg of C m⁻² d⁻¹ (Fig. 7). In this database, some areas such as the equatorial Pacific, Arabian Sea, South China Sea and the high-latitude North Atlantic are fairly well represented (Fig. 7). However, there are significant gaps that could potentially bias estimates of the global carbon export. Most notably, ²³⁴Th-derived POC fluxes are not reported for the Benguela system (BENG), the Mauritanian upwelling (CNRY; ETRA), the entire western Pacific (consisting of numerous Longhurst provinces), and the southern Indian Ocean (ISSG).

Table 2. Mean POC flux (mg m⁻² d⁻¹) per Longhurst province (Longhurst, 2006).

Province number	Province name	Mean POC flux (mgC m ⁻² d ⁻¹)	Standard deviation in POC flux	Number of stations
2	CHIL – Chile-Peru Current Coastal	176.00	0	1
5	SATL – South Atlantic Gyre	37.44	54.38	7
14	PEQD – Pacific Equatorial Divergence	46.20	40.43	71
15	MONS – Indian Monsoon Gyre	62.16	54.26	10
19	ARAB – NW Arabian Upwelling	85.18	82.45	48
20	WTRA – Western Tropical Atlantic	251.39	178.19	10
22	NECS – NE Atlantic Shelves	53.52	0	1
23	NASE – North Atlantic Subtropical Gyre (East)	488.40	0	1
24	PSAE – Pacific Subarctic Gyre (East)	49.00	32.39	6
26	INDE – East India Coastal	31.60	15.66	3
28	PNEC - North Pacific Equatorial Countercurrent	48.65	50.29	24
30	INDW – West India Coastal	33.60	52.43	18
32	NPTG - North Pacific Tropical Gyre	26.27	23.57	21
33	NATR – North Atlantic Tropical Gyre	91.20	128.98	2
34	MEDI – Mediterranean Sea, Black Sea	115.80	78.70	4
35	CCAL – California Upwellinf Coastal	14.76	0	1
36	NWCS – NW Atlantic Shelves	127.08	97.75	14
37	NASW – North Atlantic Subtropical Gyre (West)	25.90	19.41	65
39	NADR – North Atlantic Drift	87.56	51.22	11
41	ARCT – Atlantic Arctic	242.34	122.65	16
42	SARC – Atlantic Subarctic	214.67	127.06	14
44	SSTC – South Subtropical Convergence	114.34	136.16	7
45	SPSG – South Pacific Subtropical Gyre	28.79	13.73	10
47	BERS – North Pacific Epicontinental	146.00	24.04	3
50	ANTA – Antarctic	156.95	100.90	67
51	SANT – Subantarctic	126.54	116.71	107
53	APLR – Austral Polar	195.07	233.32	41
54	BPLR – Boreal Polar	171.05	298.48	72

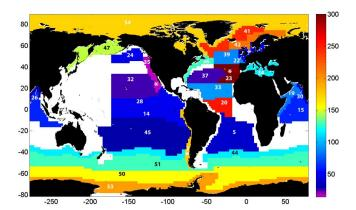


Figure 6. Mean POC export $(mg m^{-2} d^{-1})$ in Longhurst provinces (provinces with only one measurement are marked with a star). Areas in white represent areas where no data have been collected. Numbers on map indicate Longhurst province (cf. Table 2).

Some of these areas are deemed to be high production and export regions due to the occurrence of upwelling. For example, deep ($\sim 2000 \, \text{m}$) sediment trap measurements of POC

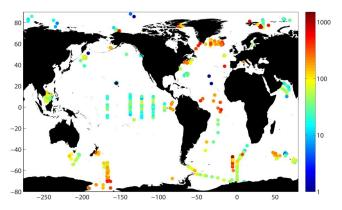


Figure 7. Global distribution of POC export fluxes derived from the 234 Th technique (in mg m $^{-2}$ d $^{-1}$).

export for the Mauritanian upwelling suggest that POC flux can peak at 5 to $25 \text{ mg m}^{-2} \text{ d}^{-1}$ (Fischer et al., 2009), and is therefore presumably higher in the upper water column. Also, in the Benguela system POC export has been estimated to be $550 \text{ mg m}^{-2} \text{ d}^{-1}$ on the basis of nutrient uptake (Waldron et al., 1992). Provinces such as KURO and PSAW in

the north-west Pacific may also export a significant amount of POC ($\sim 120\,\mathrm{mg\,m^{-2}\,d^{-1}}$ averaged over one year based on a modelling study (Schlitzer, 2004). Although these regions represent a small percentage of the global surface area of the ocean, the lack of data in these high export areas could potentially result in estimates of global POC export that are biased low.

We suggest that future studies should investigate ²³⁴Th-derived POC export flux in regions that are currently unsampled or undersampled. However, in upwelling regions where advective current velocities are high, the influence of advection and diffusion on the ²³⁴Th model should be carefully assessed and accounted for in the calculation of POC flux, as done, for example, in Morris et al. (2007), Buesseler et al. (1998), and Charette et al. (1999).

4 Conclusions

Here we provide a global database of 723 published estimates of POC export derived from the ²³⁴Th technique spanning 1985–2013. The observed pattern of POC fluxes reflects the expected dynamics of primary production and export. Some notable gaps in the dataset are the Benguela system, the Mauritanian upwelling, the western Pacific, and the southern Indian Ocean. This database could be used to provide revised and more robust estimates of the ocean's biological carbon pump.

Acknowledgements. This work was supported by NERC grants NE/G013055/1 and NE/J004383/1 to SAH. Ken Buesseler (WHOI) is acknowledged for sharing data. We thank K. Cochran, M. Rutgers van der Loeff and the editor, Robert Key, for providing useful comments on this paper.

Edited by: R. Key

References

- Amiel, D., Cochran, J. K., and Hirschberg, D. J.: Th-234/U-238 disequilibrium as an indicator of the seasonal export flux of particulate organic carbon in the North Water, Deep-Sea Res. Pt. II, 49, 5191–5209, 2002.
- Bacon, M. P., Cochran, J. K., Hirschberg, D., Hammar, T. R., and Fleer, A. P.: Export flux of carbon at the equator during the EqPac time-series cruises estimated from ²³⁴Th measurements, Deep-Sea Res. Pt. II, 43, 1133–1153, 1996.
- Benitez-Nelson, C., Buesseler, K. O., Karl, D. M., and Andrews, J.: A time-series study of particulate matter export in the North Pacific Subtropical Gyre based on Th-234: U-238 disequilibrium, Deep-Sea Res. Pt. I, 48, 2595–2611, 2001a.
- Benitez-Nelson, C. R., Buesseler, K. O., van der Loeff, M. R., Andrews, J., Ball, L., Crossin, G., and Charette, M. A.: Testing a new small-volume technique for determining Th-234 in seawater, J. Radioanal. Nucl. Ch., 248, 795–799, 2001b.
- Bishop, J. K. B., Edmond, J. M., Ketten, D. R., Bacon, M. P., and Silker, W. B.: The chemistry, biology, and vertical flux of par-

- ticulate matter from the upper 400 m of the equatorial Atlantic Ocean, Deep-Sea Res., 24, 511–548, 1977.
- Boyd, P. W. and Newton, P. P.: Does planktonic community structure determine downward particulate organic carbon flux in different oceanic provinces?, Deep-Sea Res. Pt. I, 46, 63–91, 1999.
- Brew, H. S., Moran, S. B., Lomas, M. W., and Burd, A. B.: Plankton community composition, organic carbon and thorium-234 particle size distributions, and particle export in the Sargasso Sea, J. Mar. Res., 67, 845–868, 2009.
- Buesseler, K., Ball, L., Andrews, J., Benitez-Nelson, C., Belastock, R., Chai, F., and Chao, Y.: Upper ocean export of particulate organic carbon in the Arabian Sea derived from thorium-234, Deep-Sea Res. Pt. II, 45, 2461–2487, 1998.
- Buesseler, K. O.: The decoupling of production and particulate export in the surface ocean, Global Biogeochem. Cy., 12, 297–310, 1998.
- Buesseler, K. O. and Boyd, P. W.: Shedding light on processes that control particle export and flux attenuation in the twilight zone of the open ocean, Limnol. Oceanogr., 54, 1210–1232, 2009.
- Buesseler, K. O., Bacon, M. P., Cochran, J. K., and Livingston, H. D.: Carbon and nitrogen export during the JGOFS North Atlantic Bloom Experiment estimated from ²³⁴Th:²³⁸U disequilibria, Deep-Sea Res. Pt. I, 39, 1115–1137, 1992.
- Buesseler, K. O., Andrews, J. A., Hartman, M. C., Belastock, R., and Chai, F.: Regional estimates of the export flux of particulate organic carbon derived from thorium-234 during the JGOFS EqPac program, Deep-Sea Res. Pt. II, 42, 777–804, 1995.
- Buesseler, K. O., Benitez-Nelson, C. R., Rutgers van der Loeff, M., Andrews, J., Ball, L., Crossin, G., and Charette, M. A.: An intercomparison of small- and large-volume techniques for thorium-234 in seawater, Mar. Chem., 74, 15–28, 2001.
- Buesseler, K. O., Barber, R. T., Dickson, M. L., Hiscock, M. R., Moore, J. K., and Sambrotto, R.: The effect of marginal ice-edge dynamics on production and export in the Southern Ocean along 170 degrees W, Deep-Sea Rese. Pt. II, 50, 579–603, doi:10.1016/s0967-0645(02)00585-4, 2003.
- Buesseler, K. O., Benitez-Nelson, C. R., Moran, S. B., Burd, A., Charette, M., Cochran, J. K., Coppola, L., Fisher, N. S., Fowler, S. W., Gardner, W., Guo, L. D., Gustafsson, O., Lamborg, C., Masque, P., Miquel, J. C., Passow, U., Santschi, P. H., Savoye, N., Stewart, G., and Trull, T.: An assessment of particulate organic carbon to thorium-234 ratios in the ocean and their impact on the application of Th-234 as a POC flux proxy, Mar. Chem., 100, 213–233, doi:10.1016/j.marchem.2005.10.013, 2006.
- Buesseler, K. O., Lamborg, C., Cai, P., Escoube, R., Johnson, R., Pike, S., Masque, P., McGillicuddy, D., and Verdeny, E.: Particle fluxes associated with mesoscale eddies in the Sargasso Sea, Deep-Sea Res. Pt. II, 55, 1426–1444, doi:10.1016/j.dsr2.2008.02.007, 2008a.
- Buesseler, K. O., Trull, T. W., Steinber, D. K., Silver, M. W., Siegel,
 D. A., Saitoh, S. I., Lamborg, C. H., Lam, P. J., Karl, D. M.,
 Jiao, N. Z., Honda, M. C., Elskens, M., Dehairs, F., Brown, S.
 L., Boyd, P. W., Bishop, J. K. B., and Bidigare, R. R.: VERTIGO (VERtical Transport in the Global Ocean): A study of particle sources and flux attenuation in the North Pacific, Deep-Sea Res.
 Pt. II, 55, 1522–1539, doi:10.1016/j.dsr2.2008.04.024, 2008b.
- Buesseler, K. O., Pike, S., Maiti, K., Lamborg, C. H., Siegel, D. A., and Trull, T. W.: Thorium-234 as a tracer of spatial, temporal and vertical variability in particle flux in the North Pacific, Deep-Sea

- Res. Pt. I, 56, 1143–1167, doi:10.1016/j.dsr.2009.04.001, 2009.
- Burd, A. B., Moran, S. B., and Jackson, G. A.: A coupled adsorption-aggregation model of the POC/Th-234 ratio of marine particles, Deep-Sea Res. Pt. I, 47, 103–120, 2000.
- Cai, P., Dai, M., Chen, W., Tang, T., and Zhou, K.: On the importance of the decay of ²³⁴Th in determining size-fractionated C/²³⁴Th ratio on marine particles, Geophys. Res. Lett., 33, L23602, doi:10.1029/2006GL027792, 2006.
- Cai, P., Chen, W., Dai, M., Wan, Z., Wang, D., Li, Q., Tang, T., and Lv, D.: A high-resolution study of particle export in the southern South China Sea based on ²³⁴Th: ²³⁸U disequilibrium, J. Geophys. Res., 113, CB4019, doi:10.1029/2007JC004268, 2008.
- Cai, P., Rutgers van der Loeff, M., Stimac, I., Nothig, E. M., Lepore, K., and Moran, S. B.: Low export flux of particulate organic carbon in the central Artic Ocean as revealed by ²³⁴Th:²³⁸U disequilibrium, J. Geophys. Res., 115, C10037, doi:10.1029/2009JC005595, 2010.
- Cai, P. H., Huang, Y. P., Chen, M., Liu, G. S., and Qiu, Y. S.: Export of particulate organic carbon estimated from Th-234-U-238 disequilibria and its temporal variation in the South China Sea, Chinese Sci. Bull., 46, 1722–1726, 2001.
- Charette, M. A. and Moran, S. B.: Rates of particle scavenging and particulate organic carbon export estimated using ²³⁴Th as a tracer in the subtropical and equatorial Atlantic Ocean, Deep-Sea Res. Pt. II, 46, 885–906, 1999.
- Charette, M. A., Moran, S. B., and Bishop, J. K. B.: Th-234 as a tracer of particulate organic carbon export in the subarctic northeast Pacific Ocean, Deep-Sea Res. Pt. II, 46, 2833–2861, 1999.
- Charette, M. A., Moran, S. B., Pike, S. M., and Smith, J. N.: Investigating the carbon cycle in the Gulf of Maine using the natural tracer thorium 234, J. Geophys. Res.-Oceans, 106, 11553–11579, 2001.
- Chen, J. H., Edwards, R. L., and Wasserburg, G. J.: ²³⁸U, ²³⁴U and ²³²Th in seawater, Earth Planet. Sc. Lett., 80, 241–251, 1986.
- Chen, M., Huang, Y. P., Cai, P. G., and Guo, L. D.: Particulate organic carbon export fluxes in the Canada Basin and Bering Sea as derived from Th-234/U-238 disequilibria, Arctic, 56, 32–44, 2003
- Coale, K. H. and Bruland, K. W.: Oceanic stratified euphotic zone as elucidated by ²³⁴Th:²³⁸U disequilibria, Limnol. Oceanogr., 32, 189–200, 1987.
- Cochran, J. K. and Masque, P.: Short-lived U/Th series radionuclides in the ocean: Tracers for scavenging rates, export fluxes and particle dynamics, Uranium-Series Geochemistry, 52, 461–492, 2003.
- Cochran, J. K., Buesseler, K. O., Bacon, M. P., Wang, H. W., Hirschberg, D. J., Ball, L., Andrews, J., Crossin, G., and Fleer, A.: Short-lived thorium isotopes (Th-234, Th-228) as indicators of POC export and particle cycling in the Ross Sea, Southern Ocean, Deep-Sea Res. Pt. II, 47, 3451–3490, 2000.
- Coppola, L., Roy-Barman, M., Mulsow, S., Povinec, P., and Jeandel, C.: Low particulate organic carbon export in the frontal zone of the Southern Ocean (Indian sector) revealed by ²³⁴Th, Deep-Sea Res. Pt. I, 52, 51–68, 2005.
- Eppley, R. W. and Peterson, B. J.: Particulate organic matter flux and planktonic new production in the deep ocean, Nature, 282, 677–680, 1979.
- Fischer, G., Karakas, G., Blaas, M., Ratmeyer, V., Nowald, N., Schlitzer, R., Helmke, P., Davenport, R., Donner, B., Neuer, S.,

- and Wefer, G.: Mineral ballast and particle settling rates in the coastal upwelling system off NW Africa and the South Atlantic, Int. J. Earth Sci., 98, 281–298, doi:10.1007/s00531-007-0234-7, 2009
- Fowler, S. W. and Knauer, G. A.: Role of large particles in the transport of elements and organic compounds through the oceanic water column, Prog. Oceanogr., 16, 147–194, 1986.
- Friedrich, J. and van der Loeff, M. M. R.: A two-tracer (Po-210-Th-234) approach to distinguish organic carbon and biogenic silica export flux in the Antarctic Circumpolar Current, Deep-Sea Res. Pt. I, 49, 101–120, 2002.
- Guo, L., Hung, C.-C., Santschi, P. H., and Walsh, I. D.: ²³⁴Th scavenging and its relationship to acid polysaccharide abundance in the Gulf of Mexico, Mar. Chem., 78, 103–119, 2002.
- Henson, S., Sanders, R., Madsen, E., Morris, P., Le Moigne, F., and Quartly, G.: A reduced estimate of the strength of the ocean's bioloical carbon pump, Geophys. Res. Lett., 38, L04606, doi:10.1029/2011GL046735, 2011.
- Henson, S. A., Sanders, R., Holeton, C., and Allen, J. T.: Timing of nutrient depletion, diatom dominance and a lower-boundary estimate of export production for Irminger Basin, North Atlantic, Mar. Ecol.-Prog. Ser., 313, 73–84, 2006.
- Honjo, S., Manganini, S. J., Krishfield, R. A., and Francois, R.: Particulate organic carbon fluxes to the ocean interior and factors controlling the biological pump: A synthesis of global sediment trap programs since 1983, Prog. Oceanogr., 76, 217–285, doi:10.1016/j.pocean.2007.11.003, 2008.
- Hung, C. C., Guo, L. D., Roberts, K. A., and Santschi, P. H.: Upper ocean carbon flux determined by size-fractionated 234Th data and sediment traps in the Gulf of Mexico, Geochem. J., 38, 601– 611, 2004.
- Jacquet, S. H. M., Lam, P. J., Trull, T., and Dehairs, F.: Carbon export production in the subantarctic zone and polar front zone South of Tasmania, Deep-Sea Res. Pt. II, 58, 2277–2292, 2011.
- Jenkins, W. J.: Oxygen Utilization Rates in North-Atlantic Sub-Tropical Gyre and Primary Production in Oligotrophic Systems, Nature, 300, 246–248, 1982.
- Kawakami, H., Honda, M. C., Wakita, M., and Watanabe, S.: Timeseries observation of POC fluxes estimated from ²³⁴Th in the northwestern North Pacific, Deep-Sea Res. Pt. I, 54, 1070–1090, 2007.
- Ku, T. L., Knauss, K. G., and Mathieu, G. G.: Uranium in open ocean: concentration and isotopic composition, Deep-Sea Res., 24, 1005–1017, 1977.
- Lalande, C., Lepore, K., Cooper, L. W., Grebmeier, J. M., and Moran, S. B.: Export fluxes of particulate organic carbon in the Chukchi Sea: A comparative study using ²³⁴Th/ ²³⁸U disequilibria and drifting sediment traps, Mar. Chem., 103, 185–196, 2007.
- Lalande, C., Moran, S. B., Wassmann, P., Grebmeier, J. M., and Cooper, L. W.: ²³⁴Th-derived particulate organic carbon fluxes in the northern Barents Sea with comparison to drifting sediment trap fluxes, J. Mar. Syst., 73, 103–113, 2008.
- Lampitt, R. S., Boorman, B., Brown, L., Lucas, M., Salter, I., Sanders, R., Saw, K., Seeyave, S., Thomalla, S. J., and Turnewitsch, R.: Particle export from the euphotic zone: Estimates using a novel drifting sediment trap, Th-234 and new production, Deep-Sea Res. Pt. I, 55, 1484–1502, doi:10.1016/j.dsr.2008.07.002, 2008.

- Laws, E. A., Falkowski, P. G., Smith, W. O., Ducklow, H., and McCarthy, J. J.: Temperature effects on export production in the open ocean, Global Biogeochem. Cv., 14, 1231–1246, 2000.
- Le Moigne, F. A. C., Sanders, R. J., Villa-Alfageme, M., Martin, A. P., Pabortsava, K., Planquette, H., Morris, P. J., and Thomalla, S. J.: On the proportion of ballast versus non-ballast associated carbon export in the surface ocean, Geophys. Res. Lett., 39, L15610, doi:10.1029/2012GL052980, 2012.
- Le Moigne, F. A. C., Villa-Alfageme, M., Sanders, R. J., Marsay, C. M., Henson, S., and Garcia-Tenorio, R.: Export of organic carbon and biominerals derived from ²³⁴Th and ²¹⁰Po at the Porcupine Abyssal Plain, Deep-Sea Res. Pt. I, 72, 88–101, doi:10.1016/j.dsr.2012.10.010, 2013.
- Longhurst, A. R.: Ecological Geography of the Sea (Second Edition), Elsevier Inc., ISBN: 978-0-12-455521-1, 2006.
- Maiti, K., Benitez-Nelson, C. R., and Buesseler, K.: Insights into particle formation and remineralization using the short-lived radionuclide, Thorium-234, Geophys. Res. Lett., 37, L15608, doi:10.1029/2010GL044063, 2010.
- Moran, S. B., Weinstein, S. E., Edmonds, H. N., Smith, J. N., Kelly, R. P., Pilson, M. E. Q., and Harrison, W. G.: Does ²³⁴Th/²³⁸U disequilibrium provide an acurate record of the export flux of particulate organic carbon from the upper ocean?, Limnol. Oceanogr., 48, 1018–1029, 2003.
- Morris, P. J., Sanders, R., Turnewitsch, R., and Thomalla, S.: Th-234-derived particulate organic carbon export from an islandinduced phytoplankton bloom in the Southern Ocean, Deep-Sea Res. Pt. II, 54, 2208–2232, doi:10.1016/j.dsr2.2007.06.002, 2007.
- Murray, J. W., Downs, J. N., Strom, S., Wei, C. L., and Jannasch, H. W.: Nutrient assimilation, export production and ²³⁴Th scavenging in the eastern equatorial Pacific, Deep-Sea Res., 36, 1471–1489, 1989.
- Murray, J. W., Leinen, M. W., Feely, R. A., Toggweiler, J. R., and Wanninkhof, R.: EqPac: A process study in the Central Equatorial Pacific, Oceanography, 5, 134–142, 1992.
- Murray, J. W., Young, J., Dunne, J. P., Chapin, T., and Paul, B.: Export flux of particulate organic carbon frm the Central Equatorial Pacific determined using a combined drifting trap-²³⁴Th approach, Deep-Sea Res. Pt. II, 43, 1095–1132, 1996.
- Planchon, F., Cavagna, A.-J., Cardinal, D., André, L., and Dehairs, F.: Late summer particulate organic carbon export and twilight zone remineralisation in the Atlantic sector of the Southern Ocean, Biogeosciences, 10, 803–820, doi:10.5194/bg-10-803-2013, 2013.
- Pondaven, P., Ragueneau, O., Treguer, P., Hauvespre, A., Dezileau, L., and Reyss, J. L.: Resolving the 'opal paradox' in the Southern Ocean, Nature, 405, 168–172, 2000.
- Resplandy, L., Martin, A. P., Le Moigne, F., Martin, P., Aquilina, A., Memery, L., Levy, M., and Sanders, R.: How does dynamical spatial variabilty impact ²³⁴Th-derived estimates of organic export?, Deep-Sea Res. Pt. I, 68, 24–45, 2012.
- Rodriguez y Baena, A. M., Boudjenoun, R., Fowler, S. W., Miquel, J. C., Masque, P., Sanchez-Cabeza, J. A., and Warnau, M.: ²³⁴Th-based carbon export during the ice-edge bloom: Sea-ice algae as a likely bias in data interpretation, Earth Planet. Sc. Lett., 269, 596–604, 2008.
- Rutgers van der Loeff, M., Friedrich, J., and Bathmann, U.: Carbon export during the spring bloom at the Antarctic Polar Front, de-

- termined with the natural tracer ²³⁴Th, Deep-Sea Res. Pt. II, 44, 457–478, 1997a.
- Rutgers Van Der Loeff, M. M., Bathmann, U. V., and Buesseler, K. O.: Export production measured with the natural tracer Th-234 and sediment traps, Berichte zur Polarforschung, 0, 113–115, 1997b
- Rutgers van der Loeff, M., Cai, P., Stimac, I., Bracher, A., Middag, R., Klunder, M., and van Heuven, S.: ²³⁴Th in surface waters: distribution of particle export flux across the Antarctic Circumpolar Current and in the Weddell Sea during the GEOTRACES expedition ZERO and DRAKE, Deep-Sea Res. Pt. II, 58, 2749–2766, 2011.
- Sanders, R., Brown, L., Henson, S., and Lucas, M.: New production in the Irminger Basin during 2002, J. Marine Syst., 55, 291–310, doi:10.1016/j.jmarsys.2004.09.002, 2005.
- Sanders, R., Morris, P. J., Poulton, A. J., Stinchcombe, M. C., Charalampopoulou, A., Lucas, M. I., and Thomalla, S. J.: Does a ballast effect occur in the surface ocean?, Geophys. Res. Lett., 37, L08602, doi:10.1029/2010gl042574, 2010.
- Santschi, P. H., Guo, L., Walsh, I. D., Quigley, M. S., and Baskaran, M.: Boundary exchange and scavenging of radionuclides in continental margin waters of the middle Atlantic Bight. Implications for carbon fluxes, Cont. Shelf Res., 19, 609–636, 1999.
- Santschi, P. H., Murray, J. W., Baskaran, M., Benitez-Nelson, C. R., Guo, L. D., Hung, C. C., Lamborg, C., Moran, S. B., Passow, U., and Roy-Barman, M.: Thorium speciation in seawater, Mar. Chem., 100, 250–268, 2006.
- Sarmiento, J. L. and Toggweiler, J. R.: A new model for the role of the oceans in determining atmospheric pCO₂, Nature, 308, 621– 624, 1984.
- Savoye, N., Benitez-Nelson, C., Burd, A. B., Cochran, J. K., Charette, M., Buesseler, K. O., Jackson, G. A., Roy-Barman, M., Schmidt, S., and Elskens, M.: Th-234 sorption and export models in the water column: A review, Mar. Chem., 100, 234–249, doi:10.1016/j.marchem.2005.10.014, 2006.
- Savoye, N., Trull, T. W., Jacquet, S. H. M., Navez, J., and Dehairs, F.: ²³⁴Th-based export fluxes during a natural iron fertilization experiemnt in the Southern Ocean (KEOPS), Deep-Sea Res. Pt. II, 55, 841–855, 2008.
- Schlitzer, R.: Export production in the equatorial and North Pacific derived from dissolved oxygen, nutrient and carbon data, J. Oceanogr., 60, 53–62, 2004.
- Shimmield, G. B. and Ritchie, G. R.: The impact of marginal ice zone processes on the distribution of ²¹⁰Pb, ²¹⁰Po and ²³⁴Th and implications for new production in the Bellingshausen Sea, Antarctica, Deep-Sea Res. Pt. II, 42, 1313–1335, 1995.
- Stewart, G., Cochran, J. K., Miquel, J. C., Masque, P., Szlosek, J., Baena, A., Fowler, S. W., Gasser, B., and Hirschberg, D. J.: Comparing POC export from Th-234/U-238 and Po-210/Pb-210 disequilibria with estimates from sediment traps in the northwest Mediterranean, Deep-Sea Res. Pt. I, 54, 1549–1570, doi:10.1016/j.dsr.2007.06.005, 2007.
- Szlosek, J., Cochran, J. K., Miquel, J. C., Masque, P., Armstrong, R. A., Fowler, S. W., Gasser, B., and Hirschberg, D. J.: Particulate organic carbon-Th relationships in particles separated by settling velocity in the northwest Mediterranean Sea, Deep-Sea Res. Pt. II, 56, 1519–1532, 2009.
- Thomalla, S. J., Poulton, A. J., Sanders, R., Turnewitsch, R., Holligan, P. M., and Lucas, M. I.: Variable export fluxes and

- efficiencies for calcite, opal, and organic carbon in the Atlantic Ocean: A ballast effect in action?, Global Biogeochem. Cy., 22, Gb1010, doi:10.1029/2007gb002982, 2008.
- Van der Loeff, M. R., Sarin, M. M., Baskaran, M., Benitez-Nelson, C., Buesseler, K. O., Charette, M., Dai, M., Gustafsson, O., Masque, P., Morris, P. J., Orlandini, K., Baena, A. R. Y., Savoye, N., Schmidt, S., Turnewitsch, R., Voge, I., and Waples, J. T.: A review of present techniques and methodological advances in analyzing Th-234 in aquatic systems, Mar. Chem., 100, 190–212, doi:10.1016/j.marchem.2005.10.012, 2006.
- Verdeny, E., Masque, P., Maiti, K., Garcia-Orellana, J., Brauch, J. M., Mahaffey, C., and Benitez-Nelson, C. R.: Particle export within cyclonic Hawaiian lee eddies derived from Pb-210-Po-210 disequilibrium, Deep-Sea Res. Pt. II, 55, 1461–1472, doi:10.1016/j.dsr2.2008.02.009, 2008.

- Waldron, H. N., Probyn, T. A., Lutjeharms, J. R. E., and Shillington, F. A.: Carbon export associated with the Benguela upwelling system, S. Afr. J. Marine Sci., 12, 369–374, 1992.
- Waples, J. T., Benitez-Nelson, C., Savoye, N., Van der Loeff, M. R., Baskaran, M., and Gustafsson, O.: An introduction to the application and future use of Th-234 in aquatic systems, Mar. Chem., 100, 166–189, doi:10.1016/j.marchem.2005.10.011, 2006.
- Zhou, K., Nodder, S. D., Dai, M., and Hall, J. A.: Insignificant enhancement of export flux in the highly productive subtropical front, east of New Zealand: a high resolution study of particle export fluxes based on ²³⁴Th: ²³⁸U disequilibria, Biogeosciences, 9, 973–992, doi:10.5194/bg-9-973-2012, 2012.