



Article (refereed) - postprint

Volta, Pietro; Jeppesen, Erik; Leoni, Barbara; Campi, Barbara; Sala, Paolo; Garibaldi, Letizia; Lauridsen, Torben L.; Winfield, Ian J.. 2013 Recent invasion by a non-native cyprinid (common bream Abramis brama) is followed by major changes in the ecological quality of a shallow lake in southern Europe. *Biological Invasions*, 15 (9). 2065-2079. <u>10.1007/s10530-013-0433-</u>

© Springer Science+Business Media Dordrecht 2013

This version available http://nora.nerc.ac.uk/15239/

NERC has developed NORA to enable users to access research outputs wholly or partially funded by NERC. Copyright and other rights for material on this site are retained by the rights owners. Users should read the terms and conditions of use of this material at http://nora.nerc.ac.uk/policies.html#access

This document is the author's final manuscript version of the journal article, incorporating any revisions agreed during the peer review process. Some differences between this and the publisher's version remain. You are advised to consult the publisher's version if you wish to cite from this article.

The final publication is available at link.springer.com

Contact CEH NORA team at <u>noraceh@ceh.ac.uk</u>

The NERC and CEH trademarks and logos ('the Trademarks') are registered trademarks of NERC in the UK and other countries, and may not be used without the prior written consent of the Trademark owner.

-	Recent invasion by a non-native cyprinid (common bream <i>Abramis brama</i>) is
	2 followed by major changes in the ecological quality of a shallow lake in
3	3 southern Europe
2	1
ţ	5 Pietro VOLTA ¹ , Erik JEPPESEN ^{2,3,4} , Barbara LEONI ⁵ , Barbara CAMPI ¹ , Paolo
(5 SALA ¹ , Letizia GARIBALDI ⁵ , Torben L. LAURIDSEN ^{2,3} , Ian J. WINFIELD ⁶
-	7
8	¹ CNR - ISE Institute of Ecosystem Study
Q	 L.go Tonolli 50 - 28922 Verbania Pallanza – Italy
10)
1:	² Dept. of Bioscience, Aarhus University, Vejlsøvej 25, 8600 Silkeborg, Denmark
12	³ Greenland Climate Research Centre (GCRC), Greenland Institute of Natural
13	Resources, Kivioq 2, P.O. Box 570 3900, Nuuk, Greenland
14	⁴ Sino-Danish Centre for Education and Research (SDC), Beijing, China
15	⁵ Università degli Studi di Milano Bicocca, Milano, Italy
10	⁶ Centre for Ecology & Hydrology, Lancaster Environment Centre, Library
17	Avenue, Bailrigg, Lancaster LA1 4AP, U.K.
18	*e-mail corresponding author: <u>p.volta@ise.cnr.it</u>
19	Phone: +39323518335
20	Fax: +39323556513
22	L
22	2 Running head: Common bream in Lake Montorfano
23	3

24 ABSTRACT

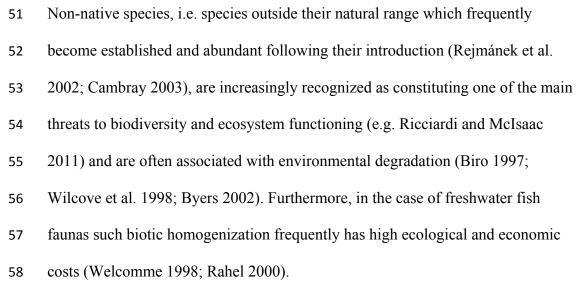
25

26 We present an example of how an invasion by a non-native cyprinid (common bream, Abramis brama (Pisces: Cyprinidae), hereafter bream) in a natural shallow 27 lake in southern Europe (Lake Montorfano, northern Italy) may have adversely 28 affected the state of the lake's ecosystem. In less than two decades, bream became 29 the most abundant species and characterized by a stunted population with 30 asymptotic length 33.5 cm, an estimated mean length at first maturity of 19.6 cm, 31 a total mortality rate of 0.64 y^{-1} and a diet overwhelmingly dominated by 32 microcrustaceans. Following bream establishment, nutrients and phytoplankton 33 34 biomass rose, the proportion of Cyanobacteria by numbers increased markedly and water transparency decreased. Total zooplankton abundance increased with a 35 marked increase in small cladocerans and copepods, whereas the abundance of 36 large herbivorous cladocerans did not change. The coverage of submerged 37 macrophytes declined, as did the abundance of native pelagic zooplanktivorous 38 fish. The composition of the fish community shifted towards a higher proportion 39 40 of zoobenthivorous species, such as bream and pumpkinseed (Lepomis gibbosus). Our results indicate that bream affected water quality through bottom-up 41 mechanisms, while top-down effects were comparatively weak. Selective removal 42 of bream and perhaps stocking of native piscivores might improve the ecological 43 status of the lake. 44

- 46 Key words: invasive alien species IAS, electrofishing, multi-mesh survey gill nets,
- *CPUE, cyprinids, ecosystem functioning*

49 1. INTRODUCTION

50



59

Successful non-native species are often characterized by high physiological 60 tolerance and functional characteristics different from those of the members of 61 62 invaded communities (Moyle and Marchetti 2006; Bollache 2008), enabling them to occupy vacant niches and to spread and increase rapidly. Moreover, successful 63 non-native species have been reported to affect the functional diversity of 64 communities with possible strong impacts on food webs and ecosystem 65 functioning (Hooper et al. 2005; Britton et al. 2010; Simberloff 2011). 66 Additionally, as invasions by non-native species in novel environments are often 67 characterized by boom-bust phenomena (Strayer and Malcom 2006; Salonen et al. 68 2007; Volta and Jepsen 2008; Liso et al. 2011) with strong recruitment leading to 69 high densities, the adverse effects on ecosystem processes may be further 70 exacerbated. 71

Southern European fresh waters, including those of Italy and other countries 73 74 adjacent to the Mediterranean Sea, are isolated from those of the rest of Europe. Mountain ranges have prevented the migration of aquatic and many other 75 76 organisms from northern and central Europe, thus favouring isolation and allopatric speciation (Bianco 1998; Hewitt 1999; Rayol et al. 2007). However, the 77 anthropogenic introduction of non-native species, a long-lasting and continuing 78 79 process, has recently led to homogenization of the fish fauna and coexistence of native and non-native species in several southern European basins (Clavero and 80 Garcia-Berthou 2006; Gherardi et al. 2007; Kottelat and Freyhof 2007). In 81 82 particular, the Italian peninsula has experienced the introduction of several nonnative fish species since the Roman and Middle Ages. During the 1800s, stocking 83 of water bodies with new fish species became a widespread practice with the 84 85 purpose of enhancing the production of commercially valuable fish species and, later, species of angling interest. This has resulted in a local shift from salmonids 86 and coregonids to centrarchids and, more recently, cyprinids (Bianco 1998; 87 Gherardi et al. 2007). 88

89

90 Common bream (*Abramis brama*) (hereafter bream) is native in most European 91 drainages, from parts of the U.K. in the west to the White Sea basin in the east, 92 but it is naturally absent from the Iberian peninsula, the Adriatic basin, Italy, 93 northern and western parts of the British Isles and north of 67°N. However, in 94 recent decades, this cyprinid has been introduced to Spain and Italy (Benejam et

al. 2005; Kottelat and Freyhof 2007). Although both adaptable and tolerant to 95 different kinds of water bodies (e.g. Jeppesen et al. 2006; Lapirova and Zabotkina 96 97 2010), this potentially large-bodied fish prefers meso-eutrophic shallow lakes with a dense vegetated area or reed belt around the shoreline (Lammens et al. 2004; 98 Mehner et al. 2005; Kottelat and Freyhof 2007). It is a zoobenthivorous species 99 (Lammens and Hoogenboezem 1991; Persson and Brönmark 2002) and is in some 100 cases known to have a significant negative effect on the water quality in shallow 101 102 lakes (Tatrai et al. 1990; Breukelaar 1994; Vanni 2002). The potential to exert adverse effects on lake food webs and ecosystem functioning operates through at 103 104 least two mechanisms: i) through a reduction the abundance of large zooplankton 105 followed by increased phytoplankton abundance (top-down mechanism) (Brooks and Dodson 1965; Shapiro et al. 1975; Carpenter et al. 1985; Benndorf et al. 106 2002) and, ii) through increased nutrient cycling due to an increased excretion rate 107 at the community scale and the disturbance of bottom sediments through 108 'bioturbation' (Meijer et al. 1990; Vanni 2002, Verant et al. 2007) favouring 109 phytoplankton growth (bottom-up mechanism). Furthermore, bream often has a 110 111 pronounced migratory behaviour (e.g. Schulz and Berg 1987; Borcherding et al. 2002; Skov et al. 2011) and may consequently move considerable distances to 112 other lakes within a river system. Finally, although often attaining large individual 113 sizes, this species may also develop stunted high density populations becoming 114 locally abundant, with potential negative consequences both within and beyond 115 the local fish community due to competition for food resources (Van de 116 Wolfshaar et al. 2006; Persson et al. 2007) or hybridization (Hayden et al. 2010). 117

In combination, these features make bream a potentially effective and highlyundesirable invader of southern European waters.

120

The introduction history of bream in Italy began as recently as the 1980s 121 122 (Delmastro 1983; Marconato et al. 1985). Its distribution is still scattered and in running waters it is currently limited to a few small stretches of slow-flowing 123 rivers and canals in the eastern part of the north-eastern lowlands, and to the main 124 rivers Arno (Tuscany region) and Tevere (Latium region) in central Italy (Mancini 125 126 et al. 2005). Its presence in lentic waters is known to be confined to only three 127 lakes belonging to different catchments but with similar limnological 128 characteristics: Lake Monticolo Grande (Trentino Alto-Adige Region, Adige river drainage), Lake Fimon (Veneto Region, Tagliamento river Drainage) and Lake 129 Montorfano (Lombardy Region, river Po catchment). These three lakes are 130 shallow (max depth < 9 m), small (area <1 km²), range from mesotrophic to 131 eutrophic (TP between 20 and 60 μ g L⁻¹) and have a dense vegetated area or reed 132 belt around the shoreline. 133

134

135 Most studies on the biology and ecology of bream have been undertaken in

temperate-cold regions of Europe (Slooff and De Zwart 1982; Kangur 1996;

137 Specziar et al. 1997; Persson and Hansson 1999; Lammens et al. 2004), while the

138 knowledge of bream populations in southern European and Mediterranean

139 countries is very scarce (Treer et al. 2003; Benejam et al. 2005). This is

140 particularly true for Italian lakes. Hence, an understanding of the life-history

features of non-native bream combined with knowledge of the environmental state
before and after introduction is essential to the assessment of its possible effects
on the ecosystem functioning of lacustrine environments. Such knowledge may
also help lake managers to decide on appropriate strategies to be implemented to
improve the health of fish communities and the water quality (Mehner et al. 2004,
Ribeiro et al. 2008).

147

In this study we describe the population biology and life-history traits of a bream population introduced to Lake Montorfano in northern Italy and we examine the effects of this invasion on the lake ecosystem using a dataset comprising abiotic and biotic information from before and after the introduction. Finally, we propose measures to control this invasive species and improve the ecological status of Lake Montorfano.

154

155 2. MATERIAL AND METHODS

156

157 *2.1 Study site*

158

Lake Montorfano (45°47′N, 9°08′E) is a small (0.51 km²) shallow (maximum

depth 6.8 m, mean depth 4.15 m) and wind-protected lake located in northern Italy

161 (Lombardy region, Como district) at an altitude of 397 m a.s.l. It is naturally

162 oligo-mesotrophic and fed by underground waters and its outlet is partly regulated

by a very small weir immediately adjacent to the lake. There are no significant

164 point sources of pollution as sewage was diverted in the 1980s and is now

165 collected and brought to a treatment plant discharging into its outlet.

The native fish assemblage was described by Monti (1864) as including eight species: bleak (*Alburnus arborella*), common carp (*Cyprinus carpio*), Padanian goby (*Padogobius martensi*), Italian roach "triotto" (*Rutilus aula*), pike (*Esox lucius*), perch (*Perca fluviatilis*), rudd (*Scardinius erythrophthalmus*) and tench (*Tinca tinca*). Largemouth bass (*Micropterus salmoides*) and pumpkinseed (*Lepomis gibbosus*) were stocked during the 1930s (de Bernardi et al. 1985).

172

173 2.2 Fish sampling

174

Fish sampling was carried out from 18 to 20 October 2010 using benthic multi-175 mesh survey gill nets (Appelberg et al. 1995) and electrofishing. Each net was 30 176 m long and 1.5 m high and composed of twelve panels with mesh sizes ranging 177 from 5.5 mm to 55 mm and each 2.5 m long). In addition, further panels with 178 mesh sizes of 70, 90, 110 and 135 mm (same length as the other panels) were 179 180 added to three of the nets in order to catch potentially larger fish. In total 16 gill nets were distributed randomly within three different depth strata (0 to 3 m, 3 to 6 181 m, 6 m to bottom) on two consecutive days of sampling. On the first day 182 additional larger mesh sizes were added to one net for each depth stratum. Nets 183 were set at dusk between 18:00 and 19:00 and retrieved the following morning 184 between 07:00 and 08:00. The fish collected were all individually measured (total 185 length, L_T), weighed (total body mass, W_T) and scales were taken for age 186

determination. The distribution of fish in the littoral area was further evaluated by 187 electrofishing from a boat. The electrofishing device was a built-in-frame 188 EL64GII (Scubla Acquaculture, 7000 W, 600 V, DC current) set up with a copper 189 cathode (width 2.5 cm, length 300 cm) and with a steel ring anode (thickness 0.8 190 cm, diameter 50 cm). The Point Abundance Sampling Electrofishing (PASE) 191 method (Copp and Garner 1995) was used, in which the anode is dipped for 20 192 seconds at each sampling point. A total of 99 points was sampled. The stunned 193 fish were measured (total length L_T); rarer species were also weighed (W_T), and 194 scales were taken for age determination. 195

196

The ages of the fish were determined by scale analysis on a subsample of ca. 150 197 specimens of each species randomly selected among the entire catch, with 1 June 198 being selected as the nominal birth date for the bream. Age was expressed in 199 months. Sexual maturity was determined by gonadal inspection on a subsample of 200 100 specimens. Additionally, digestive tracts of 50 bream, randomly selected and 201 ranging in length between 8 cm to 28 cm, were removed and stored separately in 202 203 5% formaldehyde for subsequent diet examination and analysis as described below. 204

205

206 2.3 Fish data analysis

207

Catch per unit effort (CPUE) for nets was assessed with respect to net area and calculated as biomass per unit effort (BPUE, $g m^{-2}$) and number per unit effort

210	(NPUE, individuals m ⁻²). CPUE for electrofishing was calculated as NPUE
211	(individuals dip ⁻¹).
212	
213	The body mass-length relationship was calculated using the equation:
214	
215	$W = a \times L^b$
216	
217	logarithmically transformed into the equation:
218	
219	$Log(W) = Log(a) + Log(L_T) \times b$
220	
221	where W is body mass (g) and L_T total length, a and b are the intercept and the
222	slope of the regression.
223	
224	Length-at-age data were used to estimate the parameters of the Von Bertalanffy
225	(1938) growth function (VBGF) according to the equation:
226	
227	$L_T = L_{\infty} (1 - e^{-k(t-t_0)})$
228	
229	where L_T is total length of the fish at time t , L_{∞} is the theoretical maximum length
230	an average fish could achieve, k is the growth constant which determines how fast
231	the fish approaches L_{∞} , and t_0 is the hypothetical age at $L_T = 0$.
232	

233	The Φ' Phi'-prime index (Pauly and Munro 1984) was used to compare the growth
234	performance of bream with those of other populations described in the literature
235	according to the equation:
236	
237	$\Phi' = Log(k) + 2Log(L_{\infty})$
238	
239	where k and L_{∞} are parameters of the VBGF.
240	
241	Mean length at maturity L_m for pooled sexes was estimated from L_∞ according to
242	the equation (Froese and Binholan 2000):
243	
244	$L_m = 10^{(0.898 Log(L_{\infty}) - 0.0781)}$
245	
246	where L_m is the theoretical average length at which the fish could have its first
247	reproduction and L_{∞} is the asymptotic length calculated by the VBGF.
248	
249	Additionally, a logistic regression was used to fit sigmoid curves to the proportion
250	of mature fish vs. length.
251	
252	Total instantaneous mortality (Z) was estimated from the linearized catch curve
253	(Sparre and Venema 1988) using fish captured with multi-mesh survey gill nets
254	using the following equation:
255	

$$256 \qquad Log\left(\frac{N}{\Delta t}\right) = a + bt$$

207	
258	where N is the number of fish of age t , a and b are estimated through linear
259	regression analysis; b, with sign changed, is an estimate of total instantaneous
260	mortality Z.
261	
262	The natural mortality rate M was estimated using the empirical equation of Pauly
263	(1980), which provides an estimate of M on the basis of L_{∞} and k of the VBGF
264	and the annual mean water temperature (see below for local data source)
265	according to the equation:
266	
267	$Log(M) = -0.0066 - 0.279 Log(L_{\infty}) + 0.6543 Log(k) + 0.4634 Log(T)$
268	
269	where L_{∞} is the ultimate length an average fish could achieve, k is the growth
270	constant of the VBGF, and T is the mean annual water temperature.
271	
272	2.4 Fish diet analyses
273	
274	Digestive tracts were opened and their contents dried for 15 minutes on blotting
275	paper. The food items were identified under a stereomicroscope as close as
276	possible to the genus or species level. Benthos and zooplankton were identified
277	according to Campaioli <i>et al.</i> (1994) and Margaritora (1983), respectively.
-	

Diet analysis was accomplished using Costello's method (Costello, 1990) which is based on a two dimensional representation of the diet, where every point represents, for each prey, the occurrence (the percentage ratio between the number

of stomachs where the prey is found and the total number of stomachs) and the abundance (the ratio between the number of organisms into the stomach and the total number of prey). With this method it is possible to assess the importance of the prey in the diet (dominant or rare) and the type of diet (specialized or generalized).

287

288

289 2.5 Sampling and analyses of chemical, physical and biological elements

290

The limnological characteristics of Lake Montorfano have been determined 291 monthly in a number of years during the last two decades (1991 to 1992, 1998 to 292 293 1999, and 2004 to 2007) as a part of a monitoring programme carried out by the University of Milan. Sampling was performed at a central location at the lake site 294 295 with maximum depth. Water samples for chemical analysis were taken monthly using Van Dorn bottles at the following depths: 0 m, 1 m, 2 m, 4 m, and 6 m. The 296 297 samples were transferred to the laboratory for immediate analysis. Secchi disk depth, temperature and dissolved oxygen were measured in situ. Temperature and 298 oxygen concentrations were determined with an automatic oxygen sensor coupled 299 with a thermistor probe (Microprocessor Oximeter WTW OXI 320). 300

The following parameters were measured in the laboratory: pH (pH meter Radiometer PHM 83), conductivity (conductimeter Radiometer CDM 83), total phosphorus (Valderrama 1981), nitrate nitrogen (Rodier 1984), silica (APHA 1985) and Chlorophyll *a* (Lorenzen 1967).

306

Phytoplankton were sampled monthly at six depths in the 0 to 6 m layer and pooled, from which a subsample was fixed in acetic Lugol's solution and later counted under an inverted microscope (see Leoni et al. 2007). The guidelines of Bourrelly (1968, 1970, 1972) and Huber-Pestalozzi (1983) were used to identify the algae, mostly to species level. At least 200 individuals of the most abundant species were counted, with a counting error of about 15% (Lund et al. 1958). The cell volume for each species was estimated according to Rott (1981).

314

Zooplankton were sampled using a net of 25 cm diameter and 200 µm mesh size.
Sampling was performed along a vertical gradient to a depth of 6 m; three samples
were taken at each point along the gradient after which the filtered material was
mixed and preserved in 4% formalin. The taxa present in the lake were identified
using Dussart (1969), Margaritora (1983), Amoroso (1984), and Reddy (1994)
and counted with an optical microscope.

321

322 *2.6 Statistics*

Differences in the series of limnological features of Lake Montorfano were tested 324 using one-way ANOVA. If data were not normally distributed, the non-parametric 325 Kruskal-Wallis test was used. If significant differences were detected within a 326 series, appropriate multiple comparison procedures (Holm-Sidak method 327 following ANOVA and Dunn's method following Kruskall-Wallis test, with 328 significance at p level = 0.05) were used to detect differences among groups. The 329 Mann Whitney test was used if only two groups were initially present. Variability 330 of the data was expressed as standard deviations. Statistical analyses were all 331 performed using Sigma Plot statistical package (version 11, Systat software). 332

333

334 3. RESULTS

335

336 *3.1 Fish*

337

Results of the fish sampling are presented in Table 1. In all 3,867 individuals belonging to nine fish species were caught. By numbers, bream comprised 62%, followed by pumpkinseed (19%), perch (12%) and rudd (5%). Captures of pike, largemouth bass, tench and Italian roach were very infrequent (2% overall).

342

BPUE of the gill nets ranged from 2.7 g m⁻² to 99.3 g m⁻² (mean = 55.9 \pm 27.1 g m⁻ and NPUE from 0.02 to 6.15 ind. m⁻² (mean = 3.1 \pm 1.9 g m⁻²). No fish were captured in the additional larger mesh sizes. NPUE of electrofishing ranged from 1 to 290 ind. dip⁻¹ (mean= 17.6 \pm 34.0 ind. dip⁻¹).

348 Bream dominated the gillnet catches by both biomass and numbers (Tab. 1) at all 349 depths (Fig. 1a,b) whilst the pumpkinseed was the most abundant species in the in 350 the electrofishing catches of the littoral zone (Tab. 1).

351

- 352 Bream population characteristics
- 353
- BPUE of bream in the gill nets ranged from 2.7 to 73.2 g m⁻² (mean=41.3 \pm 20.4 g

 m^{-2} and NPUE from 0.02 to 3.95 ind m^{-2} (mean=2.1 ±1.1 ind m^{-2}). Total length of

the bream caught with gill nets (Fig. 2a) ranged from 5.2 to 31.5 cm (mean 11.0

 ± 4.0 cm) and total body mass was on average 20.2 g (± 32.8 g). Average size

increased significantly with water depth (ANOVA F= 4.215, d.f.= 2, p=0.033),

and the largest fish was thus captured in the deepest lake stratum (Fig. 2b).

360

In the littoral zone, bream was very scarce with an average NPUE of 0.17 ± 1.41 ind dip⁻¹. Mean body length of the bream caught by electrofishing was 8.9 cm $(\pm 0.7 \text{ cm})$.

364

A total of six age classes was identified, i.e. 0 to 5 years. Calculated asymptotic length L_{∞} was 33.5 cm (±0.93 cm C.I._{95%}), and the growth curve parameter k was 0.037 (±0.003 C.I._{95%}). Length-at-age is shown in Fig. 2c.

369 The body mass-length relationship for both sexes pooled and log-log transformed370 was described by the following equation:

371

372
$$Log(W_T) = 2.984Log(L_T) - 1.984 (n = 1287, R^2 = 0.982, p < 0.001).$$

373

The calculated mean length at maturity L_m was 19.6 cm (C.I._{95%}. = 18.1 - 21.2

375 cm), higher than the L_m (14.30 ±0.92 cm, C.I. 95%) calculated using the logistic

regression fitted to our data (Fig. 1d). As different proportions of male and

females occurred in the two samples differences in length are also likely to occur,

but both samples strongly indicate early maturity. Estimates of natural mortality

379 M and total mortality Z were similar (0.61 y^{-1} and 0.64 y^{-1} , respectively),

380 suggesting a negligible fishing pressure.

381

382 *3.1 Bream diet*

383

The contents of digestive tracts consisted entirely of microcrustaceans and rotifers (Fig. 3). The diet of the bream was strongly specialized, chydorids being the most frequent and abundant food item occurring in all the digestive tracts and accounting for an average of *ca*. 62% in terms of numbers. *Bosmina* sp. was also important although not evenly found in the stomachs. Sediment was present in most of the digestive tracts but was not quantitatively measured.

390

391 *3.2 Chemical, physical and biotic limnological data*

393	From 1991 to 1999 Secchi depth values were relatively uniform (Dunn's method,
394	p>0.05) but they decreased significantly during the 2000s (Dunn's method,
395	p<0.05), ranging from 2.1 m to 6.1 m (median= 3.9 ± 1.1 m) up to 1999 and from
396	1.2 to 4.0 m (median= 2.1 ± 0.7 m) in the two periods, respectively (Fig. 4a). Total
397	phosphorus concentrations in the whole water column increased significantly in
398	the 2000s (Holm-Sidak p<0.05), ranging between 8 and 29 μ g L ⁻¹ (median= 12
399	$\pm 13 \ \mu g \ L^{-1}$) up to 1999 and 14 to 34 $\mu g \ L^{-1}$ (median= 22 $\pm 7 \ \mu g \ L^{-1}$) in the
400	following decade (Fig. 4b). The same trend was observed for total nitrogen (Fig.
401	4c) and ammonium (Fig. 4d). Total nitrogen never exceeded 800 μ g L ⁻¹ in the
402	1990s (median=563 \pm 104 µg L ⁻¹) being lower than in the 2000s (Dunn's method
403	p<0.05) when they remained higher than 800 μ g L ⁻¹ (median=1151 ±265 μ g L ⁻¹)
404	and reached values as high as 1600 μ g L ⁻¹ . The ratio between total phosphorus
405	and total nitrogen in the whole water column did not change (Kruskal-Wallis,
406	p=0.108 and p=0.163 respectively), but in the deeper layer (4 to 6 m) it increased
407	significantly (Dunn's methods p<0.05) from 33.9 in the 1990s to 45.5 in the
408	2000s. Ammonium (Fig. 4d) in the water column was always lower than 400 mg
409	L^{-1} (median= 53 ±128 mg L^{-1}) in the 1990s and increased significantly in the
410	2000s (Dunn's method, p<0.05), when values rose up to 1000 mg L^{-1} (median=
411	$297 \pm 330 \text{ mg L}^{-1}$). However, in the deeper layers (4 to 6 m), ammonium had
412	already increased in the late 1990s (Dunn's method p<0.05). Differences in
413	oxygen concentrations in the whole water column were not significant among the

414	three periods (Kruskal-Wallis, p=0.637), but from 2004 to 2007 anoxic conditions
415	at the bottom of the lake persisted for longer periods in summer (Fig. 4e).
416	
417	Biotic variables also underwent important changes during the study period. In
418	particular, phytoplankton density increased showing a shift towards more
419	Cyanobacteria (dominated by globular jelly species such as Gomphosphaeria
420	spp., Chroococcus spp., Aphanotece spp., Aphanocapsa spp, Microcystis spp. and
421	filamentous species such as Anabaena sp.) increasing particularly in the late
422	1990s (Dunn's method p<0.05) (Fig. 4f). Among the Cyanobacteria, Aphanotece
423	spp. was most abundant. Additionally, chrysophytese and dinophytes increased
424	significantly in the 2000s (Dunn's method, p<0.05), whilst diatoms, criptophytes
425	and chlorophytes, did not exhibit any significant change (Kruskal-Wallis, p>0.05).
426	Chlorophyll <i>a</i> concentrations did not change significantly between the two periods
427	(Kruskal-Wallis, p=0.107) (Fig. 4g).

Overall, zooplankton abundance increased markedly, being higher in the 2000s 429 than in the 1990s (Mann-Whitney, U=6.000, p=0.001, d.f.=1) (Fig. 4h). Among 430 cladocerans, the large-bodied *Daphnia* sp. did not show any significant change 431 (Mann Whitney U=27.0, p=0.267, d.f.=1), but the small-bodied herbivores 432 (Bosmina longirostris and Ceriodaphnia) (Fig. 4i) increased significantly (Mann-433 Whitney U=4.0, p<0.001, d.f.=1) as did the proportion of small cladocerans 434 (Mann Whitney Mann Whitney, U=16.0, p=0.007, d.f.=1). Cyclopoids dominated 435 among the copepods and increased notably between the 1990s and 2000s (Mann-436

Whitney U=12.0, p=0.005, d.f.=1). Calanoids appeared only at the end of 1990s
(Fig. 4j).

439

440 4. DISCUSSION

441

Although zooplanktivorous cyprinid fishes such as rudd, bleak and Italian roach 442 dominate the native fish assemblage of most Italian natural shallow lakes (Volta et 443 al. 2011), substantial changes have been recorded in recent decades. These have 444 included an increase in the number of alien zoobenthivorous species such as 445 446 bream, roach (Rutilus rutilus) and ruffe (Gymnocephalus cernuus) (e.g. Gherardi 447 et al. 2007; Volta and Jepsen 2008; Lorenzoni et al. 2009, Ciutti et al. 2011). Lake Montorfano is no exception to this pattern and its fish community now consists of 448 a mixture of native and non-native species. How bream was introduced to the lake 449 450 is unknown, although accidental introduction as live bait is a probable explanation as has been concluded for the recent arrivals of this and similar species in lakes of 451 isolated regions of Europe (e.g. Winfield et al. 2011). At the time of the 452 appearance of bream in Lake Montorfano in the late 1990s, fishing regulations 453 concerning the use of live bait and its translocation from different catchments 454 were inadequate and did not take into account the seriousness of threats posed by 455 non-native species. The major limnological characteristics of the lake, such as its 456 meso-eutrophic status, a mean depth of ca. 4 m and a dense reed belt, are very 457 favourable for bream existence (Mehner et al. 2005; Kottelat and Freyhof 2007). 458

459 Consequently, is not surprising that its introduction has resulted in the460 establishment of a viable population.

461

Individuals larger than 35 cm were not captured in our sampling campaign even 462 though the mesh sizes of the nets used could potentially catch such individuals 463 (Psuty and Borowski 1997). According to Živkov et al. (1999), the growth of 464 bream in Lake Montorfano can be classified as 'type b' (25.5 cm $< L_{\infty} < 59.0$ cm), 465 466 indicating a stunted population. Accordingly, the 'Phi' value is notably lower than for other bream populations (Tab. 2), indicating low growth performance of the 467 468 individuals in Lake Montorfano. Stunted bream populations have previously been 469 reported in the literature and, in shallow and small lakes, are often associated with very high fish densities (Cazemier 1982; Kottelat and Freyhof 2007). The bream 470 population of Lake Montorfano occurred at all depths, apparently tending to avoid 471 472 very shallow waters (< 1m) although caution must be taken when comparing catches by gill nets set overnight and daytime electrofishing. However, our results 473 are consistent with those of other studies, indicating that bream inhabits mainly 474 offshore habitats, independently of trophic status (Jeppesen et al. 2006). 475

476

The present diet analyses showed specialization of bream on chydorids, which are typically bottom dwelling microcrustaceans, and on small cladocerans, but less on large cladocerans. Also, sediments were found in the digestive tracts, indicating a tendency to feed close to the bottom. An increase in the proportion of small cladocerans among the zooplankton, however, indicates higher predation pressure

in the pelagic (Brooks and Dodson 1965; Gliwicz 2003), perhaps as other fish are
forced to stay more in the pelagic zone. However, large daphnids were still
abundant suggesting that any enhancement of top-down control by fish was
relatively weak, as also observed in the shallow eutrophic Lake Balaton (Tatrai et
al. 1990). Other studies (e.g. Jeppesen et al. 1997a; Jeppesen et al. 1997b),
however, indicate strong top-down control by zoobenthivorous fish in shallow
lakes, except for those rich in aquatic vegetation.

489

Whilst a top-down effect by bream on the food web of Lake Montorfano was 490 491 apparently relatively weak, a clear bottom-up effect was evident. Despite the fact 492 that the external nutrient loading levels are now low (Buzzi pers. com.), significant increase in nutrient concentrations (both P and N) has occurred in 493 recent years. In addition, enhanced ammonium concentrations were first recorded 494 in the deeper water strata, subsequently followed by an increase through the 495 whole water column. Zoobenthivorous fish constitute an important link between 496 the pelagic and the benthic parts of lake ecosystems, in part because their feeding 497 close to the bottom disturbs sediments and so releases nutrients into the water 498 column (Andersson et al. 1988; Breukelaar et al. 1994). Nutrient release via fish 499 excretion constitutes a further indirect pathway from the benthic to the pelagic 500 zones that can be exacerbated in cases of high fish densities (Vanni et al. 2002; 501 Verant et al. 2007). As nutrient concentrations increased in Lake Montorfano, 502 phytoplankton abundance also increased. In addition, the algae community shifted 503 to Cyanobacteria, dominated by Aphanotece spp. and Anabaena spp., which are 504

able to fix nitrogen under anoxic conditions. Increase in contribution of
cyanobacteria may further have reduced zooplankton grazing on phytoplankton
(Gliwicz 2005).

508

Macrophyte coverage in Lake Montorfano showed a major decrease following the 509 establishment of the bream population. Two surveys carried out in the 1980s 510 (Provincia di Como 1985) and late 1990s (Garibaldi, data unpublished) described 511 an aquatic vegetation characterized by six submerged species (Ceratophyllum 512 demersum, Myriophyllum spicatum, Najas marina, Potamogeton pusillus, P. 513 514 lucens, P. perfoliatus) and two floating-leaved species (Trapa natans, Nynphaea 515 alba). In contrast, the early 2000s were characterized by an almost complete loss of submerged macrophytes, the aquatic vegetation (from shoreline to the middle 516 of the lake) being composed of *Phragmites australis* and *Typha latifolia*, T. 517 natans, N. alba and rare stands of Ceratophyllum demersum (Bianchi et al. 2000; 518 Volta pers. obs.). This development is not surprising as vegetation is quickly lost 519 when a critical turbidity is exceeded (Scheffer et al. 1993). 520

521

The changes in the limnological features of Lake Montorfano were moreover accompanied by significant changes in the fish fauna's composition. The fish community had remained stable until the beginning of the 1990s, being dominated by open water zooplanktivorous fish such as rudd, bleak and Italian roach (de Bernardi 1985). A survey undertaken in the early 1990s (Negri 1995) reported the following abundance percentages (based on numbers) for catches in multimesh

gillnets: rudd (68%), perch (13%), largemouth bass (11%), tench (3%) and 528 pumpkinseed (3%), other species including small cyprinids (2%). In this early 529 530 1990s survey, however, the mesh sizes of the nets were too large to capture small fish (smallest mesh size 18 mm) and a negative bias towards small pelagic 531 532 cyprinids should therefore be taken into account. Our results indicate a substantial shift in the fish community from dominance of open water zooplanktivorous 533 species to dominance of zoobenthivorous such as bream and pumpkinseed. What 534 triggered the sharp declines in small native cyprinids in Lake Montorfano is 535 unknown, but the deterioration of the ecological status of the lake might have 536 537 played a major role. Grimaldi (1971) reports severe mortality events in bleak 538 populations of north Italian lakes resulting from eutrophication, and Giussani et al. (1976) suggested that high levels of ammonium predispose the gill apparatus 539 of small cyprinids to fungal and bacteria diseases. Hence, the high level of 540 ammonium occurring in recent years together with longer periods of low oxygen 541 concentrations may have adversely affected the populations of small cyprinids in 542 the lake. As Hayden et al. (2010) reported that bream has a high potential for 543 544 hybridization with roach (Rutilus rutilus) (F bream x M roach), it could be argued that small cyprinids declined due to hybridization with bream. 545

546

At present, there is an apparently negligible predation pressure on bream in Lake Montorfano. Non-native largemouth bass and pike are the only significant piscivorous predators in the lake because perch are on average very small (Table 1). In the present study, only adult specimens of largemouth bass were observed

551 and the catch of only a few small specimens indicates weak reproductive success and recruitment. Compared with the survey of Negri (1995) in the early 1990s, the 552 553 abundance of largemouth bass has declined markedly. This in agreement with studies showing that in shallow lakes or ponds high densities of zoobenthivorous 554 fish (Wolfe et al. 2009) or bluegills (Lepomis macrochirus) (Guy and Willis 1990; 555 Brenden and Murphy 2004) can adversely affect largemouth bass populations by 556 predation on eggs or by food competition at juvenile stages. Moreover, pike 557 558 density in Lake Montorfano is low compared to other small, shallow lakes (Snow 1978; Margenau et al. 1998; Margenau et al. 2008). As bream population control 559 560 through predation or fishing is weak, the number of bream in the lake is unlikely 561 to decrease significantly in the near future. Biomanipulation by the removal of large amounts of bream from offshore waters (e.g. Søndergaard et al. 2007) can be 562 used as a management tool to improve water quality and promote piscivorous 563 predator recovery (de Roos and Persson 2002; de Roos et al. 2003; Persson et al. 564 2007). Substantial stocking of young of the year pike from the local stock might 565 be considered in order to enhance predation on small bream (Berg et al. 1997) and 566 promote a return to the clear state with extensive macrophytes (Søndergaard et al. 567 1997), but in most cases the effects of such manipulations in northern Europe has 568 569 been poor (Skov et al. 2003, 2007).

570

571 In conclusion, Lake Montorfano has recently shifted towards a more turbid state 572 with higher nutrient concentrations despite the fact that the external nutrient 573 loading levels are now stable and low. This environmental deterioration followed

574 the introduction and successful establishment of non-native bream in the late 1990s. Furthermore, this cyprinid has recently become the dominant fish species 575 576 in the lake. The present study results suggest that bream may have contributed to the observed changes in the ecological status of the ecosystem via bottom-up 577 578 mechanisms, while top-down effects were less apparent. The size structure of the bream population, characterized by dominance of relatively small specimens, has 579 probably exacerbated the release of nutrients into the water column. Site-specific 580 581 adaptive management, as suggested by Mehner et al. (2004), including control of the fish community composition and abundance, supplemented perhaps by 582 stocking of piscivorous fish could be used to improve the ecological status of the 583 584 lake.

585

586 Acknowledgments

587

P. Volta (PV), Erik Jeppesen (EJ), Torben L. Lauridsen (TLL) and Ian J. Winfield 588 were funded by WISER (Water bodies in Europe: Integrative Systems to assess 589 590 Ecological status and Recovery) financed by the European Union under the 7th Framework Programme, Theme 6 (Environment including Climate Change, 591 contract No. 226273). PV and P. Sala were also funded by LIFE08 592 ENV/IT/000413 INHABIT project. EJ and TLL were additionally funded by EU-593 FP7 project REFRESH, CIRCE, CRES, CLEAR and The Danish Council for 594 Independent Research: Natural Sciences (272-08-0406). PV and B. Campi were 595 funded by a grant from 'Fondazione Comunitaria del VCO'. The authors would 596

597	like to thank Mr. Igorio Cerutti for help in the field and laboratory, and Anne
598	Mette Poulsen for editorial assistance. Many thanks also to Dr. Carlo Romanò
599	(Como Province, Fishery Office) for providing the sampling permissions at Lake
600	Montorfano and Dr. A. Negri who provided information on the past fish surveys
601	in Lake Montorfano.

603 **REFERENCES**

604

605	Amoroso	С	(1984)	Introduction	pratique	à	la	systematique	des	organismes	des

aux continentales françaises. 5. Crustaçes cladocères. Extrait du bolletin mensuel
de la Société Limnéne de Lyon, 53° anné, n° 5. Ass Fr Limnol.

608

Andersson G, Granéli W, Stenson J (1988) The influence of animals on
phosphorus cycling in lake ecosystems. Hydrobiologia 170:276-284.

611

APHA, AWWA, WPCF (1985) Standard Methods for the examination of water

and wastewater. Am. Publ. Health Ass., Washington, USA.

614

- Appelberg M, Berger HM, Hesthagen T, Kleiven E, Kurkilahti M, Raitaniemi J,
- Rask M (1995) Development and intercalibration of methods in Nordic freshwater
- fish monitoring. Wat Air Soil Poll 85:401-406.

618

- Benejam L, Carol J, Alcaraz C, Garcia-Berthou E, (2005) First record of the
 common bream (*Abramis brama*) introduced to the Iberian Peninsula. Limnetica
 24:273-274.
- 623
- Benndorf J, Böing, W, Koop J, Neubauer I (2002) Top-down control of
 phytoplankton: the role of time scale, lake depth and trophic state. Freshwater
 Biol 47:2282–2295.
- 627
- Berg S, Jeppesen E, Søndergaard M (1997) Pike (*Esox lucius* L.) stocking as a
 biomanipulation tool 1. Effects on the fish population in Lake Lyng, Denmark.
 Hydrobiologia 342/343:311-318.
- 631
- Bianchi M., Garibaldi L, Paolini I, Muntau H (2000) Il lago di Montorfano
 (Como). Condizioni attuali ed evoluzione trofica valutata sulla base della qualità
- dei sedimenti. Environment Institute European Commission, EUR 19560 IT.

Bianco PG (1998) Freshwater fish transfers in Italy: history, local changes in fish
fauna and a prediction on the future of native populations. In: Stocking and
introduction of fish. I.G. Cowx (ed.), Fishing News Books, Oxford.

- 639
- Biro P (1997) Temporal variation in Lake Balaton and its fish populations. Ecol
 Freshw Fish 6:196-216.

643	Bollache L, Dick JTA, Farnsworth KD, Montgomery WI (2008) Comparison of
644	the functional responses of invasive and native amphipods. Biol Lett 4:166-169.
645	
646	Borcherding J, Bauerfeld M, Hintzen D, Neumann D (2002) Lateral migrations of
647	fishes between floodplain lakes and their drainage channels at the Lower Rhine:
648	diel and seasonal aspects. J Fish Biol 61:1154–1170.
649	
650	Bourrelly P (1968) Les algues d'eau douce. II. Initiation à la Systematique. Les
651	algues jaunes et bruns. In: N. Boubee and Cie, Paris.
652	
653	Bourrelly P (1970) Les algues d'eau douce. III. Initiation à la Systematique. Les
654	algues bleues et rouges. In: N. Boubee and Cie, Paris.
655	
656	Bourrelly P (1972) Les algues d'eau douce. I. Initiation à la Systematique. Les
657	algues vertes. In: N. Boubee and Cie, Paris.
658	
659	Brenden TO, Murphy BR (2004) Experimental assessment of age-0 largemouth
660	bass and juvenile bluegill competition in a small impoundment in Virginia. N Am
661	J Fish Manag 24:1058-1070.
662	
663	Breukelaar AW, Lammens EHRR, Breteler IGPK, Tatrai I (1994) Effects of
664	benthivorous bream (Abramis brama) and carp (Cyprinus carpio) on sediment

resuspension and concentrations of nutrients and chlorophyll a. Freshwater Biol32:113-121.

667

668 Britton JR, Davies GD, Harrod C (2010) Trophic interactions and consequent

669 impacts of the invasive fish *Pseudorasbora parva* in a native aquatic food web: a

670 filed investigation in UK. Biol Inv 12:1533-1542.

671

Brooks JL, Dodson SI (1965) Predation, Body size and composition ofzooplankton. Science 150:28-35.

674

Byers JE (2002) Impact of non indigenous species on natives enhanced byanthropogenic alteration of selection regimes. Oikos 97:449-458.

677

Cambray JA (2003) Impact on indigenous species biodiversity caused by the
globalisation of alien recreational freshwater fisheries. Hydrobiologia 500:217230.

681

Campaioli S., Ghetti P.F., Minelli a. & Ruffo S. 1994. Manuale per il
riconoscimento dei macroinvertebrati delle acque dolci italiane. Provincia
autonoma di Trento, Trento, 357 pp.

685

686 Carpenter SR, Kitchell JF, Hodgson JR (1985) Cascading trophic interactions and

lake productivity. Bioscience 35:634-639.

689	Cazemier WG (1982) The growth of bream (Abramis brama L.) in relation to
690	habitat and population density. Hydrobiol Bull 16:269-277.
691	
692	Ciutti F, Beltrami LE, Confortini I, Cianfanelli S, Cappelletti E (2011) Non
693	indigenous invertebrates, fish and macrophytes in Lake Garda (Italy). J Limnol
694	70:315-320.
695	
696	Clavero M, Garcia-Berthou E (2006) Homogenization dynamics and introduction
697	routes of invasive freshwater fish in the Iberian peninsula. Ecol Appl 16:2313-
698	2324.
699	
700	Copp GH, Garner P (1995) Evaluating the microhabitat use of freshwater fish
701	larvae and juveniles with point abundance sampling by electrofishing. Folia Zool
702	44:145-158.
703	
704	Costello MJ (1990) Predator feeding strategy and prey importance: a new
705	graphical analysis. J Fish Biol 36:261-263.
706	
707	De Bernardi R, Giussani G, Guilizzoni P, Mosello R (1985) Indagine conoscitiva
708	per una caratterizzazione limnologica dei "piccoli Laghi Lombardi". Documenta
709	Ist Ita. Idrobiol 8. 203pp.
710	

711	Delmastro	GB	(1983).	Ι	Pesci	del	Bacino	del	Po,	Edizioni	Clesav-CittàSt	udi,
712	Milano.											

714	de Roos	AM,	Persson	L	(2002)	Size-dependent	life-history	traits	promote
715	catastropl	hic coll	lapses of	top	predator	rs. Proc Natl Aca	d Sci 99:1290	07-129	12.

716

de Roos AM, Persson L, Thieme HR (2003) Emergent Allee effects in top
predators feeding on structured prey populations. Proc R Soc 270:611-618.

719

Dussart BH (1969) Les Copepodes des eaux continentales. 2nd Edition N. Boubée& Cie, Paris.

722

Froese R, Binohlan C (2000) Empirical relationships to estimate asymptoticlength, length at first maturity and length at maximum yield per recruit in fishes,

with a simple method to evaluate length frequency data. J Fish Biol 56:758-773.

726

727 Gherardi F, Bertolino S, Bodon M, Cesellato S, Cianfanelli S, Ferraguti M, Lori

E, Mura G, Nocita A, Riccardi N, Rossetti G, Rota E, Scalera R, Zerunian S,

729 Tricarico E (2007) Animal xenodiversity in Italian inland waters: distribution,

modes of arrival, and pathways. Biol Inv 10:435-454.

732	Giussani G, Borroni I, Grimaldi E (1976) Role of un-ionized ammonia in
733	predisposing gill apparatus of Alburnus alburnus alborella to fungal and bacterial
734	diseases. Mem Ist ital Idrobiol 33:161-175.
735	

Gliwics ZM (2003) Between hazards of starvation and risk of predation the
ecology of offshore animals. Excellence in Ecology 12. International Ecology
Institute in Oldendorf/Luhe, 379pp.

739

Gliwicz ZM (2005) Food web interactions: why are they reluctant to bemanipulated ? Verh Internat Verein Limnol 29:73-88.

742

Grimaldi E (1971) Episodi di mortalità massiva a carico delle popolazioni di
alborella (*Alburnus alborella*) dei laghi del Nord-Italia, provocati da una infezione
branchiale sostenuta da miceti del genere Branchiomyces. Riv ital piscic ittiopat,
6:11-14.

747

Guy CS, Willis DW (1990) Structural relationships of largemouth bass and
bluegill populations in South Dakota ponds. N Am J Fish Manag 10:338-343.

750

Hayden B, Pulcini D, Kelly-Quinn M, O'Grady M, Caffrey G, McGrath A,

752 Mariani S (2010) Hybridisation between two cyprinid fishes in a novel habitat:

753 genetics, morphology and life-history traits. Bmc Evol Biol 10:169

754

Hewitt GM, 1999. Post-glacial recolonization of European biota. Biol J Linn Soc68: 87-112.

757

758	Hooper DU,	Chapin III FS.	, Ewel JJ.	Hector A	, Inchausti P	Lavorel S.	Lawton JH.

- Lodge D, Loreau M, Naeem S, Schmid B, Setälä H, Symstad AJ, Vandermeer J,
- 760 Wardle DA (2005) Effects of biodiversity on ecosystem functioning: a consensus
- of current knowledge. Ecol Monographs 75:3-35
- 762

Huber-Pestalozzi G (1983) Das Phytoplankton des Süsswassers. Systematic und
Biologie. Die Binnengewässer. E. Schweizerbart'sche Verlagsbuchhandlung,
Stuttgart.

766

770

Jeppesen E, Jensen JP, Søndergaard M, Lauridsen T, Pedersen LJ, Jensen L
(1997b) Top-down control in freshwater lakes: the role of nutrient state,
submerged macrophytes and water depth. Hydrobiologia 342/343:151-164.

774

Jeppesen E, Pekcan-Hekim Z, Lauridsen TL, Søndergaard M, Jensen JP (2006)
Habitat distribution of fish in late summer: changes along a nutrient gradient in
Danish lakes. Ecol Freshw Fish 15:180-190.

<sup>Jeppesen E, Lauridsen T, Mitchell SF, Burns C (1997a) Do planktivorous fish
structure the zooplankton communities in New Zealand lakes ? New Zealand J
Mar Freshwat Res 31:163-173.</sup>

- 778
- 779 Kangur P (1996) On the biology of bream, Abramis brama (L.) in Lake Peipsi in
- 780 1994. Hydrobiologia 338:173-177.
- 781
- 782 Kompowski A (1988) Growth rate of bream, Abramis brama (L. 1758), in Lake
- 783 Dabie and the Szczecin Lagoon. Acta Ichtyol Pisc 18:35-48.

- Kottelat M, Freyhof J (2007) handbook of Europena Freshwater Fishes. Kottelat
 Publications. Cornol, Switzerland. 646 pp.
- 787
- 788 Lammens EHHR, Hoogenboezem W (1991) Diets and feeding behavior.
- 789 Cyprinids fishes: Systematics, Biology and Exploitation (Eds Winfield IJ., Nelson790 JS), Chapman and Hall, London. pp 353-376.
- 791
- Lammens EHHR, Van Nes EH, Meijer ML, Van Den Berg MS (2004) Effects of

commercial fishery on the bream population and the expansion of *Chara aspera*

in Lake Veluwe. Ecol Mod 3-4:233-244.

795

Lapirova TB, Zabotkina EA (2010) Comparative analysis of the indices of
immunophysiological state in bream (*Abramis brama* (L.)) from parts of the
Rybinsk Reservoir with different extents of pollution. Inland Water Biol 3:181186.

801	Leoni B, Morabito G, Rogora M, Pollastro D, Mosello R, Arisci S, Forasacco E,
802	Garibaldi L (2007) Response of planktonic communities to calcium hydroxide
803	addition in an hardwater eutrophic lake: results from a mesocosm experiment.
804	Limnology 8:121-130.
805	
806	Liso S, Gjelland KØ, Reshetnikov YS, Amundsen PA (2011) A planktivorous
807	specialist turns rapacious: piscivory in invading vendace Coregonus albula. J.
808	Fish Biol 78:332-337.
809	
810	Lorenzen CJ (1967) Determination of chlorophyll and phaeopigments:
811	spectrophotometric equations. Limnol Oceanogr 12:343-346.
812	
813	Lorenzoni M, Pace R, Pedicillo G, Viali P, Carosi A (2009) Growth, catches and
814	reproductive biology of ruffe (Gymnocephalus cernuus) in Lake Piediluco
815	(Umbria, Italy). Folia Zool 58:420-435.
816	
817	Lund JWG, Kipling C, Le Cren ED (1958) The Inverted Microscope method of
818	estimating algal numbers and the statistical basis of estimations by counting.
819	Hydrobiologia 11:143-170.

821 Mancini L, Formichetti P, Beltrami ME, Pace G, Marcheggiani S, Della Bella V,

- 822 Ciamidaro S, Puccinelli C, D'Angelo AM, Pierdominici E, Bernabei S, Andreani
- P, Tancioni L (2005) Studio delle comunità del basso corso del fiume Tevere e dei

suoi principali affluenti sulla base delle indicazioni della WFD 2000/60/CE. Proc
Ital Soc Ecol 16:1-6.

826

Marconato A, Maio G, Marconato E (1985) Osservazioni su *Abramis brama* nel
Lago di Fimon (Vicenza). Natura 76:63-71.

829

Margaritora F (1983) Cladoceri (Crustacea: Cladocera). Guide per il
riconoscimento delle specie animali delle acque interne italiane. CNR AQ/1/197.

Margenau TL, Rasmussen PW, Kampa JM (1998) Factors affecting growth of
northern pike in small northern Wisconsin lakes. N Am J Fish Manag 18:625–
639.

836

837 Margenau TL, AveLallemant SP, Giehtbrock D, Schram ST (2008) Ecology and

management of northern pike in Wisconsin. Hydrobiologia 601:111-123.

839

Mehner T, Arlinghaus R, Dörner H, Jacobsen L, Kasprzak P, Koschel R, Schulze
T, Wolter C, Wysujack K (2004) How to link biomanipulation and sustainable
fisheries management: a step-by-step guideline for lakes of the European
temperate zone. Fish Manag Ecol 11:261-275.

845	Mehner T, Diekmann M, Brämick U, Lemcke R (2005) Composition of fish
846	communities in German lakes as related to lake morphology, trophic state, shore
847	structure and human use intensity. Freshwater Biol 50:70-85.
848	
849	Meijer ML, De Hann MW, Breukelaar AW, Buiteveld H (1990) Is reduction of
850	the benthivorous fish an important cause of light transparency following
851	biomanipulation in shallow lakes ? Hydrobiologia 200/201:303-315.
852	
853	Monti M. (1864) Notizie dei pesci delle province di Como e Sondrio e del Canton
854	Ticino. Carlo Franchi (Ed). Como.
855	
856	Moyle PB, Marchetti MP (2006) Predicting invasion success: freshwater fishes in
857	California as a model. Bioscience 56:515-524.
858	
859	Negri A (1995) Risultati dell'indagine sul popolamento ittico. Technical report of
860	the Consorzio della Riserva Naturale del lago di Montorfano. 50pp.
861	
862	Pauly D (1980) On the interrelationships between natural mortality growth
863	parameters and mean environmental temperature in 175 fish stocks. J Cons Int
864	Explor Mer 39:175-179.
865	
866	Pauly D, Munro JL (1984) Once more on the comparison of growth in fish and

867 invertebrates. Fishbyte 2:21-22.

000

869	Persson A, Hansson LA (1999) Diet shift in fish following competitive release.
870	Can J Fish Aquat Sci 56:70-78.
871	
872	Persson A, Brönmark C (2002) Foraging capacities and effects of competitive
873	release on ontogenetic diet shift in bream (Abramis brama). Oikos 97:271-281.
874	
875	Persson L, Amundsen PA, de Roos AM, Klementsen A, Knudsen R, Primicerio R
876	(2007) Culling prey promotes predator recovery-alternative states in a whole lake
877	experiment. Science 316:1743-1746.
878	
879	Provincia di Como (1985) Studio interdisciplinare in cinque "biotopi".
880	Assessorato all'Ecologia della Provincia di Como (Ed). Como. Italy.
881	
882	Psuty I, Borowski W (1997) The selectivity of gill nets to bream (Abramis brama
883	L.) fished in the Polish part of the Vistula Lagoon. Fish Res 32:249-261.
884	
885	Rahel FJ (2000) Homogenization of fish faunas across the United States.
886	Bioscience 50:53-65.
887	
888	Rayol Y, Hugueny B, Pont D, Bianco PG, Beier U, Caiola N, Casals F, Cowx, I,
889	Economou A, Ferreira T, Haidvogl G, Noble R, de Sostoa A, Vigneron T,

- 890 Virbickas T (2007) Patterns in species richness and endemism of European
- freshwater fish. Global Ecol Biogeogr 16: 65-75.
- 892
- 893 Reddy YR (1994) Copepoda: Calanoida : Diaptomidae. Guide to the identification
- of the Microinvertebrates of the Continental of the World, 5: 220 pp.

- 896 Rejmánek M, Richardson DM, Barbour MG, Crawley MJ, Hrusa GF, Moyle PB,
- 897 Randall JM, Simberloff D, Williamson M (2002) Biological invasions: politics
- and the discontinuity of ecological terminology. Bull Ecol Soc Am 83:131–133

899

- Ribeiro F, Elvira B, Collares-Pereira MJ, Moyle PB (2008) Life-history traits of
 non-native fishes in Iberian watersheds across several invasion stages: a first
 approach. Biol Inv 10:89-102.
- 903
- 904 Ricciardi A, Mc Isaac HJ (2011) Impacts of biological invasions on freshwater
- 905 ecosystems. In: Fifty Years of Invasion Ecology: The legacy of Charles Elton.

906 Richardson DM (Ed). Blackwell Publishing Ltd. pp211-223.

- 908 Rodier J (1984) L'analyse de l'eau. Dunod, Paris.
- 909
- 910 Rott E (1981) Some results from phytoplankton counting intercalibrations.
 911 Schweiz Z Hydrol 43:34-62.
- 912

913	Salonen E,	Amundsen PA,	Bøhn T ((2007)) Invasion,	boom and	bust b	y vendace
-----	------------	--------------	----------	--------	-------------	----------	--------	-----------

- 914 (*Coregonus albula*) in the subarctic Lake Inari, Finland and the Pasvik
- 915 watercourse, Norway. Advances Limnol 60: 331-342.
- 916
- 917 Scheffer M, Hosper SH, Meijer ML, Moss B, Jeppesen E (1993). Alternative
 918 equilibria in shallow lakes. Trends Ecol Evol 8:275-279.
- 919
- 920 Shapiro J, Lamarra V, Lynch M (1975) Biomanipulation: an ecosystem approach
- 921 to lake restoration. In: Water Quality Management Through Biological Control
- 922 (Eds Brezonik PL and Fox JL), pp. 85–96. University of Florida, Gainesville.
- 923 Report no. ENV-07-75-1.
- 924
- 925 Schulz U, Berg R (1987) The migration of ultrasonic-tagged bream, *Abramis*926 *brama* (L), in Lake Constance (Bodensee-Untersee). J Fish Biol 31:409-414.
- 927

928 Sigma plot, version 11. Systat Software inc., San Josè, California (USA).

- 930 Simberloff D (2011) How common are invasion-induced ecosystem impacts? Biol931 Inv 13:1255-1268.
- 932
- Slooff W, de Zwart D (1982) The growth, fecundity and mortality of bream
 (*Abramis brama*) from polluted and less polluted surface waters in the
 Netherlands. Sci Tot Environ 27:149-162.

- 936
- Skov C, Lousdal O, Johansen PH, Berg S (2003) Piscivory of 0+ pike (Esox 937 lucius L.) in a small eutrophic lake and its implication for biomanipulation. 938 Hydrobiologia 506-509:481-487. 939 940 Skov C, Nilsson PA (2007) Evaluating stocking of YOY pike Esox lucius as a 941 tool in the restoration of shallow lakes. Freshwater Biol 52:1834-1845 942 943 Skov C, Baktoft H, Brodersen J, Brönmark C, Chapman BB, Hansson LA, 944 945 Nilsson LA (2011) Sizing up your enemy: individual predation vulnerability predicts migratory probability. Proc R Soc B 278:1414-1418. 946 947
- Søndergaard M, Jeppesen E, Berg S (1997) Pike (*Esox lucius* L.) stocking as a
 biomanipulation on lower trophic levels in Lake Lyng, Denmark. Hydrobiologia
 342/343:319-325

952 Søndergaard M, Jeppesen E, Lauridsen T, Skov C, Van Nes EH, Roijackers R,

253 Lammens E, Portielje R (2007) Lake restorations; successes, failures and long-

- term effects. J Appl Ecol 44:1095-1105.
- 955

956 Sparre P, Venema SC (1988) Introduction to tropical fish stock assessment. Food

- 957 and Agriculture Organization of the United Nations. FAO fisheries technical
- paper; Part 1 Manual. Rev. 2. 306/1, Rome, Italy.

960	Specziar A, Tölg L, Biro P (1997) Feeding strategy and growth of cyprinids in the
961	littoral zone of Lake Balaton. J Fish Biol 51:1109-1124.
962	
963	Snow HE (1978) Responses of northern pike to exploitation in Murphy Flowage,
964	Wisconsin. Am Fish Soc Spec Publ 11:320-327.
965	
966	Strayer D.L., Malcom HM (2006) Long-term demography of a zebra-mussel
967	(Dreissena Polymorpha) population. Freshwater Biol 51:117-130.
968	
969	Tatrai I, Toth G, Ponyi JE, Zlinskzky J, Istvanovics V (1990) Bottom-up effects
970	of bream (Abramis brama L.) in Lake Balaton. Hydrobiologia 200/201:167-175.
971	
972	Treer T, Opačak A, Aničić I, Safner R, Piria M, Odak T (2003) Growth of bream,
973	Abramis brama, in the Croatian section of the Danube. Czech J Anim Sci 48:251-
974	256.
975	
976	Valderrama JC (1981) The simultaneous analysis of total nitrogen and total
977	phosphorus in natural waters. Mar Chem 10:109-122.
978	

979 Vanni MJ (2002) Nutrient cycling by animals in freshwater ecosystems. Ann Rev
980 Ecol Syst 33:341-370.

982	Van de Wolfshaar K, de Roos AM, Persson L (2006) Size-dependent interactions
983	inhibit coexistence in intraguild predation systems with life-history omnivory. Am
984	Nat 168:62-75.

986	Verant ML, Konsti ML, Zimmer KD, Deans CA (2007) Factors influencing
987	nitrogen and phosphorus excretion rates of fish in a shallow lake. Freshw Biol 52:
988	1968-1981

989

990 Volta P, Oggioni A, Bettinetti R, Jeppesen E (2011) Assessing lake typologies

and indicator fish species for Italian natural lakes using past fish richness and

assemblages. Hydrobiologia 671:227-240.

993

Volta P, Jepsen N (2008) The recent invasion of roach *Rutilus rutilus* (Pisces:
Cyprinidae) in a large South-Alpine Lake. J limnol 67:163-170.

996

997 Von Bertalanffy L (1938) A quantitative theory of organic growth. Human Biol998 10:181-213.

999

1000 Welcomme RL (1998) International introductions of inland aquatic species. FAO,1001 Rome.

1002

- 1003 Wilcove DS, Rothstein D, Dubow J, Phillips A, Losos E (1998) Quantifying
- threats to imperiled species in the United States . BioScience 48:607-615.

- 1005
- 1006 Winfield IJ, Fletcher JM, James JB (2011) Invasive fish species in the largest
- 1007 lakes of Scotland, Northern Ireland, Wales and England: the collective UK1008 experience. Hydrobiologia 660:93-103.
- 1009
- 1010 Wolfe MD, Santucci VJ, Einfalt LM, Wahl DH (2009) Effects of common carp on
- 1011 reproduction, growth, and survival of largemouth bass and bluegills. Transact Am
- 1012 Fish Soc 138:975-983.
- 1013
- 1014 Živkov MT, Trichkova TA, Raikova-Petrova GN (1999) Biological reasons for
- 1015 the unsuitability of growth parameters and indices for comparing fish growth.
- 1016 Environ Biol Fish 54:67-76

1017 Table 1

- 1018 Species composition, total number of specimens, NPUE and BPUE, mean total length and age range determined for the fish captured
- 1019 by multi-mesh survey gill nets and by electrofishing in Lake Montorfano. Data from the 2-day sampling event are pooled.

				NPUE	BPUE	Mean length	NPUE	Mean length	Age range
c :	Common	N° ind.	N° ind.	(±SD)	(±SD)	gillnets	electrofishing	electrofishing	(years)
Species name	name	gillnets	electrofishing	(ind m^{-2})	(g m ⁻²)	(±SD)	(ind dip ⁻¹)	(±SD)	
						(cm)		(cm)	
Abramis brama	Common bream	1481	17	87.1 ±53.2	1747.9 ±996.0	11.0 ±4.0	0.2 ±1.5	8.9 ±0.7	0-5
Carassius carassius	Crucian carp	0	3	-	-	-	0.04 ±0.02	33.4 ±2.2	2
Esox lucius	Pike	2	29	0.1 ±0.3	139.1 ±486.4	52.2 ±18.1	0.3 ± 0.6	37.6 ± 16.0	1-7
Lepomis gibbosus	Pumpkinseed	458	1270	26.9 ± 22.6	61.9 ±43.2	5.0 ±0.7	14.9 ±29.1	4.5 ±1.0	0-5
Micropterus salmoides	Largemouth bass	6	11	0.4 ±0.7	83.2 ±172.5	25.2 ±4.7	0.1 ±0.4	26.2 ±4.5	2-4
Perca fluviatilis	Perch	284	0	16.7 ±15.1	275.5 ±249.6	10.8 ±2.5	-	-	0-5, 8
Rutilus aula	Italian roach "Triotto"	2	0	0.1 ±0.2	0.5 ±2.2	11.5 ±1.5	-	-	2

Scardinius	Rudd	126	166	7.4 ± 10.9	206.7 ±313.2	12.0 ±3.6	1.9 ±6.5	9.4 ±2.2	2, 5-6
erythrophthalmus	Rudu	120	100			12.0 ± 5.0). 4 ±2.2	2, 5-0
Tinca tinca	Tench	3	7	0.2 ±0.4	0.5 ±1.2	6.0 ±0.9	0.1 ±0.3	12.2 ±7.1	0, 2-3

Table 2

Comparison of life history parameters between the bream population in Lake Montorfano and other European waters. *If missing, L_m has been calculated from L_∞ using the empirical equation from Froese and Binholan (2000). ** **Z** has been calculated as the average between **Z** for males and females specimens, nd= no data available. [§]maximum length registered. For the Danish lakes the value is a median) of the maximum lengths of the bream captured in the different lakes.

Location	t (years) oldest age- class determined	L_{∞} (cm)	Curvature parameter (k)	Overall growth performance (Φ')	Mean length at first maturity L_m (cm)	Natural mortality M (y ⁻¹)	Total mortality Z (y ⁻¹)	Source
Szczecin								Kompowski
lagoon	16	54.14	0.136	2.60	30.1*	0.25	nd	(1988)
(Poland)								
Lake Dąbie	16	44.62	0.175	2.54	25.3*	0.15*	nd	Kompowski
(Poland)				2.34			na	(1988)
Lake								Slooff and
Braassem	>12	43.6	0.18	2.53	24.8*	nd	0.42**	De Zwart
(Netherlands)								(1982)
Lake Ijssel								Slooff and
(Netherlands)	>12	64.6	0.09	2.57	35.3*	nd	0.58**	De Zwart
()								(1982)
Rive Rhine								Slooff and
(Netherlands)	>12	44.0	0.18	2.54	25.0*	nd	1.15**	De Zwart
(r (etherrands)								(1982)
Lake Balaton	10	50.1	0.083	2.32	28.1*	nd	nd	Specziar et
(Hungary)	10	50.1	0.005	2.32	20.1	na	na	al. (1997)
River								Treer <i>et al</i> .
Danube	16	57.7	0.087	2.46	31.9*	nd	nd	(2003)
(Croatia)								(2003)
Ovcharitsa								Živkov <i>et al.</i>
reservoir	10	62.3	0.098	2.58	34.1*	nd	nd	(1999)
(Bulgaria)								(1999)

Lake				
	6	33.5	0.037	1.62
Montorfano				

19.5 0.61 0.64 (this s	study)
------------------------	--------

FIGURE CAPTIONS

Fig. 1

NPUE (a) and BPUE (b) of the nets for the different fish species in the three sampling strata in Lake Montorfano. Data from the 2-day sampling event were pooled. Error bars are standard deviation.

Fig. 2

Characteristics of the Lake Montorfano bream population: (a) length frequency distribution (% by numbers) of the bream caught during the whole sampling period, (b) box plot (median, 5, 25, 75 and 95 percentiles) showing the length of the bream in the three lake depth strata, (c) the length (cm) of bream at different ages (months), and (d) the proportion of mature fish at different lengths (95% confidence bands are indicated).

Fig. 3

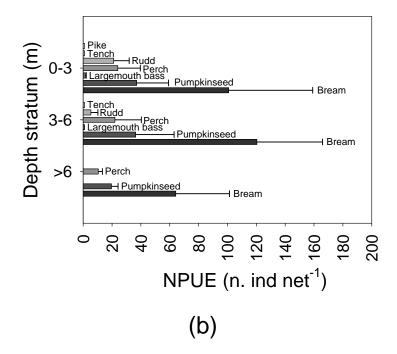
Diet of the Lake Montorfano bream population. Data are presented according to method of Costello (1990).

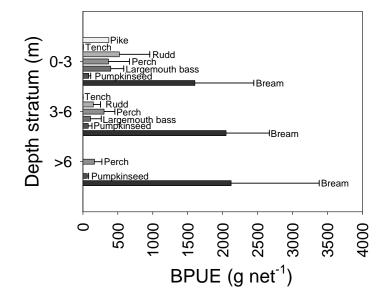
Fig. 4

Temporal variations in chemical, physical and biological limnological data of Lake Montorfano: (a) transparency (Secchi depth), (b) total phosphorus, (c) total nitrogen, (d) ammonium, (e) dissolved oxygen at 6m depth and (f) chlorophyll a, (g) phytoplankton (Cyanobacteria and all the others taxa); (h) zooplankton (cladocerans and copepods), (i) copepods (calanoids and cyclopoids) and (j) herbivorous cladocerans.

FIGURE 1









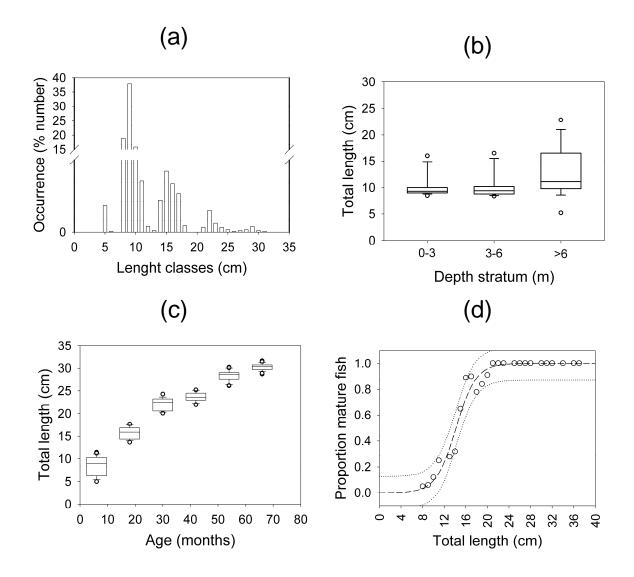


FIGURE 3

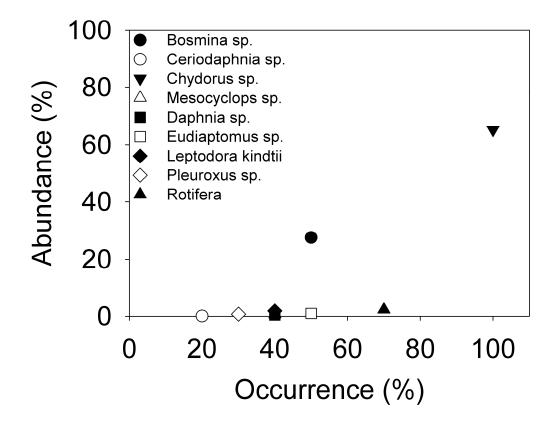


FIGURE 4

